BALTIMORE RAVENS GAME RELEASE

UNDER ARMOUR PERFORMANCE CENTER | 1 WINNING DRIVE | OWINGS MILLS, MD PH: 410-701-4000 | BALTIMORERAVENS.COM | TWITTER: @RAVENS

WORLD CHAMPIONS: SUPER BOWL XXXV (2000) & SUPER BOWL XLVII (2012)



BALTIMORE RAVENS AT CAROLINA PANTHERS Preseason Game 2 - Aug. 21, 2021



7 p.m. et - Bank of America Stadium (74.867)

OUICK HITS

- X The Baltimore Ravens travel to battle the Carolina Panthers in Week 2 of preseason play. Prior to the Aug. 21 game (7 p.m. kickoff) at Bank of America Stadium, Baltimore will practice against Carolina for two days at Wofford College in Spartanburg, SC.
- X With a 17-14 home victory over New Orleans last week (Aug.14), the Ravens won their 18th-consecutive preseason game (streak dates back to 2016). **QB Tyler Huntley** led a second-half comeback by scoring the go-ahead TD (7-yard run) and finished 12-of-16 passing (79 yards), adding 43 rushing yards on 7 carries. Baltimore's defense was stout, forcing 6 turnovers (3 INTs & 3 FRs), including 2 picks by second-year S Geno Stone.
- X In 2020, the Ravens earned their third-straight playoff berth and ninth overall under head coach John Harbaugh - with an 11-5 record. Baltimore advanced to the Divisional Round of the playoffs for the eighth time during Coach Harbaugh's 13 years at the helm.
- X In 2020, Baltimore won six-straight games including a 20-13 Wild Card battle at No. 4 Tennessee - before falling, 17-3, in the Divisional Round at No. 2 Buffalo to close out the season.
- X The Ravens scored the NFL's seventh-most points (29.3) in 2020 and allowed the NFL's second-fewest points (18.9). Baltimore produced a league-high 25 FFs, while the offense finished with the NFL's No. 1 rushing attack (191.9 vpg) for the second-straight season.
- X Under Coach Harbaugh, Baltimore is one of four teams (NE, GB & Sea.) to earn a playoff berth in nine of the past 13 seasons. The Ravens are also one of four teams (KC, Sea. & NO) to make the playoffs in each of the past three seasons (2018-2020).

🛹 🖉 🖛 UPCOMING SCHEDULE 💻 🖉 🖉 👘

Tues.	Aug. 17:	Practice / Media Viewing Coordinators Podium & On-Field Interviews
Wed.	Aug. 18:	Practice / Media Viewing at Wofford College Podium & On-Field Interviews
Thur.	Aug. 19:	Practice / Media Viewing at Wofford College Podium & On-Field Interviews

🛹 🖉 🖛 CALLING THE ACTION 💻 🖉 🖉 🕬

Television: WBAL (Baltimore), WJLA (Washington, D.C.), WGAL (York/Lancaster/ Harrisburg, Pa.). WWCW (Roanoke, Va.). WUPV (Richmond, Va.). WTVZ (Norfolk. Va.). WMDT (Delmarva area) & WWCP (State College/Johnstown/Altoona, Pa.)

Local Radio: WBAL (1090 AM) & 98Rock (97.9 FM)

- Gerry Sandusky (play-by-play) - Mike Nolan (analyst) - Evan Washburn (sideline)
- Rod Woodson (analyst)

TV broadcast simulcast with radio during preseason games.

COACH HARBS SAYS

COACH HARBAUGH ON THE RAVENS 18-GAME PRESEASON WIN STREAK:

"It means a lot – whether it's a winning streak or just the idea of how you approach the games. We play our starters less than most teams, usually. We just run our installs, so it's not like we're game-planning for anybody. So, it's a credit to the players, in terms of preparation, and the coaches, in terms of how we run a good training camp and offseason program. Guys are ready to play good, fundamental football. That's what wins, whether it's preseason or the regular season."

KEY INJURY NEWS

First-round draft pick WR Rashod Bateman (groin) will be out several weeks, as will backup QB Trace McSorley (back). Starting WR Marquise Brown (hamstring, July 29) and rookie G Ben Cleveland (concussion, Aug. 11) have been sidelined recently. C Bradley Bozeman sustained an ankle sprain in the preseason game vs. New Orleans and didn't practice Monday. TE Nick Boyle (knee) is currently on PUP recovering from a 2020 season-ending injury.

NOTE THE QUOTE

T ALEJANDRO VILLANUEVA ON BALTIMORE'S TRAINING CAMP:

"This training camp is tough. It's a challenging, yet very rewarding, training camp, because it truly brings you back to your roots of the hardest situation that you've ever been in, and you have to overcome it, and you have to focus on fundamentals and techniques. You really get yourself in shape for the battle."



Chad Steele - SVP of Communications

Patrick Gleason - VP of Public Relations
Marisol Renner - Director of Publications
Tom Valente - Director of Public Relations Vernon Dennis - Public Relations Coordinator 🗧 Brooke Balzano - Public Relations Intern 💻 Dan Horowitz - Public Relations Intern

RAVENS INFORMATION

Des	A STATISTICS	2021 SCHEDULE	
Date		Opponent	Time/Result
Sat.	Aug. 14	New Orleans Saints	W, 17-14
Sat.	Aug. 21	at Carolina Panthers	7 p.m.
Sat.	Aug. 28	at Washington FB Team	6 p.m.
Mon.	Sept. 13	at Las Vegas Raiders	8:15 p.m. (ESPN/ABC)
Sun.	Sept. 19	Kansas City Chiefs	8:20 p.m. (NBC)
Sun.	Sept. 26	at Detroit Lions	1 p.m.
Sun.	Oct. 3	at Denver Broncos	4:25 p.m.
Mon.	Oct. 11	Indianapolis Colts	8:15 p.m. (ESPN)
Sun.	Oct. 17*	Los Angeles Chargers	1 p.m.
Sun.	Oct. 24*	Cincinnati Bengals	1 p.m.
Sun.	Oct. 31	Bye Week	
Sun.	Nov. 7*	Minnesota Vikings	1 p.m.
Thurs.	Nov. 11	at Miami Dolphins	8:20 p.m. (FOX/NFLN)
Sun.	Nov. 21*	at Chicago Bears	1 p.m.
Sun.	Nov. 28*	Cleveland Browns	8:20 p.m. (NBC)
Sun.	Dec. 5*	at Pittsburgh Steelers	4:25 p.m.
Sun.	Dec. 12*	at Cleveland Browns	1 p.m.
Sun.	Dec. 19*	Green Bay Packers	1 p.m.
Sun.	Dec. 26*	at Cincinnati Bengals	1 p.m.
Sun.	Jan. 2*	Los Angeles Rams	4:25 p.m.
Sun.	Jan. 9*	Pittsburgh Steelers	1 p.m.

RAVENS PRO BOWLERS

Entering the 2021 season, Baltimore has 12 players on its roster who have earned Pro Bowl honors.

CURRENT RAVENS TO EARN PRO BOWL HONORS

X TE Mark Andrews (1)X CB Marcus Peters (3)X DE Calais Campbell (6)X FB Patrick Ricard (2)X CB Marlon Humphrey (2)X T Ronnie Stanley (1)X OLB Justin Houston (4)X K Justin Tucker (4)X QB Lamar Jackson (1)X T Alejandro Villanueva (2)X P Sam Koch (1)X DT Brandon Williams (1)

PRESEASON FAST FACTS

- The Ravens have not lost a preseason game since 2015, posting an impressive 18-0 record over the past four seasons dating back to 2016.
- Vunder head coach John Harbaugh (2008-21), Baltimore has compiled a 38-12 record in the preseason.
- X The Ravens are 65-32 all time in preseason play.
- The Ravens are 34-15 all time in preseason home games, producing wins in 19 of their last 22 contests in Baltimore.
- The Ravens are 31-17 all time in preseason road games, winning 15 of their last 20 such contests.

KEY ADDITIONS / LOSSES

Key Veteran Additions

2020 GP/GS

OLB Justin Houston – FA (Ind.) (one-year contract)**16/16** • Entering his 11th NFL season, has played in 134 games (128 starts) for the Chiefs (2011-18) and the Colts (2019-20)

• A first-team All-Pro (2014) and four-time Pro Bowler (2012-15), has tallied 444 tackles, 97.5 sacks, 117 TFL, 17 FFs and 13 FRs

• Since he entered the league in 2011, ranks third in both sacks and fumble recoveries among active NFL defenders

WR Sammy Watkins – UFA (KC) (one-year contract).....10/9 • Has played in 86 career games (82 starts) for Buffalo (2014-16), the LA Rams (2017) and Kansas City (2018-20), posting 321 receptions for 4,665 yards (14.5 avg.) and 33 TDs

• In seven postseason contests (six starts), has recorded 26 receptions for 500 yards (19.2 avg) and 1 TD

T Alejandro Villanueva – FA (Pit.) (two-year contract).....16/16 • Entering 2021, the two-time Pro Bowler has played in 96 games (90 starts) at LT during his seven-year career (2014-20)

• Has played in 96-consecutive regular season games, tied for the second-longest active streak among NFL offensive tackles

G Kevin Zeitler – FA (NYG) (three-year contract)**16/16** • Has played in 135 games (134 starts) for Cincinnati (2012-17), Cleveland (2017-18) and the Giants (2019-20)

Key Free Agents Retained

OLB Tyus Bowser – UFA (four-year contract)	16/2
RB Gus Edwards – RFA (two-year extension)	
DT Justin Ellis – UFA (one-year contract)	
OLB Pernell McPhee – UFA (one-year contract)	15/13

Key Players Lost

T Orlando Brown Jr. – traded (KC)	16/16
LS Morgan Cox – UFA (Ten.)	15/0
RB Mark Ingram II – released (Hou.)	11/9
OLB Matthew Judon – UFA (NE)	14/13
OLB Yannick Ngakoue – UFA (LAV)	4/3
WR Willie Snead IV – UFA (LAV)	13/8

	2021 DRAFT CLASS						
Rd.	Pick	Name	Pos.	Ht.	Wt.	College	
la	27	Rashod Bateman	WR	6-1	193	Minnesota	
1b	31	Odafe Oweh	OLB	6-5	251	Penn State	
3a	94	Ben Cleveland	G	6-6	357	Georgia	
3b	104	Brandon Stephens	DB	6-1	213	SMU	
4	131	Tylan Wallace	WR	5-11	193	Oklahoma St.	
5a	160	Shaun Wade	CB	6-1	191	Ohio State	
5b	171	Daelin Hayes	OLB	6-4	253	Notre Dame	
5c	184	Ben Mason	FB/TE	6-3	256	Michigan	

RAVENS / PANTHERS INFORMATION

2020 NFL RANKINGS

of the state OFFENSE - A contract						
	RavensPanthers					
<u>Category</u>	Stats	Rank	Stats	Rank		
Total Offense	363.1	19	349.5	21		
Rush Offense	191.9	1	106.5	21		
Pass Offense	171.2	32	243.0	18		
Points Per Game	29.3	7	21.9	24		
3rd-Down Off. %	48.8	4	39.0	25		
4th-Down Off. %	63.2	8	55.6	20		
Red Zone Off. (TD%)	63.3	12	50.9	28		

DEFENSE - COMP

	Rav	Panthers		
<u>Category</u>	Stats	Rank	Stats	<u>Rank</u>
Total Defense	329.8	7	360.1	18
Rush Defense	108.8	8	121.0	20
Pass Defense	221.0	6	239.1	18
Points Per Game	18.9	2	25.1	18
3rd-Down Def. %	34.0	2	49.2	31
4th-Down Def. %	45.7	9	60.0	21
Red Zone Def. (TD%)	62.2	18	63.2	21

MINT I TEAM MARKEN

	Ravens			hers
<u>Category</u>	Stats	Rank	Stats	Rank
Turnover Ratio	+4	10t	+1	16
Penalties	104	28	95	20t
Penalty Yards	961	30	752	17

RAVENS-PANTHERS SERIES HISTORY

× Regular Season: Panthers lead, 4-2.

X Preseason: Ravens lead, 5-2.

RAVENS-PANTHERS SERIES HISTORY

Preseason					
<u>Date</u>	<u>Winner</u>	<u>Score/Site</u>	<u>Attend.</u>		
08/28/99	Ravens	28-24 Bal.	66,247		
08/18/00	Ravens	24-13 @ Car.	72,551		
08/23/01	Panthers	20-17 Bal.	66,619		
08/29/09	Ravens	17-13 @ Car.	71,045		
08/12/10	Ravens	17-12 Bal.	70,579		
08/22/13	Panthers	34-27 Bal.	70,554		
08/11/16	Ravens	22-19 Bal.	70,682		
Regular Sea	ason				
Date	Winner	Score/Site	<u>Attend.</u>		
12/15/96	Panthers	27-16 @ Car.	70,075		
09/08/02	Panthers	10-7 @ Car.	70,386		
10/15/06	Panthers	23-21 Bal.	70,762		
11/21/10	Ravens	37-13 @ Car.	73,021		
09/28/14	Ravens	38-10 Bal.	71,218		

2020 RAVENS / PANTHERS LEADERS

PASSING YARD	S (TDs/INTs)
Lamar Jackson2,757 (26/9)	Teddy Bridgewater 3,733 (15/11)
Trace McSorley 90 (1/0)	P.J. Walker 368 (1/5)
RUSHING YAR	IDS [AVG.]
Lamar Jackson 1.005 (6.3)	Mike Davis 642 (3.9)
J.K. Dobbins	Teddy Bridgewater 279 (5.3)
RECEIVING YARD	IS (CATCHES)
Marquise Brown	D.J. Moore1,193 (66)
Mark Andrews701 (58)	Robby Anderson 1,096 (95)
POIN	TS
Justin Tucker130	
J.K. Dobbins58	Mike Davis48
INTERCEPTIO	NS (YARDS)
Marcus Peters 4 (17)	Donte Jackson
Tyus Bowser3 (53)	Four Players1 (n/a)
SACKS (Y	'ARDS]
Yannick Ngakoue8 (-43) Matthew Judon6 (-44)	Brian Burns 9 (-78)
Matthew Judon6 (-44)	Efe Obada 5.5 (-35)
TACKL	.ES
Patrick Queen 105	
Chuck Clark96	Shaq Thompson 114
GROSS PUNT	
Sam Koch 44.5 (42.5)	Joseph Charlton 46.3 (40.8)
FIELD GOAL	.S (PCT.)
Justin Tucker26/29 (89.7)	Joey Slye 29/36 (80.6)
PUNT RETURN Y	ARDS [AVG.]
James Proche II	
KICKOFF RETURN	•
Devin Duvernay 578 (27.5)	
()	

2020 TALE OF THE TAPE

<u>Category</u>	Ravens	Panthers
Record		5-11
Best Streak	Won 5	Won 3
Points Scored		
TDs Scored	55	
Rushing TDs Scored		
Passing TDs Scored		
TDs on Returns		
Points Against		402
TDs Allowed		
Rushing TDs Allowed		
Passing TDs Allowed		
TDs on Returns Allowed		
KOR Avg. For		
KOR Avg. Against		
PR Avg. For		
PR Avg. Against		
Sacks		
Sacks Allowed		
Interceptions		
Interceptions Thrown		
Fumbles Lost/Recovered		

2020 HIGHLIGHTS

RAVENS RUSHING ATTACK

- The Ravens finished 2020 with the NFL's No. 1 rushing attack (191.9 ypg) for the second-straight season. Baltimore's 3,071 rushing yards stand as the third most in a 16-game NFL season. (The Ravens own two of the Top 3 marks.)
- Baltimore has rushed for 100+ yards in 39-straight games, marking the second-longest streak in pro football history.
- In 2020, Baltimore also registered an NFL-best six games with at least 200 rushing yards, including a franchiserecord 404-yard output in Week 17's victory at Cincinnati.
- X The Ravens' 24 rushing TDs ranked third in the NFL and set a new single-season franchise record.
- For the second-straight year, Baltimore had three players - OB Lamar Jackson (1,005), RB J.K. Dobbins (805) & RB Gus Edwards (723) – rush for over 700 yards each. The 2020 Ravens joined the 2019 Ravens and 2011 Panthers as the only teams ever with three 700-yard rushers in a season.
- X Since **QB Lamar Jackson**'s rookie season (2018), the Ravens have rushed for an NFL-high 8,808 yards (183.5 ypg).

MOST RUSHING YARDS 16-GAME NFL SINGLE-SEASON HISTORY

<u>Rk.</u>	Team (Year)	Yards	Avg.	Att.
1.	Baltimore (2019)	3,296	5.53	596
2.	New England (1978)	3,165	4.72	671
3.	Baltimore (2020)	3.071	5.53	555

MOST CONSECUTIVE GAMES W/ 100+ RUSHING YARDS (PRO FOOTBALL HISTORY / REGULAR SEASON)

<u>Rk.</u>	Team	Consec. Games	Season Span
1.	Pittsburgh Steelers	43	1974-77
2.	Baltimore Ravens	39	2018-present
3.	Detroit Lions	38	1935-39

NFL RUSHING RANKINGS / 2020

Rk.	Team	YPG	Att.	Yards	Avg.	TDs
1.	Baltimore Ravens	191.9	555	3,071	5.53	24
2.	Tennessee Titans	168.1	521	2,690	5.16	26
3.	Cleveland Browns	148.4	495	2,374	4.80	21

200-YARD RUSHING GAMES / 2020

<u>Rk.</u>	Team	200-Yard Games
1.	Baltimore Ravens	6
2.	Tennessee Titans	5
3.	Cleveland Browns	4

NFL RUSHING RANKINGS / SINCE 2018 (LAMAR JACKSON'S ROOKIE SEASON)

Rk.	Team	YPG	Att.	Yards	Avg.	TDs
1.	Baltimore Ravens	183.5	1,698	8,808	5.19	64
2.	Tennessee Titans	144.5	1,420	6,936	4.88	62
3.	Seattle Seahawks	140.2	1,426	6,731	4.72	45

ACTION JACKSON

- X QB Lamar Jackson tallied 26 TD passes and 7 rushing TDs in 2020, joining Deshaun Watson (2018-19) as the only QBs with at least 25 TD passes and 5 rushing TDs in consecutive seasons in NFL history.
- X Jackson eclipsed the 1,000-yard rushing mark for the secondstraight season, becoming the first NFL ΩB ever with multiple 1,000-yard rushing seasons.
- Jackson is 30-7 as a regular season starter, becoming the first QB in NFL history to reach 30 wins in his first 37 starts.

MOST RUSHING YARDS	
[QBs / SINGLE-SEASON NFL HISTORY]
1. Lamar Jackson (2019)1	,206
2. Michael Vick (2006)	1,039
3. Lamar Jackson (2020)1	,005
4. Bobby Douglass (1972)	. 968

X During the Ravens' five-game winning streak to close out regular season play, Jackson accounted for 15 TDs (11 passing & 4 rushing), producing a 115.8 ΩB rating, in addition to 430 rushing yards.

ROOKIE DOBBINS RUMBLES

Among NFL rookies, **RB J.K Dobbins** ranked No. 3 in both rushing yards (805) and rushing TDs (9). He led *all* NFL RBs in yards-per-carry average (6.01), while his 9 total TDs set a new Ravens' rookie record. Dobbins recorded a rushing TD in six-consecutive games to close out 2020.

RUSHING YARDS	RUSHING TDs		
(NFL ROOKIE RBS / 2020)	(NFL ROOKIE RBS / 2020)		
 Jonathan Taylor (Ind.)1,169 James Robinson (Jax.)1,070 J.K. Dobbins (Bal.) 805 	1. Antonio Gibson (Was.)11 Jonathan Taylor (Ind.)11 3. J.K. Dobbins (Bal.)9		
YARDS-PER-CARRY AVG.	TOTAL TOUCHDOWNS		
[ALL RUSHERS / 2020]	(All-TIME RAVENS ROOKIES)		
1. Lamar Jackson (Bal.) 6.32 2. Kyler Murray (Ari.) 6.16 3. J.K. Dobbins (Bal.) 6.01 4. Nick Chubb (Cle.) 5.62	I. J.K. Dobbins (2020) 9 2. Marquise Brown (2019) 7 Marlon Brown (2013) 7 Torrey Smith (2011) 7		

RAVENS GOT HOT WITH S-GAME WIN STREAK

The Ravens' five-game winning streak to close out the regular season began in Week 13. From Weeks 13-17, Baltimore produced an NFL-high 267.4 rushing yards per game and the second-most points per game (37.2).

KEY OFFENSIVE RANKINGS / WEEKS 13-17

RUSHING YARDS PER GAME1. Baltimore2. Tennessee3. Arizona	POINTS PER GAME 1. Buffalo 40.4 2. Baltimore 37.2 3. Tampa Bay 37.0	
THIRD-DOWN PCT. 1. Baltimore 61.3 2. Cleveland 52.9 3. Green Bay 52.0	RUSHING TOUCHDOWNS 1. Baltimore12 2. New Orleans11 Tennessee11	

2020 HIGHLIGHTS

FORCE THOSE FUMBLES

X The Ravens ranked No. 1 in the NFL with 25 forced fumbles. Baltimore's 25 FFs stand second in single-season franchise history, just 1 shy of the record (26) set by the 2000 Ravens.

MOST FORCED FUMBLES / 2020 NFL SEASON

Rk. Team **Forced Fumbles**

1.	Baltimore Ravens2	5
	Atlanta Falcons1	
	Cleveland Browns1	7
	New York Jets1	7

MOST FORCED FUMBLES / RAVENS SINGLE SEASON

- Rk. Year Forced Fumbles
- 2. 2020 Ravens25
- **X CB Marlon Humphrey** led the NFL with a Ravens' singleseason record 8 FFs, also tying for the second most by a DB in an NFL single season (stat tracked since 2000).

MOST FORCED FUMBLES / NFL DEFENDERS / 2020

Rk.	Player (Team.)	Forced Fumbles
1.	Marlon Humphrey (Bal.)	8
2.	Haason Reddick (Ari.)	б

MOST FORCED FUMBLES BY A DEFENSIVE BACK **[SINGLE-SEASON RECORDS / SINCE 2000]**

- Rk. Player (Year) **Forced Fumbles**
- 1. Charles Tillman (2012) 10 2. Marlon Humphrey (2020) 8

MOCT FEE DV & DI AVED / DAVENC CINCLE CEACON

	I A FLAIER I RAVEN	AD DINULE DEADUN
Rk. Player (Ye	ar)	Forced Fumbles

- 1. Marlon Humphrey (2020) 8

TOP 2 SCORING DEFENSE

- X The Ravens allowed 18.9 points per game in 2020, ranking as the NFL's second-best mark. The defense ranked seventh in vards allowed (329.8 vpg).
- X Under John Harbaugh, the Ravens have now posted a Top 5 scoring defense in seven of his 13 years.
- X During Coach Harbaugh's 13 seasons in Baltimore, the Ravens have boasted 10 Top 10 defenses (yards allowed).

POINTS ALLOWED PER GAME / 2020

Rk.	Team PP	G Allowed
1.	Los Angeles Rams	. 18.5

- 2. Baltimore Ravens 18.9
- 3. Pittsburgh Steelers 19.5
- 4. Washington Football Team 20.6

NFL'S BEST POINTS DIFFERENTIAL

For the second-straight season, the Ravens led the NFL in points differential (+165). Baltimore ranked seventh in the NFL in points per game (29.3) and was second in points allowed per contest (18.9).

NFL POINTS DIFFERENTIAL / 2020

Rk.	Team	Points Diff.	Points Scored	Points Allowed
1.	Baltimore	+165	468	303
2.	New Orleans	+145	482	337
3.	Green Bay	+140	509	369
4.	Tampa Bay	+137	492	355
5.	Buffalo	+126	501	375
5.	Burraio		501	313

STRONG ON THIRD DOWN

In 2020, Baltimore was the NFL's only team to rank in the Top 4 in both third-down offense and third-down defense. Т

THIRD-DOWN DEFENSE

THIRD-DOWN OFFENSE

1. Buffalo49.7%	1. Miami	
2. Green Bay49.4%	2. Baltimore 34.0%	
3. Kansas City49.0%	3. LA Rams 35.4%	
4. Baltimore 48.8%	4. San Francisco 35.5%	

NUMBERS TO RAVE ABOUT

5 – Such seasons a Ravens' player has recorded at least 50 catches, 700 receiving yards and 8 receiving TDs, including WR Marquise Brown in 2020 (58 for 769 & 8). TE Mark Andrews (2019) also accomplished the feat, as did WR Michael Jackson (1996) and WR Derrick Aledander (1996 & 1997).

26.7 – Kickoff return average by the Ravens in 2020, ranking as the NFL's second-best mark (Buf., 27.6).

34 – Scrimmage TDs allowed by the Ravens' defense in 2020, ranking as the NFL's second fewest (LAR, 29).

116 – QB hits by the Ravens' defense, which tied (TB) for the NFL's second most in 2020 (Pittsburgh, 136).

130 – Points by K Justin Tucker in 2020. Tucker has scored at least 130 points in five-straight years, tying the NFL record of consecutive seasons with 130+ points (Stephen Gostkowski, 2011-15 & David Akers, 2008-12).

701 – Receiving yards on 58 catches by TE Mark Andrews, who added 7 receiving TDs, in 2020. Andrews became the first TE in Ravens history to produce multiple seasons (also 2019) with at least 700 receiving yards and at least 7 receiving TDs.

X Baltimore and New Orleans were the only teams in 2020 to rank in the Top 7 in both scoring offense and scoring defense. The Ravens allowed the league's second-fewest points (18.9) and scored the seventh most (29.3), while the Saints ranked fifth in both categories (21.1 & 30.1).

THE A

X Baltimore is the NFL's only team to rank in the Top 7 in both scoring offense and scoring defense the past two seasons (2019-20).

RAVENS WINNING WAYS

TOP FRANCHISES / SINCE 2000 - Comment

TOTAL WINS

- 1. New England Patriots......2742. Pittsburgh Steelers232
- 3. Green Bay Packers 224
- 6. Philadelphia, Seattle 208

WINNING SEASONS

SUPER BOWL BERTHS

1. New England Patriots	9
2. New York Giants	3
Pittsburgh Steelers	3
Seattle Seahawks	3
5. Baltimore Ravens, Car., Den	2
Ind., KC, Phi., SF, TB	2

PLAYOFF BERTHS

- 1. New England Patriots.....17
- 2. Green Bay Packers 15
- Indianapolis Colts...... 15
- 4. Seattle Seahawks 14
- 5. Baltimore, Phi., Pit. 13

TWO-TIME SUPER BOWL CHAMPIONS

In a magnificent effort showcasing thrilling performances by their defense, offense and special teams units, the Baltimore Ravens won Super Bowl XXXV with a 34-7 victory over the New York Giants. Allowing the Giants a meager 152 total net yards, New York's attack crossed midfield just twice, while Baltimore's "D" posted 4 INTs. LB Ray Lewis was named the game's MVP, capping an accolade-filled season in which he was also tabbed the NFL's Defensive Player of the Year. Baltimore defeated San Francisco, 34-31, in Super Bowl XLVII, capturing the franchise's second World Championship. After an amazing first-half performance, the Ravens took a commanding 28-6 lead. But following a bizarre, 34-minute power outage that halted play, the 49ers stormed back into contention. Clinging to a 34-29 edge late in the game, the Ravens stood firm on a pivotal goal-line stand, jamming SF on four-straight plays inside the 7-yard line. QB Joe Flacco was named the game's MVP.

PLAYOFF PERFORMERS

FRANCHISE PLAYOFF WINNING PERCENTAGES (SINCE 1970 MERGER)

Rk. Team	Record	Pct.
1. New England Patriots******	36-20	.643
2. New York Giants****	20-12	.625
3. San Francisco 49ers*****	32-20	.615
4. Baltimore Ravens**	16-11	.593
5. Pittsburgh Steelers*****	36-25	.590
* Number of Super Bowl Titles		

SUPER BOWL TITLES

1. New England Patriots6
2. Baltimore Ravens 2
New York Giants 2
Pittsburgh Steelers 2
Tampa Bay Buccaneers 2
6. Seven Teams 1

PLAYOFF GAMES

1. New England Patriots	41
2. Green Bay Packers	28
3. Baltimore Ravens	27
Indianapolis Colts	27
Seattle Seahawks	

CONF. TITLE GAMES

1. New England Patriots 13	3
2. Green Bay Packers	ó
Philadelphia Eagles	ó
Pittsburgh Steelers	
5. Baltimore Ravens	Ł
Ind. & SF	ŧ

PLAYOFF WINS

1. New England Patriots	30
2. Baltimore Ravens	16
3. Pittsburgh Steelers	15
4. Green Bay Packers	14
Philadelphia, Seattle	14

SINCE 2008)

PLAYOFF BERTHS

PLAYOFF WINS

1.	New England Patriots	16
2	Raltimore Ravens	11

- Green Bay Packers11
- 4. Seattle Seahawks 10
- 5. New Orleans, Pittsburgh 8

AFC TITLE GAMES

1. New England Patriots 8	
2. Baltimore Ravens	3
Kansas City Chiefs	3
Pittsburgh Steelers	3
5. Denver, Indianapolis	2
NV lets	>

REG. SEASON WINS

1. New England Patriots	
2. Pittsburgh Steelers	135
3. New Orleans Saints	133
4. Green Bay Packers	132
5. Baltimore Ravens	129
6. Seattle Seahawks	121
7. Indianapolis Colts	119

TOTAL WINS

1. New England Patriots	169
2. Green Bay Packers	143
Pittsburgh Steelers	143
4. New Orleans Saints	
5. Baltimore Ravens	140
6. Seattle Seahawks	.131
7. Indianapolis Colts	125
8. Kansas City Chiefs	123
9. Atlanta, Philadelphia	. 117

PLAYOFF GAMES

1.	New	Engla	۱d	Patriots	•	•	•	•	•	•	•	24

- 5. New Orleans, Pittsburgh 15

PLAYOFF ROAD WINS

- - Tampa Bay, Tennessee 3

REG. SEASON HOME WINS

1. New England Patriots	. 87
2. Green Bay Packers	. 78
3. Baltimore Ravens	. 77
4. Pittsburgh Steelers	. 75
5. New Orleans Saints	. 73
6. Seattle Seahawks	
7 Indiananolic Minnocota	69

7. Indianapolis, Minnesota 68

SUPER BOWL SUCCESS

The Ravens are one of five franchises (New England, NY Giants, Pittsburgh & Tampa Bay) to win multiple Super Bowls since 2000.

HEAD COACH JOHN HARBAUGH



ALL-TIME RAVENS COACHING RECORDS

John Harbaugh is the third head coach in Baltimore Ravens history. He is the franchise's all-time winningest coach (140 total victories), 11 of which have come in the playoffs.

Coach	Seasons	Reg. Season	Playoffs	Total
John Harbaugh	2008-20	129-79	11-8	140-87
Brian Billick	1997-2007	80-64	5-3	85-67
Ted Marchibroda	1996-98	16-31-1	n/a	16-31-1

HARBAUGH FAST FACTS

John Harbaugh has led the Ravens to a playoff berth in nine (2008-12, 2014 & 2018-20) of his 13 seasons, and in 2012, captured the franchise's second Super Bowl title. In 2019, Coach Harbaugh became the first Ravens coach ever to win *Associated Press* NFL Coach of the Year Award.

Here are several more Harbaugh quick hits:

X Harbaugh owns the most road playoff wins (eight) by a HC in NFL history. Tom Landry (Dal.) and Tom Coughlin (Jax./NYG) are second with seven each.

X Under Harbaugh, Baltimore is one of four teams (NE, GB & Sea.) to earn a playoff berth in nine of the past 13 seasons. Baltimore is also one of four teams (KC, Sea. & NO) to make the playoffs in each of the past three seasons (2018-2020).

✗ In 2019, the Ravens posted a franchise-best 14-2 record. Baltimore won a team-record 12-straight games to close out the regular season, earning its first-ever No. 1 playoff seed.

X Coach Harbaugh has led the Ravens to four AFC North Division titles (2011-12, 2018-19).

X The Ravens' 11 playoff wins since 2008 tie (GB) for the second most in the NFL (New England - 16).

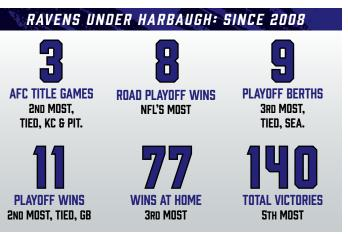
X Under "Harbs," the Ravens have secured an appearance in three AFC Championship games (2008, 2011 & 2012).

"Harbs" is the only head coach in NFL history to win a playoff game in each of his first four and five seasons. X John and his brother, Jim (formerly of the 49ers), are the only head coaches to advance to three conference title games in the first five years as NFL bosses.

X Harbaugh is the only coach in NFL history to win a playoff game in six of the first seven seasons of a coaching career.

✗ In 2012, Harbaugh became the third coach (with Bill Cowher & Chuck Knox) since the 1970 merger to guide his team to the playoffs in each of his first five seasons.

X With the Ravens' 2014 playoff berth, Harbaugh became one of eight coaches in NFL history to make the postseason in six of their first seven seasons coaching.



HEAD COACH JOHN HARBAUGH

ACTIVE HEAD COACH WINNING PERCENTAGE

Baltimore Ravens head coach John Harbaugh owns the fifth-best winning percentage (.617) among active coaches (min. 75 games), compiling a strong 140-87 record (including playoffs).

2021 ACTIVE HEAD COACHES / CAREER WINNING PERCENTAGE (TOTALS INCLUDE REGULAR SEASON AND PLAYOFF GAMES / MIN. 75 GAMES)

<u>Rank</u>	Coach	Teams	Seasons	Record	Pct.
1.	Bill Belichick	Cle./NE	1991-95, 2000-20	311-148	.678
2.	Mike Tomlin	Pit.	2007-20	153-86-1	.640
3.	Sean Payton	NO	2006-20	152-89	.631
4.	Andy Reid	Phi./KC	1999-2012, 2013-20	238-145-1	.621
5.	John Harbaugh	Bal.	2008-20	140-87	.617
б.	Bruce Arians	Ind./Ari./TB	2012, 2013-17, 2019-20	72-46-1	.609
7.	Pete Carroll	NYJ/NE/Sea.	1994, 1997-99, 2010-20	156-104-1	.600

COACH HARBAUGH'S CAREER STOPS

8	eam	Position	Years	
B	altimore Ravens	Head Coach 🚽	2008-20	
P	hiladelphia Eagles	Secondary Secondary	2007	
P	hiladelphia Eagles	Special Teams Coordinator	1998-2006	
	ndiana University	DBs / Special Teams Coord.	1997	
Ū	Iniversity of Cincinnati	Assistant Head Coach	1995-96	
JU	niversity of Cincinnati	TEs / OLBs / RBs / Special Teams	1989-94	
Ň	orehead State	DBs / ST Coord. / S&C Coach	1988	
J	niversity of Pittsburgh	Tight Ends	1987	
7	Vestern Michigan	Graduate Assistant	1984-86	

HARBS IN ELITE COMPANY

PLAYOFF WINS BY A HEAD COACH FIRST 13 SEASONS / ALL TIME

<u>Coach (Teams)</u>	Playoff Wins	Seasons
Joe Gibbs (Was.)	16	1981-2004
Bill Belichick (Cle./NE)	15	1991-2007
Chuck Noll (Pit.)	14	1969-1981
John Harbaugh (Bal.)	11	2008-20

HARBS' RAVENS TENURE

Year	Record	Playoffs (Result)
2020	11-5	1-1 (Advanced to Divisional Round)
2019	14-2	0-1 (No. 1 Seed / Advanced to Divisional Round)
2018	10-6	0-1 (Advanced to Wild Card Round)
2017	9-7	No Playoff Berth
2016	8-8	No Playoff Berth
2015	5-11	No Playoff Berth
2014	10-6	1-1 (Advanced to Divisional Round)
2013	8-8	No Playoff Berth
2012	10-6	4-0 (Won Super Bowl XLVII)
2011	12-4	1-1 (Advanced to AFC Championship)
2010	12-4	1-1 (Advanced to Divisional Round)
2009	9-7	1-1 (Advanced to Divisional Round)
2008	11-5	2-1 (Advanced to AFC Championship)

NINE PLAYOFF BERTHS

COACHES WITH AT LEAST NINE PLAYOFF BERTHS – IN FIRST 13 NFL SEASONS –

Coach	Berths
Tony Dungy	
Bud Grant	10
Marty Schottenheimer	10
John Harbaugh	9
Pete Carroll	
Bill Cowher	9
Mike Holmgrem	9
Chuck Knox	
Mike McCarthy	
Andy Reid	

DURING HARBAUGH ERA / SINCE 2008

TOTAL WINS [REG + POST]			
Rk.	Team	Total Wins	
1.	New Engla	nd 169	
2.	Green Bay	143	
	Pittsburgh	1143	
4.	New Orlea	ns141	
5.	Baltimor	e140	

PLAYOFF BERTHS

Berths	Team (Seasons)
11	NE ('09-19)
10	. GB ('09-16, '19-20)
9	.Bal. ('08-12, '14, '18-20)
9	Sea. ('10, '12-16, '18-20)
8	Ind., KC, NO, Pit. (n/a)

POSTSEASON SUCCESS: ACTIVE COACHES

PLAYOFF WIN PERCENTAGE [MIN. 6 GAMES]

Rk.	Coach	Rec.	Pct.
1.	Bill Belichick	31-12	.721
2.	Bruce Arians	5-2	.714
3.	John Harbaugh	11-8	.579
4.	Jon Gruden	5-4	.556
	Mike McCarthy	10-8	.556
6.	Andy Reid	17-15	.531

SUPER BOWL TITLES

1.	Bill Belichick
2.	John Harbaugh 1
	Bruce Arians 1
	Pete Carroll 1
	Jon Gruden 1
	Sean Payton1
	Andy Reid1
	Mike Tomlin1

HARBS' REGULAR SEASON TRENDS

September	29-15
October	
November	
December	36-21
• January	4-2
Leading at halftime	105-20
Leading after 3 quarters	115-14
When scoring first	
Positive or even turnover ratio	
Scoring 20 or more points	
Scoring 30 or more points	
Totaling 350 or more net yards	
Rushing for 150 or more yards	
Holding opponent under 250 net yards	46-7
Holding opponent under 21 points	

RAVENS DEFENSIVE NOTES



DON MARTINDALE 4TH SEASON AS RAVENS DEFENSIVE COORDINATOR

"Our defense and how we play definitely represents his personality and the way we attack offenses. He's done a good job of putting us all in the position to make plays from different positions, as well."

- S Chuck Clark on Defensive Coordinator Don "Wink" Martindale

A DOMINANT DEFENSIVE COORDINATOR

• For three seasons as Baltimore's D.C., Don "Wink" Martindale has led the Ravens' defense to incredible success. In 2018, Martindale was recognized by SI/MMQB as the Assistant Coach of the Year and was the AP NFL runner-up (then-Bears' DC Vic Fangio) for the same award, guiding Baltimore's unit to a No. 1 ranking (292.2 ypg allowed).

• In 2020, Baltimore allowed the NFL's second-fewest points (18.9 ppg) and produced the No. 2 third-down defense (34.0%), while also registering a league-high 22 FFs on defense.

2020 DEFENSIVE RANKINGS

SCORING DEFENSE / 2020

Rk.	Team	PPG
1.	LA Rams	. 18.5
2.	Baltimore	18.9

3. Pittsburgh 19.5

THIRD-DOWN DEFENSE / 2020

Rk.	Team	PCT.
1.	Miami	. 31.2
2.	Baltimore	34.0

QUARTERBACK HITS / 2020

łk.	Team	QBH
1.	Pittsburgh	137
	Baltimore	
	Tampa Bay	

DEFENSIVE FORCED FUMBLES / 2020

<u>Rk.</u>	Team FFs
1.	Baltimore
2.	Atlanta 17
	NY Jets 17

WINK IN A BLINK

Since Don Martindale was named the Ravens' defensive coordinator in 2018, Baltimore's unit has excelled, leading the NFL in several key defensive categories.

- NFL RANKINGS UNDER MARTINDALE / SINCE 2018 -			
POINTS ALLOWED PER GAME	YARDS ALLOWED PER GAME		
1. Baltimore 18.2	1. Baltimore307.8		

۲.	New England	18.8
3.	Chicago	19.8
4.	Pittsburgh	20.3
5	Buffalo	21 በ

DEFENSIVE TOUCHDOWNS

1. Baltimore12 LA Rams 12 3. Kansas City.....9 New England9 NY Jets, Pittsburgh9

1.	Baltimore	307.8
2.	Pittsburgh	312.4
	San Francisco	
4.	Buffalo	315.0
E	Chicano	777 0

5. Chicago 322.9

OPPONENT COMPLETION PCT.

1.	Baltimore	60.3
	Pittsburgh	
	New England	
4.	Kansas City	62.5
5.	Green Bay	62.6

DEFENSIVE RANKINGS UNDER HARBAUGH

Don Martindale leads a defensive unit that, during the John Harbaugh Era (2008-20), has been superb. Baltimore ranks either No. 1 or No. 2 in the major defensive categories.



DEFENSIVE FAST FACTS

• Under John Harbaugh, the Ravens have posted a Top 5 scoring defense in seven of his 13 years.

• During Coach Harbaugh's 13 seasons in Baltimore, the Ravens have boasted 10 Top 10 defenses (yards allowed).

• In a 2020 win vs. Cin. (10/11), Baltimore had five different DBs record at least 1 sack, marking the first time in NFL history that feat has been accomplished.

• In 2018's Week 6 win at the Titans, Baltimore racked up a franchise-best 11 sacks, tying for the second most by a team in league history. They also stand as the most in an NFL game since 2012 (SD, 11).

• Since 2017, 26 shutouts have been pitched by defenses throughout the NFL. Of those, a league-high 4 have come courtesy of the Ravens.

RAVENS OFFENSIVE NOTES

3Ri	REG ROMAN D SEASON AS RAVENS FENSIVE COORDINATOR
	2019 NFL ASSISTANT COACH OF THE YEAR MOST CONSECUTIVE GAMES
	w/ 100+ RUSHING YARDS (PRO FOOTBALL HISTORY)Pittsburgh Steelers (1974-77)43
	Baltimore Ravens (2018-Present)39Detroit Lions (1935-39)38

ROMAN'S OFFENSES RACK UP TEAM RECORDS

In 2019, Baltimore set single-season franchise records in total TDs (64), points (531), net yards (6,521), rushing yards (3,296) and first downs (386). In 2020, the Ravens posted the second-most total TDs (55), points (468) and rushing yards (3,071) in franchise history.

TOTAL TDs			POINTS		
Rk.	Year	TDs	<u>Rk.</u>	Year	Points
1.	2019	64	1.	2019	531
2.	2020	55	2.	2020	
3.	2009	47	3.	2014	409
NET YARDS			RUSHING YARDS		
	NET YARDS	1		RUSHING YARDS	
<u>Rk.</u>	NET YARDS Year	<u>Yards</u>	<u>Rk.</u>	RUSHING YARDS Year	
					<u>Yards</u>
1.	Year	6,521	1.	Year	<u>Yards</u> 3,296

DID YOU KNOW?

• During the John Harbaugh Era (since 2008) when rushing for at least 125 yards, the Ravens have produced a 77-18 record. Baltimore is 53-11 when rushing for at least 150 yards and 28-3 when tallying at least 200 yards, under Coach Harbaugh.

• Eight of the Ravens' all-time Top 13 rushing outputs have occurred since 2018, when QB Lamar Jackson became the starter: 404 at Cin. in 2020 (1st), 296 at Cle. in 2018 (4th), 294 vs. Dal. in 2020 (5th), 285 at LAR in 2019 (7th), 269 vs. Cin. in 2019 (9th), 267 vs. Cin. in 2018 (10th), 265 vs. Pit. in 2020 (11th) & 265 at Mia. in 2019 (11th).

• The 2020 Ravens became the first team in NFL history to have three players - QB Lamar Jackson, RB J.K. Dobbins & RB Gus Edwards – each tally at least 700 rushing yards and 6 rushing TDs.

• Since QB Lamar Jackson became Baltimore's starter in Week 11 of 2019, the Ravens have rushed for at least 200 yards in an NFL-high 20 games. (Tennessee is second with 10 such games.)

TOP 2020 RANKINGS

In 2020, the Ravens proved once again that they have one of the NFL's most effective attacks, especially on the ground.

RUSHING YARDS PER GAME

- Baltimore
 191.9

 Tennessee
 168.1

200-YARD RUSHING GAMES

- Baltimore
 6

 Tennessee
 5
- 3. Cleveland......4

100-YARD RUSHING GAMES

- 1. Baltimore16

RUSHING TOUCHDOWNS

- 1.
 New Orleans
 30

 2.
 Tennessee
 26
- 3. Baltimore24

RUSHES OF 20+ YARDS

 Baltimore
 31

 2.
 Cleveland
 21

 3.
 Tennessee
 20

RUSHES OF 10+ YARDS

- 1. Baltimore 80
- 4 2. Cleveland......74
 - 3. Minnesota 71

20 / 100 STREAK IS BEST EVER

From Week 11 of 2018, when QB Lamar Jackson became the Ravens' starter, through Week 9 of 2020, Baltimore scored 20-plus points and rushed for at least 100 yards in 31-straight games. That mark is, by far, the NFL's longest such streak ever.

CONSECUTIVE GAMES WITH 20+ POINTS & 100 RUSH YARDS (NFL HISTORY)

Rk.	Team	Dates	Cons. Games
1.	Baltimore	. 11/18/2018 – 11/08/2020	
2.	Carolina	. 12/28/2014 - 12/20/2015	15
3.	San Francisco	. 11/01/1953 – 11/07/1954	14

RAVENS SET NFL RECORD

From Week 11 of 2018, when QB Lamar Jackson became the Ravens' starter, through Week 9 of 2020, Baltimore scored 20+ points in 31-straight regular season games, marking the longest streak in NFL history.

CONSECUTIVE GAMES SCORING 20+ POINTS (NFL HISTORY)

Rk.	Team	Dates	Cons. Games
1.	Baltimore	. 11/18/2018 - 11/08/2020	31
2.	Denver	. 12/02/2012 - 11/09/2014	30

MOST RUSHING YARDS IN A 16-GAME NFL SEASON

🤇 Rk.	Team (Year)	Yards	Avg.	Att.	
E. I.	Baltimore (2019)	3,296	5.53	596	
2.	New England (1978)	3,165	4.72	671	1 8
3.	Baltimore (2020)	3,071	5.53	555	
4.	Kansas City (1978)	2,986	4.50	663	7
5.	Chicago (1984)	2,974	4.41	674	1

RAVENS SPECIAL TEAMS NOTES



2020 RETURN GAME STANDOUTS

In 2020, the Ravens posted a 26.7 kickoff return average, ranking as the NFL's second-best mark. Ravens rookie WR/RS Devin Duvernay registered a 93-yard KOR-TD in Week 3 against KC, marking 1 of only 7 NFL KOR-TDs in 2020.

NFL KICKOFF RETURN AVERAGE / 2020

Rk.	Team	KOR	Yards	Avg.	Long	TDs
1.	Buffalo	36	995	27.6	60	0
2.	Baltimore	23	613	26.7	93t	1
3.	Dallas	37	965	26.1	67t	1

Baltimore was also superb at covering KORs, posting the No. 4 opponent avg. starting field position (24.2) after a KOR.

OPP. AVERAGE STARTING FIELD POSITION / AFTER KOR

1.	Buffalo	23.7
2	Indiananolic	24.0

AVERAGE STARTING

FIELD POSITION / AFTER KOR

3. Baltimore 27.4

BALTIMORE BLOCK PARTY

BLOCKED KICKS / SINCE 2014

<u>Rk.</u>	Team	Blocks
1.	New England	20
2.	Philadelphia	19
3.	Denver	16
	Miami	16
5.	Baltimore	15

RAVENS' 15 BLOCKS (SINCE 2014): BREAKDOWN

Total Blocks 15	1st Qtr 4	When Losing8
FG Blocks9	2nd Qtr2	When Winning5
PAT Blocks3	3rd Qtr3	When Tied2
Punt Blocks3	4th Qtr6	Record 11-4

A RICH HISTORY OF SPECIAL TEAMS

Following the retirement of longtime ST coordinator Jerry Rosburg, Chris Horton took over as the special teams coach in 2019. Horton, who served as Rosburg's assistant for three seasons (2016-18), leads the standout special teams battery.

SIX PRO BOWLERS

• Six Ravens have earned 12 combined Pro Bowl honors during the John Harbaugh Era (since 2008): ST Brendon Ayanbadejo (2008), K Billy Cundiff (2010), RS Jacoby Jones (2012), K Justin Tucker (2013, 2016 & 2019-20), LS Morgan Cox (2015, 2016 & 2019-20) and P Sam Koch (2015).

PRIME KICKER & PUNTER

• Four-time Pro Bowl K Justin Tucker, who the Ravens signed as a rookie free agent, owns the NFL's most FGs (291) since entering the NFL in 2012. With a 90.7% career success mark, "Tuck" is the most accurate kicker in league history (291-of-321 on FGAs). Earning his first Pro Bowl nod in 2015, P Sam Koch's 46.7 gross average ranked No. 9 in the NFL that season, while his 42.9 net average was No. 2. In 2017, Koch led the NFL in both punts inside the 10 (16) and the 20 (a franchise-record 40).

RAVENS' RETURN MEN SOAR

• Dating back to 2011, six different Ravens have returned punts for touchdowns: WR Michael Campanaro, WR Kaelin Clay, WR Tandon Doss, CB Cyrus Jones, WR Jacoby Jones and DB Lardarius Webb.

DUVERNAY CONTINUES ROOKIE KOR-TD TREND

• In Week 3 of 2020 vs. KC, rookie WR Devin Duvernay produced a 93-yard KOR-TD. It marked the NFL's first KOR-TD of 2020 and was the Ravens' sixth KOR-TD since 2011, tied with KC for the NFL's second most. Only the Vikings (7) have produced more KOR-TDs dating back to 2011. Duvernay became the fifth rookie in Ravens history to return a kickoff for a TD: Patrick Johnson (1998), Yamon Figurs (2007), Lardarius Webb (2009) and David Reed (2010).

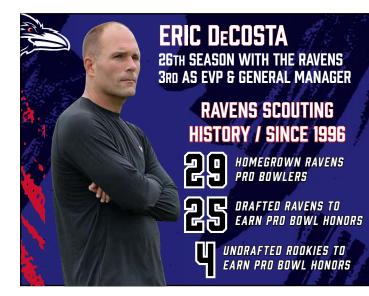
NO. 1 KOR AVERAGE UNDER HARBAUGH

Since 2008, when John Harbaugh became the Ravens' head coach, Baltimore owns the NFL's No. 1 KOR average (24.9).

NFL KICKOFF RETURN AVERAGE (SINCE 2008 / HARBAUGH'S BALTIMORE TENURE)

<u>Rk.</u>	Team	KOR	Yards	Avg.	Long	TDs
1.	Baltimore	526	13,076	24.9	108t	8
2.	Minnesota	570	13,864	24.3	109t	10
3.	New Orleans	480	11,385	23.7	106t	2

RAVENS PERSONNEL NOTES



HOEMGROWN PRO BOWLERS

The Ravens have had 50 different players earn Pro Bowl honors since the team's 1996 inception. Of those, 29 are homegrown -25 drafted and 4 signed as a rookie free agent.

RAVENS HOMEGROWN PRO BOWLERS / SINCE 1996 INCEPTION

Year			
Drafted (Rd.)	Name		Pro Bowls
1996 (1st)	LB Ray Lewis		13
1996 (1st)	T Jonathan Og	den	11
2002 (1st)	S Ed Reed		9
2007 (3rd)	G Marshal Yan	da	8
2003 (1st)	OLB Terrell Sug	jgs	7
2006 (1st)	DT Haloti Ngat	a	5
1997 (1st)	OLB Peter Bou	lware	4
2010 (RFA)	LS Morgan Co	DX #	4
2014 (1st)	LB C.J. Mosley		4
2012 (RFA)	K Justin Tuck	(er #	4
1999 (1st)	CB Chris McAli	ster	3
2008 (2nd)	Ray Rice		3
2018 (3rd)	T Orlando Br	own Jr.	2
2001 (1st)	TE Todd Heap		2
2017 (1st)	CB Marlon H	umphrey	2
2016 (5th)	OLB Matthev		2
1996 (5th)	WR/RS Jermai	ne Lewis	2
2007 (4th)	FB Le'Ron McC	lain	2
2017 (RFA)	FB Patrick R	icard #	2
2000 (6th)	OLB Adalius Th	omas	2
2018 (3rd)	TE Mark Andre	WS	1
2007 (1st)	G Ben Grubbs		1
2018 (1st)	QB Lamar Jack	son	1
2013 (4th)	FB Kyle Juszcz	yk	1
2006 (6th)	P Sam Koch		1
2000 (1st)	RB Jamal Lewi	s	1
2002 (RFA)	LB Bart Scott	ŧ	1
2016 (1st)	T Ronnie Stanl	ey	1
2013 (3rd)	DT Brandon Wi	illiams	1
# Undrafted Rooki	e Free Agent	Bold Indicates	2020 Pro Bowler

FIRST-ROUND FINDS

The Ravens have tabbed 28 players in the first round. These picks have earned 65 combined Pro Bowls, multiple POTY Awards, an NFL MVP honor, two Super Bowl MVPs and three HOF selections.

RAVENS ALL-TIME FIRST-ROUND DRAFT PICKS

/ear		Pick	Pro Bowls
996	3	4	11
996		26	13
997	LB Peter Boulware *	4	4
998	CB Duane Starks	10	
999	CB Chris McAlister	10	3
2000	RB Jamal Lewis * =	5	1
2000	WR Travis Taylor	10	
2001	TE Todd Heap	31	2
2002	S Ed Reed * + –	24	9
2003		10	7
	QB Kyle Boller	19	
2005	WR Mark Clayton *	22	
2006	DT Haloti Ngata *	12	5 2
2007	G Ben Grubbs *	29	2
2008	QB Joe Flacco ^ ~	18	
2009	T Michael Oher *	23	
2011		27	
2013	S Matt Elam	32	
	LB C.J. Mosley *	17	4
2015	WR Breshad Perriman	26	
2016	T Ronnie Stanley	6	1
2017	CB Marlon Humphrey	16	2
2018	TE Hayden Hurst	25	
2018	QB Lamar Jackson %	32	1
2019	WR Marquise Brown	25	
2020		28	
2021	WR Rashod Bateman	27	
2021	OLB Odafe Oweh	31	
NFL N			layer of the Yea
	ffensive Player of the Year \ll-Rookie Team ^ NFL Ro	– Pro Football ookie of the Year	

Baltimore has drafted three players (Ogden, Lewis & Reed) who were selected to the Pro Football Hall of Fame. For Ogden & Lewis, it was the first time ever two players were drafted in the same round (1st in 1996) by a team and reached the HOF in their initial year of eligibility.

Eric DeCosta has been with the franchise since Day One, first beginning as an intern during the inaugural 1996 season and then ascending to the personnel department's chief decision-maker in 2019. Prior to being named EVP/GM – succeeding the legendary Ozzie Newsome – DeCosta, 50, received GM interview offers annually from multiple teams in recent years. However, he never seriously considered leaving Baltimore, which has always aligned perfectly with what he envisioned to be his dream job.

RAVENS PERSONNEL NOTES

OZZIE NEWSOME 26TH SEASON WITH THE RAVENS 31ST SEASON IN FRONT OFFICE ROLE

"He and I have always been very different in a lot of ways, but so aligned. It's a special relationship in my life. I've learned a lot of football, but honestly, just a lot more about being a good person. So, I am extremely happy that Ozzie is going to play such a significant role moving forward for this organization."

> - Ravens EVP & GM Eric DeCosta on Ozzie Newsome

"20/20 CLUB"

The Ravens' "20/20 Club" includes members of the personnel staff who started with as young assistants and grew into evaluators with more input. The term "20/20" refers to hiring 20-year-olds for \$20,000. But according to Ozzie Newsome: "The guys actually started when they were a little older than 20 and for more than \$20,000, but that's what we call them."

RAVENS "2020 CLUB" GRADUATES / CURRENT SCOUTS

Name	Joined Ravens	Current Title
George Kokinis	1991 (w/ Browns)	Dir. of Player Personnel
Eric DeCosta	1996	EVP & General Manager
Joe Hortiz	1998	Dir. of Player Personnel
Mark Azevedo	2005	Asst. Dir. of College & Pro Pers.
David Blackburn	2007	National Scout
Andrew Raphael	2013	National Scout
Brandon Berning	2015	Midwest/SW Area Scout
Joey Cleary	2015	Southeast Area Scout
Corey Frazier	2017	West Coast Area Scout
"Q" Attenoukon	2017	Pro & College Scout
Patrick McDonoug	h 2018	Pro & College Scout
Chas Stallard	2018	Southwest Area Scout

ALL-PRO DRAFT PICKS

The Ravens' success drafting standout players cannot be ignored. Over the past 25 years, led by Ozzie Newsome and now Eric DeCosta, Baltimore has drafted 15 players who've gone on to earn *AP* first-team All-Pro honors. When including undrafted rookies LS Morgan Cox and K Justin Tucker, Baltimore has produced 17 "homegrown" *AP* first-team All-Pro selections.

MOST DRAFT CHOICES TO EARN *AP* FIRST-TEAM ALL-PRO (SINCE 1996 / RAVENS INCEPTION)

SUCCESS ACROSS THE DRAFT BOARD

1st Round

Jonathan Ogden ('96), Ray Lewis ('96), Peter Boulware ('97), Chris McAlister ('99), Jamal Lewis ('00), Todd Heap ('01), Ed Reed ('02), Terrell Suggs ('03), Haloti Ngata ('06), Ben Grubbs ('07), Joe Flacco ('08), Michael Oher ('09), Jimmy Smith ('11), C.J. Mosley ('14), Ronnie Stanley ('16), Marlon Humphrey ('17), Lamar Jackson ('18), Marquise Brown ('19), Patrick Queen ('20)

2ND ROUND

Jamie Sharper ('97), Anthony Weaver ('02), Ray Rice ('08), Paul Kruger ('09), Torrey Smith ('11), Courtney Upshaw ('12), Kelechi Osemele ('12), Tyus Bowser ('17), J.K. Dobbins ('20)

3rd Round

Casey Rabach ('O1), Marshal Yanda ('O7), Lardarius Webb ('O9), Brandon Williams ('13), Orlando Brown Jr. ('18), Mark Andrews ('18)

4th **R**ound

Edwin Mulitalo ('99), Edgerton Hartwell ('01), Jarret Johnson ('03), Le'Ron McClain ('07), Dennis Pitta ('10), Kyle Juszczyk ('13), Za'Darius Smith ('15), Tavon Young ('16)

Sth Round

Jermaine Lewis ('96), Dawan Landry ('06), Arthur Jones ('10), Pernell McPhee ('11), Rick Wagner ('13), Nick Boyle ('15), Matthew Judon ('16)

6th Round

Adalius Thomas ('00), Chester Taylor ('02), Sam Koch ('06), Tyrod Taylor ('11), Ryan Jensen ('13), Darren Waller ('15), Chuck Clark ('17), Bradley Bozeman ('18), DeShon Elliott ('18)

7th Round

DeAngelo Tyson ('12), Michael Campanaro ('14), Zach Sieler ('18)

1000 M

RFA

Mike Flynn ('97), Priest Holmes ('97), Will Demps ('02), Bart Scott ('02), Ma'ake Kemoeatu ('02), Jameel McClain ('08), Dannell Ellerbe ('09), Morgan Cox ('10), Justin Tucker ('12), James Hurst ('14), Zach Orr ('14), Patrick Onwuasor ('16), Michael Pierce ('16), Matt Skura ('16), Patrick Ricard ('17), Chris Board ('18), Gus Edwards ('18)

Ozzie Newsome's legacy is unlike any the game has seen. Known throughout all of sports as a premier leader, he is a Hall of Fame player, the architect of Baltimore's 2000 and 2012 Super Bowl championship teams and an elite evaluator who became the NFL's first African American GM. In 2019, his longtime top lieutenant, Eric DeCosta, took over as the Ravens' EVP & GM. However, Newsome maintains a significant role within the organization as its executive VP.

RAVENS IRONMEN / TURNOVER NOTES

RAVENS IRONMEN RAVENS CONSECUTIVE GAMES PLAYED / ACTIVE STREAKS JUSTIN TUCKER CHUCK CLARK **GUS EDWARDS** 144 55 43 **RAVENS CONSECUTIVE GAMES PLAYED / ALL-TIME STREAKS** Rk. Player Games Years 1. Sam Koch 239 2006-20 2. Justin Tucker 144 2012-present 3. Jarret Johnson 129 2003-11 4. Joe Flacco 122 2008-15 5. Anthony Levine Sr. 117 2013-20 6. Peter Boulware 111 1997-2003 and the second **RAVENS ALL-TIME GAMES PLAYED** Rk. Player Games Years 1. Sam Koch 239 2006-present 229 2003-18 2. Terrell Suggs 3. Ray Lewis 228 1996-2012 4. Matt Stover 207 1996-2008 5. Jonathan Ogden 1996-2007 177 177 2007-19 **Marshal Yanda** 7. Morgan Cox 164 2010-20 8. Joe Flacco 163 2008-18 9. Ed Reed 160 2002-12 10. Justin Tucker 144 2012-present larret Inhnson 143 2003-11 12. Chris McAlister 135 1999-2008 Haloti Ngata 135 2006-14 14. Kelly Gregg 2001-10 134 15. Mike Flynn 133 1998-2007 Todd Heap 133 2001-10 MOST REGULAR SEASON GAMES PLAYED **RAVENS FRANCHISE HISTORY** TERRELL SUGGS SAM KOCH RAY LEWIS 229 228 239

TURNOVER MARGIN SINCE 2008

Since John Harbaugh's 2008 Baltimore arrival, the Ravens have produced the NFL's fifth-best turnover differential (+57).

NFL'S TOP TURNOVER DIFFERENTIALS (SINCE 2008 / JOHN HARBAUGH ERA)

Rk.	Team	Takeaways	Giveaways	Turnover Diff.
1.	New England	365	208	+157
2.	Green Bay	337	225	+112
4.	Seattle	337	263	+74
4.	Kansas City	329	257	+72
5.	Baltimore	330	273	+57
6.	Atlanta	307	273	+34

Note: The Ravens (+4) tied for 10th in the NFL in 2020.

TURNOVER MARGIN AT HOME

Baltimore owns a +56 differential at home during the John Harbaugh Era, ranking as the league's fourth-best mark.

NFL'S TOP TURNOVER DIFFERENTIALS / AT HOME (SINCE 2008 / JOHN HARBAUGH ERA)

Rk.	Team	Takeaways	Giveaways	Turnover Diff.
1.	Green Bay	190	99 ⁻	+91
2.	New England	190	105	+85
3.	Seattle	180	122	+58
4.	Baltimore	179	123	+56

TURNOVER TABLE SINCE 2000

T S DA THE			and the second second
Year	TA/TO	Plus/Minus	Record
2020	22/18	+4	11-5
2019	25/15	+10	14-2
2018	17/20	-3	10-6
2017	34/17	+17	9-7
2016	28/23	+5	8-8
2015	14/28	-14	5-11
2014	22/20	+2	10-6
2013	24/29	-5	8-8
2012	25/16	+9	10-6
2011	26/24	+2	12-4
2010	27/20	+7	12-4
2009	32/22	+10	9-7
2008	34/21	+13	11-5
2007	23/40	-17	5-11
2006	40/23	+17	13-3
2005	26/36	-10	6-10
2004	34/23	+11	9-7
2003	41/38	+3	10-6
2002	31/32	-1	7-9
2001	28/36	-8	10-6
2000	49/26	+23	12-4
Total	602/527	+75	201-135

THE RAVENS ARE ...

SINCE 2000, HERE ARE THE RAVENS' RECORDS IN A GAME:

When turnover ratio is +2 or better	. 86-5
When turnover ratio is +1 or better	127-18
When turnover ratio is even	40-28
When turnover ratio is negative	34-89

HOME UNDER HARBS

Under John Harbaugh (since 2008) the Ravens own the NFL's third-best home winning percentage (.740), going 77-27 at M&T Bank Stadium.

NFL'S BEST REGULAR SEASON HOME RECORDS (John Harbaugh Era / Since 2008)

Team	Record	Pct.
New England Patriots	87-17	.837
Green Bay Packers	78-24-2	.760
Baltimore Ravens	77-27	.740
Pittsburgh Steelers	75-29	.721
New Orleans Saints	73-31	.702
	New England Patriots Green Bay Packers Baltimore Ravens Pittsburgh Steelers	New England Patriots87-17Green Bay Packers78-24-2Baltimore Ravens77-27Pittsburgh Steelers75-29

RAVENS DEFEND THE BANK

The Ravens have been outstanding at home since they arrived in Baltimore. Below are their respective home records and corresponding NFL rankings during several periods.

RAVENS HOME RECORDS / NFL RANKINGS

<u> Time Period (Milestone)</u>	Record	NFL Rank
Since 2010 (Past 11 Seasons)	. 65-23	3
Since 2008 (John Harbaugh's Arrival)	. 77-27	3
Since 2000 (First Super Bowl Season)	. 123-45 .	2
Since 1998 (M&T Bank Stadium Opened)	. 131-53	3
Since 1996 (Team's Inception)	. 138-61-1	4

HOME "D" UNDER HARBS [SINCE 2008]



POINTS ALLOWED

PER GAME

(NFL'S BEST)





Bank Stadii

- ✗ DATING BACK TO 2008, THE RAVENS HAVE OUTSCORED OPPONENTS 2,678 TO 1,759 AT HOME. IN THEIR 77 WINS DURING THIS SPAN, THE MARGIN OF VICTORY HAS BEEN 14.7 POINTS PER GAME.
- ✗ THE RAVENS OWN A +919 POINT DIFFERENTIAL AT HOME UNDER JOHN HARBAUGH, RANKING NO. 3 IN THE NFL (NE IS +1,178 & GB IS +926).
- ✗ BALTIMORE IS 36−0 UNDER HARBAUGH WHEN ALLOWING 12 POINTS OR FEWER AT HOME.

HOME "D" DOMINANCE DATES WAY BACK

The Ravens' "D" has been stout at home for many seasons. Since 2003, Baltimore ranks at the top in several key categories:

BEST NFL DEFENSES AT HOME / SINCE 2003

POINTS PER GAME (Fewest Allowed)	TOTAL DEFENSE (Fewest Yards Allowed)
1. Baltimore 16.7	1. Baltimore
2. New England 17.1	2. Pittsburgh
3. Pittsburgh 18.3	3. NY Jets
INTERCEPTIONS	DEFENSIVE TDs
1. New England 174	1. Arizona
2. Green Bay 167	2. Baltimore
3. Baltimore166	Green Bay 31

HOME FAST FACTS

- Under head coach John Harbaugh, the Ravens are 19-4 in September home games. The Ravens have won 22 of their past 26 home games in the month of September (dating back to 2006).
- Under Coach Harbaugh, the Ravens are 22-6 in November home games, producing the NFL's second-best such record. The Ravens have won 20 of their past 25 home games during the month.
- The Ravens are 24-8 at home in the month of December under John Harbaugh and 44-16 in such games during their history.
- Under Coach Harbaugh (since 2008), Baltimore has gone 21-5 against NFC teams at M&T Bank Stadium, producing the best home record by an AFC squad vs. the "other" conference.
- Baltimore has won 24 of its last 29 home games vs. NFC teams.
- In their history, the Ravens have hosted 22 games when the temperature was below 40 degrees. Baltimore is 19-3 in such cold weather games.
- Baltimore is 8-2 at home in November against AFC North foes under Harbaugh. Overall under Harbaugh, the Ravens are 27-12 in home games played against AFC North foes.
- Baltimore has won 22 of its last 31 home games vs. AFC North foes.
- The Ravens are 17-4 at home all time against teams from the West Coast (Ari. – 3-1, Oak. – 6-1, LAC – 3-1, SF – 3-0 and Sea. – 2-1).

BEST HOME DEFENSE

Baltimore has permitted an NFLlow 16.9 ppg at home during the John Harbaugh Era. Under "Harbs," the Ravens are 34-0 at home when allowing 10 points or fewer. In 22 of those games, the Ravens gave up no more than 7 points.

FEWEST POINTS PER GAME Allowed at Home (Since 2008 / John Harbaugh Era)

BALTIMORE	16.9
NEW ENGLAND	18.3
PITTSBURGH	18.6



PLAYER NOTES - JACKSON



CAREER NOTES

★ Baltimore is 30-7 with Jackson as its regular season starter. Since his first NFL start (Week 11 of 2018), Jackson's 30 wins are the most among all NFL starting QBs, and he is also the fastest QB in league history to reach 30 regular season victories.

In 2020, Jackson (1,005) became the first QB in NFL history to surpass the 1,000-yard rushing milestone in multiple seasons, also doing so in 2019 (1,206).

✗ Jackson tallied 26 TD passes and 7 rushing TDs in 2020, joining Deshaun Watson (2018-19) as the only QBs with at least 25 TD passes and 5 rushing TDs in consecutive seasons in NFL history.

✗ Jackson is the fastest QB in league history (35 games) to reach 5,000 passing yards and 2,000 rushing yards. He's also the first player in NFL history to reach 5,000 passing yards and 2,500 rushing yards in the first three seasons of a career.

X Jackson (8), Michael Vick (8) and Russell Wilson (4) own the Top 3 "double-triples" (at least 100 rushing and passing yards in the same game) in league history.

✗ Jackson has produced eight-career games with at least 100 rushing yards, marking the second most by a QB in NFL history (Michael Vick - 10)

MOST REGULAR SEASON WINS BY A STARTING QB [SINCE WEEK 1] OF 2018 / JACKSON'S FIRST NFL START]

Rk. Quarterback (Team)	Recor
1 James Jackson (Del)	20.7

- 1. Lamar Jackson (Bal.)...... 30
- 3. Patrick Mahomes (KC)28-7 Aaron Rodgers (GB)28-11

JACKSON'S PASSING RANKINGS SINCE 2019

PASS TD	PASSING	PASSER	TD/INT
Percentage	Touchdowns	Rating	Ratio
(NFL Rank)	(NFL Rank)	(NFL Rank)	(NFL Rank)
1 8.0%	5	5	5 4.13

2019 UNANIMOUS MVP

X Jackson is the only QB in NFL history to produce at least 3,000 passing yards and 1,000 rushing yards in a single season (2019). (He had 3,127 passing & 1,206 rushing yards in 2019.)

✗ In 2019, Jackson (36/7) became the third QB in NFL history with at least 35 passing TDs & 7 rushing TDs. Steve Young (1994), Cam Newton (2015) and Josh Allen (2020) have also done this.

X Jackson was responsible for an NFL-best 43 total TDs (36 passing & 7 rushing) in 2019. His 36 TD passes led the NFL and are the most in franchise single-season history.

✗ In his final eight games of 2019 (he sat out Week 17), Jackson threw 25 TDs and 1 INT, completing 69.4% of his passes for 1,477 yards and a 130.3 rating. He had 630 rushing yards & 4 rush TDs.

X Jackson rushed for 1,206 yards in 2019, marking the most by a quarterback in NFL single-season history.

X Jackson threw at least 4 TDs in an NFL-best four games in 2019. He also threw at least 3 TDs in an NFL-best eight games.

✗ In 2019's Week 15 win vs. NYJ, Jackson rushed for at least 85 yards while throwing for 5 TDs for the second time in his career. (He also did this on 11/25/19 at LAR.) Cam Newton is the only other player in NFL history to accomplish the 85 rushing yards/5 passing TDs feat in a game, doing so in 2015.

✗ Jackson posted two perfect passer ratings in 2019 (at Cin. & Mia.), making him one of two QBs in NFL history (Ben Roethlisberger, 2007) to attain the 158.3 mark twice in a season.

✗ In Weeks 11 (vs. Hou) and 12 (at LAR) of 2019, Jackson became the first NFL player ever to throw at least 4 passing TDs and have at least 50 rush yards in back-to-back games.

X Jackson owns the NFL single-season record for most 100yard rushing games (5 in 2019) by a quarterback.

In 2019's Week 6 victory over Cincinnati, Jackson became the first player ever to pass for 200 yards (236) and rush for 150 yards (152) in a regular season game. (Colin Kaepernick also accomplished this feat in a 2013 playoff game.)

In the 2019 Divisional Playoff vs. Tennessee, Jackson became the first player in NFL history with at least 350 passing yards (365) and 100 rushing yards (143) in any game.

PLAYER NOTES - JACKSON

In 2020's Week 9 win at Indianapolis, OB Lamar Jackson tied Hall of Famer Dan Marino for the most victories (25) in a QB's first 30 regular season starts. (Jackson is now 30-7 as a starter, becoming the fastest QB ever to reach 30 regular season wins.)

BEST RECORD BY A QB IN HIS FIRST 30 NFL STARTS (SINCE 1970 MERGER)

- Rk. Quarterback Record

- 3. Kurt Warner24-6

PASSING TOUCHDOWNS

RAVENS SINGLE-GAME HISTORY

QB/Date/Opponent	TDs
Lamar Jackson, 12/12/19 vs. NYJ	5
Lamar Jackson, 11/25/19 at LAR	5
Lamar Jackson, 9/8/19 at Mia	5
Joe Flacco, 10/12/14 at TB	5
Tony Banks, 9/10/00 vs. Jax	5

COMPLETION PERCENTAGE

RAVENS SINGLE-GAME HISTORY

QB/Date/Opponent	Pct.
Lamar Jackson, 11/10/19 at Cin	.88.2
Lamar Jackson, 9/8/19 at Mia	.85.0
Lamar Jackson, 9/13/20 vs. Cle	.80.0
Joe Flacco, 11/1/09 vs. Den	80.0

PASSER RATING

RAVENS SINGLE-GAME HISTORY

QB/Date/Opponent	Rate
Lamar Jackson, 11/10/19 at Cin	158.3
Lamar Jackson, 9/8/19 at Mia	158.3
Joe Flacco, 10/12/14 at TB	. 149.7

Jackson is the youngest QB in NFL history to produce a perfect passer rating. Incredibly, he's done it twice

CONSECUTIVE PASSES, NO INTS

RAVENS SINGLE-GAME HISTORY

 QB/Dates
 Passes

 Lamar Jackson, 11/25/18 -- 9/29/19
 248

 Lamar Jackson, 10/6/19 -- 12/8/19
 181

 Joe Flacco, 9/25/16 -- 10/23/16
 176

Lamar Jackson has produced eight-career games with at least 100 rushing yards, marking the second most by a QB in NFL history (Michael Vick - 10).

PASSING TOUCHDOWNS

RAVENS SINGLE-SEASON HISTORY

Rk.	Quarterback (Year)	TDs
1.	Lamar Jackson (2019)	
	Vinny Testaverde (1996)	
3.	Joe Flacco (2014)	27
	Lamar Jackson (2020)	
5.	Joe Flacco (2010)	25

PASSER RATING

RAVENS SINGLE-SEASON HISTORY

<u>Rk.</u>	Quarterback (Year)	Rate
1.	Lamar Jackson (2019)	113.3
2.	Lamar Jackson (2020)	99.3
	loe Flacco (2010)	

TO PASS PERCENTAGE

RAVENS SINGLE-SEASON HISTORY

<u>Rk.</u>	Quarterback (Year)	TD%
1.	Lamar Jackson (2019)	9.0
2.	Lamar Jackson (2020)	6.9
3.	Vinny Testaverde (1996)	6.0
4.	Tony Banks (1999)	5.3
	Trent Dilfer (2000)	5.3

JACKSON'S 2019 MVP CAMPAIGN

43 total touchdowns - 1st 36 passing touchdowns - 1st 9.0 passing touchdown pct. - 1st 6.9 rushing average - 1st 113.3 passer rating - 3rd 1,206 rushing yards - 6th Starting QB wins (13) - 1st (tied) Games with 5 TD passes (2) - 1st Games with 4+ TD passes (4) - 1st Games with 3+ TD passes (8) - 1st Perfect passer rating games (2) - 1st

PLAYER NOTES - JACKSON

100-YARD RUSHING GAMES (QBs / SINGLE-SEASON NFL HISTORY)

1.	Lamar Jackson (2019)	. 5
	Russell Wilson (2014).	
	Michael Vick (2006)	
	Michael Vick (2004)	. 3

CAREER 100-YARD RUSHING GAMES [QBs / NFL HISTORY]

1.	Michael Vick	.10
-		

- 2. Lamar Jackson
 8

 3. Russell Wilson
 4

 4. R. Cunningham, B. Douglass
 3
- D. McNabb, C. Newton & T. Rote

MOST CAREER GAMES W/ 5 TD PASSES & 85+ RUSHING YARDS [NFL HISTORY]

- 1. Lamar Jackson (2019)2
- 2. Cam Newton 1

Newton's "5/85" game came during his 2015 NFL MVP campaign, just as Jackson's did in 2019.

MOST GAMES WITH 5 TD PASSES (NFL SINGLE-SEASON HISTORY)

1.	Peyton Manning	(2004)*				4
----	-----------------------	---------	--	--	--	---

Lamar Jackson (2019)*	3
Cam Newton (2015)*	3
Drew Brees (2011)	
Tom Brady (2007)*	3
Daunte Culpepper (2004)	3
• • • • •	

*Won NFL MVP

MOST GAMES WITH 4+ TD PASSES (2019 SEASON)

1.	Lamar Jackson (Bal.)4
	Jimmy Garoppolo (SF)
	Daniel Jones (NYG)
	Jameis Winston (TB)

MOST GAMES WITH 3+ TD PASSES (2019 SEASON)

1.	Lamar Jackson (Bal.)
2.	Drew Brees (NO)
3.	Dak Prescott (Dal.)
4.	Patrick Mahomes (KC)
	Matthew Stafford (Det.)
	Deshaun Watson (Hou.)
	Jameis Winston (TB)

TOTAL TOUCHDOWNS (2019 SEASON)

PASSING TOUCHDOWNS (2019 SEASON)

- 1. Lamar Jackson (Bal.) 36
- 2. Jameis Winston (TB) 33
- 3. Russell Wilson (Sea.).....31

NFL PASSER RATING (2019 SEASON)

1.	Ryan Tannehill (Ten.)	117.5
2.	Drew Bres (NO)	116.3

3. Lamar Jackson (Bal.)113.3

MOST RUSHING YARDS (QUARTERBACKS / SINGLE-SEASON HISTORY)

1. Lamar Jackson (2019)		1,206
-------------------------	--	-------

- 2. Michael Vick (2006) 1,039
- 3. Lamar Jackson (2020) 1,005
- 5. Randall Cunningham (1990)......942

MOST GAMES WITH 2+ PASSING TDs AND 50+ RUSHING YARDS [SINCE 1970 MERGER]

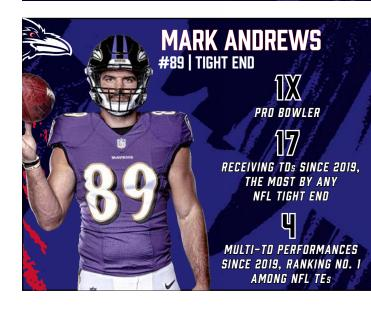
- ENTIRE CAREER -

Rk.	<u>Player</u>	2+/50+ GAMES	GP/GS
1.	Cam Newton		
2.	Randall Cunninghan	n20	161/135
	Michael Vick		143/115
4.	Steve Young		169/143
6.	Lamar Jackson		46/37

- FIRST THREE SEASONS -

Rk.	Player	2+/50+ GAMES	GP/GS
1.	Lamar Jackson	1 14	46/37
2.	Cam Newton		
3.	Kyler Murray		
	Russell Wilson.	б	
5.	Josh Allen		

PLAYER NOTES - ANDREWS



THE ANDREWS IMPACT

NFL RECEIVING LEADERS / TIGHT ENDS / SINCE 2019 **RECEIVING YARDS**

Rk.	Tight End	<u>Yards</u>
1.	Travis Kelce	2,645
2.	Darren Waller	2,341
3.	George Kittle	1,687
4.	Mark Andrews	.1,553
5.	Mike Gesicki	1,273
6.	Hunter Henry	1,265

RECEPTIONS

Rk.	Tight End	Receptions
1.	Travis Kelce	
2.	Darren Waller	197
3.	George Kittle	133
4.	Zach Ertz	124
5.	Mark Andrews	
	Austin Hooper	

RECEIVING TOUCHDOWNS

Rk.	Tight End	Touchdowns
1.	Mark Andrews	17
2.	Jared Cook	16
	Travis Kelce	16
4.	Darren Waller	12
	Robert Tonyan	12

20+ YARD RECEPTIONS

<u>Rk.</u>	Tight End	20+ Receptions
	Travis Kelce	
2.	Darren Waller	
3.	Mark Andrews	
4.	George Kittle	
	· · · · · ·	

ANDREWS TOP 3 IN TO CATCHES

Only three Ravens have ever posted at least 10 receiving TDs in a season, and that list includes TE Mark Andrews, whose 2019 Pro Bowl campaign was spectacular.

MOST RAVENS RECEIVING TOUCHDOWNS [SINGLE-SEASON HISTORY]

- Rk. Tight End **Receiving TDs**
- Michael Jackson (1996)14 1.
- 2.
- Mark Andrews (2019).....10 3.

ALL-TIME GREAT SEASON BY A RAVENS TE

TE Mark Andrews' 10 TD catches in 2019 ranked No. 1 by a tight end in Ravens single-season history, while his 852 receiving yards were second.

SINGLE-SEASON / RAVENS TIGHT END RECORDS

- MOST RECEIVING TDs
- MOST RECEIVING YARDS 1. Todd Heap (2005) 855
- 1. Mark Andrews (2019)....10
- 2. Mark Andrews (2019).. 852
- 2. Mark Andrews (2020).....7
- 3. Todd Heap (2002) 836 Todd Heap (2005)7 4. Shannon Sharpe (2001)811
 - Dennis Pitta (2012) 7

ANDREWS HAS EYES FOR THE END ZONE

TE Mark Andrews' 17 receiving TDs since 2019 tie for the NFL's eighth most. Eleven of Andrews' scores have come in the red zone, tied (Travis Kelce) for the most among TEs since 2019.

NFL RECEIVING TOUCHDOWNS / SINCE 2019

Rk.	<u>Player (Team)</u>	Receiving TDs
1.	Davante Adams (GB)	
2.	Tyreek Hill (KC)	
3.	Mike Evans (TB)	
4.	Adam Thielen (Min.)	
5.	A.J. Brown (Ten.)	
6.	Marvin Jones (Jax.)	18
	Tyler Lockett (Sea.)	18
8.	Mark Andrews (Bal.)	17
	D.K. Metcalf (Sea.)	17

ANDREWS' NOTES TO KNOW

• TE Mark Andrews has tallied four multi-TD games since 2019, ranking No 1 among all NFL TEs. In fact, no other TE has more than two such performances over that span.

• In 2020, Andrews became the first TE in Ravens history to produce multiple seasons (2019-20) with at least 700 receiving vards and 7 TDs.

• Since 2019, Andrews' 11 red zone TD receptions are tied with Travis Kelce for the most by an NFL TE.

• Andrews owns the two longest regular season receptions by a TE in Ravens history, registering a 68-yard catch at LAC (12/22/18) and a 74-yarder vs. Oak. (11/25/18).

PLAYER NOTES - DOBBINS

	J.K. DOBBINS #27 RUNNING BACK YARDS-PER-CARRY AVERA ALL-TIME RODKIE RBS [SINCE 1970 MERGER]	GE
AAVENS	Alvin Kamara (*17)	6.07
TO PARTE	J.K. Dobbins (*20)	6.01
	Maurice Jones-Drew (*06) 5.67	
	Thomas Rawls (*15) 5.65	12.
	Adrian Peterson ('07) 5.63	

RAVENS ROOKIE RECORD

RB J.K. Dobbins' scored 9 total TDs in 2020, marking a new Ravens franchise rookie record.

TOTAL TDs / ALL-TIME RAVENS ROOKIES

Rk.	Player (Year)	TDs
1.	J.K. Dobbins (2020)	. 9
2.	Marquise Brown (2019)	. 7
	Marlon Brown (2013)	. 7
	Torrey Smith (2011)	7

LEADING THE LEAGUE

In 2020, RB J.K. Dobbins led all NFL running backs in yardsper-carry average (6.01).

YARDS PER CARRY / NFL RBs IN 2020

Rk.	Player (Year)	YPC
	J.K. Dobbins (Bal.)	
	Nick Chubb (Cle.)	
3.	Aaron Jones (GB)	5.49
4.	Derrick Henry (Ten.)	5.36

QUICK HITS

- In 2020, RB J.K. Dobbins (805), QB Lamar Jackson (1,005) and RB Gus Edwards (723) each surpassed 700 rushing yards. In doing so, the 2020 Ravens joined the 2019 Ravens and 2011 Panthers as the only teams ever with three 700-yard rushers in an NFL season.
- Dobbins closed out the 2020 regular season with sixconsecutive performances of 50-plus rushing yards and a rushing TD, tying (Eric Dickerson in 1983 & Franco Harris in 1972) for the longest rookie streak of its kind since the 1970 NFL merger.
- Dobbins' 72-yard TD-scamper in the 38-3 win at Cin. (1/3/21) was the longest-ever rushing TD by a Ravens' rookie and the longest rushing TD by an NFL rookie since 2018 (three players).

2020 ROOKIE CLASS RANKINGS

Among NFL rookies in 2020, RB J.K. Dobbins ranked No. 3 in both rushing yards (805) and rushing TDs (9), while he was No. 1 in yards-per-carry average (6.01).

RUSHING YARDS / NFL ROOKIE RBs / 2020

Rk.	Player (Team)	<u>Yards</u>
1.	Jonathan Taylor (Ind.)	. 1,169
	James Robinson (Jax.)	
	J.K. Dobbins (Bal.)	

- 4. Clyde Edwards-Helaire (KC).....803

RUSHING TDs / NFL ROOKIE RBs / 2020

Rk. Player (Team)

- 5. James Robinson (Jax.).....7

RUSHING YPC AVERAGE / NFL ROOKIE RBs / 2020 [MIN. 100 RUSHES]

Rk.	Player (Team)	YPC
1.	J.K. Dobbins (Bal.)	6.01
2	Ionathan Taylor (Ind.)	E 0/

J.K.'S HISTORICAL 2020

In 2020, RB J.K. Dobbins became the first rookie and one of six running backs in NFL history to produce at least 800 rushing yards, 9 rushing TDs and 6.0 yards per carry in a season. The other five running backs are Adrian Peterson (2012), Barry Sanders (1997), Mercury Morris (1973), O.J. Simpson (1973) and Jim Brown (1963).



J.K. DOBBINS

MERCURY MORRIS



ADRIAN PETERSON

D.J. SIMPSON



TDs

BARRY SANDERS



Jim Brown

PLAYER NOTES - EDWARDS

He's a really physical, big back that has gotten better every year. He's very valuable to what we do, and it's not just limited to downhill runs. ... He's a very important piece for us."

Offensive Coordinator Greg Roman on RB Gus Edwards

2011

DeAngelo Williams ...836

Jonathan Stewart ... 761

Cam Newton706

THREE-HEADED MONSTER

The 2020 Ravens were the third team in NFL history (joining the 2019 Ravens & 2011 Panthers) to have three players (J.K. Dobbins, Gus Edwards and Lamar Jackson) each eclipse 700 rushing yards in a single season. They are also the first team in NFL history to have a trio each notch at least 700 rushing yards and 6 rushing TDs.

TEAMS WITH THREE 700-YARD RUSHERS (NFL HISTORY)





Lamar Jackson. . . 1,005 J.K. Dobbins. . . . 805 Gus Edwards . . . 723

Lamar Jackson. . . 1,206 Mark Ingram II. . . 1,018 Gus Edwards 711

LEADING THE LEAGUE

RB Gus Edwards has rushed for a first down on 30.9% of his carries during his three-year career (since 2018). That mark ranks No. 1 in the NFL among RBs (min. 300 rushing attempts) over that span.

RUSHING FIRST DOWN PCT. / NFL RBs / SINCE 2018 (MIN. 300 RUSHING ATTEMPTS)

Rk.	Player (Team)	1st Down %
1.	Gus Edwards (Bal.)	30.9
2.	Chris Carson (Sea.)	
3.	Marlon Mack (Ind.).	
4.	Alvin Kamara (NO)	
5.	Aaron Jones (GB)	26.0

DID YOU KNOW?

In the 24-21 win vs. Cin. (11/18/18), Edwards (115) and QB Lamar Jackson (119) became the first rookie RB-QB teammates to each rush for 100 yards in a game in NFL history.

BUILT FOR CONTACT

RB Gus Edwards has gained at least 5 yards on 39.6% of his carries during this career. Since entering the league in 2018, that mark ranks second among NFL RBs (min. 300 attempts).

PERCENTAGE OF RUSHES GAINING 5+ YARDS / SINCE 2018 [MIN. 300 RUSHING ATTEMPTS]

Rk.	Player (Team)	Pct.
	Derrick Henry (Ten.)	
2.	Gus Edwards (Bal.)	
3.	Alvin Kamara (NO)	38.9
4.	Aaron Jones (GB)	38.8
5.	Miles Sanders (Phi.)	38.5

UNDRAFTED, UNBOTHERED

RB Gus Edwards is one of only five undrafted RBs in NFL history to average over 5.0 yards per carry. His career 5.2 yards-per-carry clip ranks No. 2 all time among undrafted RBs (min. 100 rushing attempts).

RUSHING YARDS PER ATTEMPT / UNDRAFTED NFL RBs (MIN. 100 RUSHING ATTEMPTS)

<u>Rk.</u>	Player (Team)	Yards Per Attempt
1.	Raheem Mostert (Mia., Bal., Cle., Chi., S	SF) 5.64
2.	Gus Edwards (Bal.)	
3.	Mercury Morris (Mia., SD.)	5.15
4.	Selvin Young (Den.)	5.13
	Jalen Richard (LV)	

GUS NOTCHING RECORDS

RB Gus Edwards is one of only two players in league history to start their career with three-straight seasons of 700-plus rushing yards and at least 5 yards per carry, along with Cleveland Browns All-Pro RB Nick Chubb.



Year	Rushing Yards	YPC
2020	723	5.0
2019	711	5.4
2018	718	5.2

Year	Rushing Yards	YPC
2020	1,067	5.6
2019	1,494	5.0
2018	996	5.2

21

PLAYER NOTES - BROWN



DID YOU KINOW?

With 101 receiving yards in the 2020 season-opening win vs. Cle. (9/13/20) and 147 receiving yards in the 2019 season-opening win at Mia. (9/18/19), Brown became the fifth player in NFL history, and first since Louis Lipps (1984-85), with at least 100 receiving yards on Kickoff Weekend during both his rookie and second season.

HOLLYWOOD LIGHTS

WR Marguise Brown has found the end zone on a number of occasions since being drafted in 2019. Among WRs chosen in the 2019 NFL Draft, his 15 receiving TDs since rank third most in the league. Brown posted 8 receiving TDs in 2020.

NFL RECEIVING TDs SINCE 2019 / 2019 DRAFTED WRS

- Rk. Player (Team) **Receiving TDs**
- 1.
- 2.
- 3. Marguise Brown (Bal.) 15
- Diontae Johnson (Pit.) 12 4.

ROOKIE BROWN WAS A TO MACHINE

WR Marguise Brown posted 7 TD receptions in 2019, a mark that tied for third among all NFL rookies and now ties for second on the Ravens' rookie single-season total TDs record list.

RECEIVING TDs (NFL ROOKIES / 2019)

- Darius Slayton (NYG) 8
- 3. Marguise Brown (Bal.)...7 Terry McLaurin (Was.)7 D.K. Metcalf (Sea.)....7
- **RAVENS TOTAL TDs** (ROOKIES / SINGLE SEASON)
- 1. J.K. Dobbins (2020) 9
- 2. Marguise Brown (2019)..7
- Marlon Brown (2013) 7
- Torrey Smith (2011) 7
- 5. Jamal Lewis (2000) 6

Travis Kelce (KC)

D.K. Metcalf (Sea.)

Calvin Ridlev (Atl.)

2020 SEASON MARKS

In 2020, Marguise Brown finished with 769 receiving vards and 8 receiving TDs, while averaging 13.26 yards per reception. He was one of 10 NFL players to notch at least 700 receiving yards, 8 receiving TDs and 13 yards per reception in 2020.

THE OTHER NINE PLAYERS TO NOTCH AT LEAST 700 RECEIVING YARDS. 8 RECEIVING TDs AND 13 YARDS PER RECEPTION IN 2020:

- Nelson Agholor (LV) Mike Evans (TB)
- A.J. Brown (Ten.)
- Will Fuller (Hou.)
- Chase Claypool (Pit.) Tvreek Hill (KC)

TERRY GLENN **5** GAMES



POSTSEASON PROWESS

WR Marguise Brown is one of nine players in NFL history to eclipse 300 postseason receiving yards in his first two NFL seasons, Remarkably, he's accomplished this feat while

appearing in three playoff contests, tied for the least among the group. His career playoff total of 322 receiving yards

PLAYERS WITH AT LEAST 300 POSTSEASON

RECEIVING YARDS THROUGH FIRST TWO SEASONS

T.Y. HILTON

3 GAMES

Rob Gronkowski

4 GAMES

393

323

315

ranks sixth all time among players through Year Two.

463

324

RANDY MOSS

4 GAMES

Torrey Smith

6 GAMES

ALVIN HARPER **5** GAMES



MARQUISE BROWN **3** GAMES



Julio Jones **3** GAMES

POSTSEASON: 85-YARD MINIMUM

In his first three postseason contests, Marguise Brown totaled 126 receiving yards, 109 receiving yards and 86 receiving yards, respectively. He joins Larry Fitzgerald and Michael Thomas as the only players since the 1970 merger to eclipse 85 receiving yards in each of their first three postseason contests.

PLAYERS WITH AT LEAST 85 RECEIVING YARDS IN EACH OF THEIR FIRST THREE PLAYOFF CONTESTS



MICHAEL THOMAS 1/7/18 vs. Car.....131 1/14/18 at Min. ... 85 1/13/19 vs. Phi....171



LARRY FITZGERALD

1/3/09 vs. Atl.....101

1/10/09 at Car.166

1/18/09 vs. Phi....152

MAROUISE BROWN 1/11/20 vs. Ten. . . 126 1/10/21 at Ten. ... 109 1/16/21 at Buf.... 87

2021 BALTIMORE RAVENS

PLAYER NOTES - CAMPBELL



DURABILITY ON DISPLAY

DE Calais Campbell has played in 198 games, with 180 starts. He ranks first in both categories among active D-linemen.

MOST GAMES PLAYED / ACTIVE NFL DEFENSIVE LINEMEN

Rk.	Player (Teams)	GP (GS)
1.	Calais Campbell (Ari./Jax./Bal.)	198 (180)
2.	Ndamukong Suh (Det./Mia./LAR/TB)	174 (174)
3.	Tyson Alualu (Jax./Pit.)	172 (109)
4.	Jerry Hughes (Ind./Buf.)	167 (118)
5.	Carlos Dunlap (Cin./Sea.).	163 (121)

MULTI-SACK GAMES

DE Calais Campbell has posted nine multi-sack games since 2017, ranking as the NFL's eighth most.

MOST MULTI-SACK GAMES SINCE 2017 **[ACTIVE NFL DEFENDERS]**

Rk.	Player (Team)	Games
1.	Aaron Donald (LAR)	17
2.	Cameron Jordan (NO)	14
3.	T.J. Watt (Pit.)	12
4.	Yannick Ngakoue (LV)	
	Myles Garrett (Cle.)	
	Chandler Jones (Ari.)	
7.	Ryan Kerrigan (Phi.)	10
8.	Calais Campbell (Bal.)	
	Joey Bosa (LAC)	
	Chris Jones (KC)	
	Za'Darius Smith (GB)	

BATTING IT DOWN

- DE Calais Campbell's 6 PD in 2020 tied (Jason Pierre-Paul) for the NFL's third most by a D-lineman.
- Campbell is one of five active D-linemen with more than 50-career PD (Carlos Dunlap, 62; J.J. Watt, 61; Jason Pierre-Paul, 57; Calais Campbell, 54; Cameron Jordan, 50).

ACTIVE SACKS LEADERS

DE Calais Campbell's 92 career sacks are the seventh most among active NFL defenders.

MOST SACKS / ACTIVE NFL DEFENDERS

Rk.	Player (Team)	Sacks
1.	Von Miller (Den.)	106.0
2.	J.J. Watt (Ari.)	101.0
3.	Justin Houston (Bal.)	97.5
4.	Chandler Jones (Ari.)	97.0
5.	Ryan Kerrigan (Phi.)	95.5
	Cameron Jordan (NO)	
	Calais Camphell (Bal.)	

FOUR-SACK SEASONS

DE Calais Campbell has posted at least 4 sacks in 12-consecutive seasons (2009-20), marking the NFL's longest active streak of consecutive 4-plus sack seasons.

CONSECUTIVE SEASONS WITH AT LEAST 4.0 SACKS [ACTIVE STREAKS]

Rk.	Player (Team)	Seasons
1.	Calais Campbell (Bal.)	12 (2009-20)
2.	Carlos Dunlap (Sea.)	11 (2010-20)
3.	Ryan Kerrigan (Phi.)	10 (2011-20)
	Justin Houston (Bal.)	10 (2011-20)
	Everson Griffen (Det.)	10 (2011-20)

PICTURE THIS

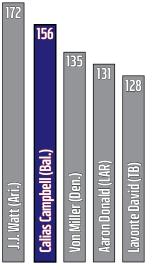
DE Calais Campbell is one of four NFL defenders since 2000 to register at least 700 tackles and 85 sacks.

SINCE 2000 / PLAYERS WITH **AT LEAST 700 TACKLES** 8 85 SACKS



Since being drafted in 2008, **DE Calais Campbell's 156** tackles for loss rank second in the NFL, trailing only Arizona DE J.J. Watt's 172 TFL during that span.

MOST TACKLES FOR LOSS / ACTIVE NFL DEFENDERS



PLAYER NOTES - HUMPHREY

MARLON HUM #44 cornerback	PHREY
PRO BOWLER	
1 IX FIRST-TEAM	ALL-PRO
MOST FORCED FUME NFL DEFENDERS / 2020	
Marlon Humphrey (Bal.)	8
Haason Reddick (Ari.)	ô de la compañía de la
11 Players Tied 4	

PERFECTING THE PUNCH-OUT

CB Marlon Humphrey's 8 forced fumbles in 2020 were the second most by a DB in NFL history (records kept since 2000).

MOST FORCED FUMBLES / DEFENSIVE BACKS NFL SINGLE-SEASON HISTORY (RECORDS KEPT SINCE 2000)

<u>Rk.</u>	Player (Year)	FFs
1.	Charles Tillman (2012)	10
2.	Marlon Humphrey (2020)	8
	Chris Harris (2007)	8
4.	Oshiomogho Atogwe (2008)	6
	Brian Dawkins (2008)	6
	Roman Harper (2010)	6
	Charles Tillman (2009)	

FRUIT PUNCH & JUICE MAN

Since CB Marlon Humphrey entered the league in 2017, he and teammate CB Marcus Peters are the only NFL defenders to produce at least 40 PD, 8 INTs, 8 FFs and 3 FRs.



BALTIMORE DEFENDERS SINCE 2019

INTERCEPTIONS / SINCE 2019

Rk.	Player	INTs
1.	Marcus Peters	7

- 2. Marlon Humphrey4
- 3. Tyus Bowser.....3

PASSES DEFENSED / SINCE 2019

PN

FFs

<u>Rk. Player</u>

- 1. Marlon Humphrey25
- 2. Marcus Peters19
- 3. Chuck Clark13

FORCED FUMBLES / SINCE 2019

<u>Rk. Player</u>

- Marcus Peters 4

MARLON MAKES PLAYS

• In 2020, CB Marlon Humphrey led the NFL with 8 FFs (also standing as a Ravens' single-season record), en route to his second Pro Bowl nod.

• In 2020, Humphrey was one of only two NFL defenders (Jason Pierre-Paul) to record at least 2 sacks (2.5), 4 FFs (8) and 6 PD (8). He also became the first DB to register at least 8 FFs and a sack in NFL single-season history (records kept since 2000).

• Baltimore has never lost a game (11-0) when Humphrey records a takeaway.

• Humphrey's 11 defensive forced fumbles are tied with Oshiomogho Atogwe (2005-08) for the most by a defensive back in his first four seasons in NFL History (records kept since 2000).

• Humphrey's 70-yard FR-TD vs. NE in Week 9 of the 2019 season is the longest FR return in Ravens franchise history.

MARLON THE MAGNET

Since 2018, CB Marlon Humphrey's 40 passes defensed tie for eighth most among all NFL defensive backs.

NFL PASSES DEFENSED / DEFENSIVE BACKS / SINCE 2018

<u>Rk.</u>	Player (Team)	PD
1.	James Bradberry (NYG)	45
2.	Stephon Gilmore (NE)	43
	Janoris Jenkins (Ten.)	43
4.	Jaire Alexander (GB)	. 41
	Carlton Davis (TB)	41
	Kyle Fuller (Den.)	41
	Joe Haden (Pit.)	. 41
8.	Marlon Humphrey (Bal.)	. 40
	Denzel Ward (Cle.)	40

PLAYER NOTES - PETERS



FIRST LINE OF PASS DEFENSE

Since being drafted in 2015, CB Marcus Peters' 85 PD tie for the NFL's second most among active defenders.

	Darius Slay	33
535	Marcus Peters	86
	Janoris Jenkins	86
\geq \checkmark	Stephon Gilmore	82

FAST FACTS

- CB Marcus Peters was the only NFL defender in 2020 to have at least 4 INTs and 4 FFs. He also tallied 2 FRs.
- In 91 career games, CB Marcus Peters has registered 31 INTs, 10 FFs and 8 FRs. He's one of 11 players in NFL history to reach those marks and the only one to do so in his first six NFL seasons.
- Peters' 6 INT-TDs tie Hall of Famer Deion Sanders for the second most by a player in his first six seasons since the 1970 merger. Only CB Janoris Jenkins (7) had more.
- Peters' 3-career postseason INTs are tied (Sean Murphy-Bunting & Duron Harmon) for the NFL's most since he entered the league in 2015.

NOSE FOR THE END ZONE

CB Marcus Peters' 7-career defensive TDs (6 INTs & 1 FR) rank as the NFL's most since he entered the league in 2015.

MOST DEFENSIVE TDs / SINCE 2015 / ACTIVE PLAYERS

<u>Rk.</u>	Player (Team)	D-TDs
1.	Marcus Peters (Bal.)	7
2.	Eddie Jackson (Chi.)	6
	Deion Jones (Atl.).	
	Four Players	

PICK ARTIST

Since entering the league in 2015, three-time Pro Bowl CB Marcus Peters has registered NFL highs in INTs (31), INT-TDs (6) and INT return yards (814).

MOST INTERCEPTIONS / SINCE 2015 / ACTIVE PLAYERS

Rk.	Play	ver (Team)	INT

- 1. Marcus Peters (Bal.)31
- 2. Xavien Howard (Mia.)..... 22
- 3. Tyrann Mathieu (KC)..... 20

MOST INT-TD RETURNS / SINCE 2015 / ACTIVE PLAYERS

Rk.	Player (Tean	n) INT-TDs

1.	Marcus Peters (Bal.)	
2.	Deion Jones (Atl.)	i

MOST INT RETURN YARDS / SINCE 2015 / ACTIVE PLAYERS

Rk.	Player	(Team)	INT Yards
KK.	Player	<u>leam)</u>	IN I Yarus

- 3. Stephon Gilmore (NE)368

TAKEAWAY MACHINE

Since entering the league in 2015, Peters' 39 takeaways stand as an NFL high, with 31 coming by way of INTs.

MOST TAKEAWAYS BY A DEFENDER / SINCE 2015

Rk.	Player (Team)	TA (INTs)		
1.	Marcus Peters (Bal.)	39 (31)		
2.	Xavien Howard (Mia.)	23 (22)		
	Harrison Smith (Min.)	23 (18)		
4.	Stephon Gilmore (NE)	21 (19)		
	Tyrann Mathieu (KC)	21 (20)		
	Jordan Poyer (Buf.)	21 (15)		

"MARCUS PETERS IS ONE OF THE SMARTEST CORNERS I'VE EVER SEEN PLAY THE GAME."

- RAVENS D.C. DON MARTINDALE



MARCUS PETERS 31

XAVIEN HOWARD

TYRANN MATHIEU **20**

PLAYER NOTES - HOUSTON



HOUSTON... IS A PROBLEM!

MOST SACKS / SINCE 2011

Rk.	Player	Sacks
1.	Von Miller	106.0
2.	J.J. Watt	101.0
3.	Justin Houston	97.5
4.	Chandler Jones	97.0
5.	Ryan Kerrigan	95.5

MOST MULTI-SACK GAMES / SINCE 2011

Rk.	Player	Games
1.	J.J. Watt	31
2.	Justin Houston	25
3.	Chandler Jones	24
	Von Miller	24
5.	Jason Pierre-Paul	22
	Cameron Jordan	22
	Aaron Darnold	22

MOST TACKLES FOR LOSS / ACTIVE PLAYERS / SINCE 2011

Rk.	Player	TFL
	J.J. Ŵatt	
2.	Von Miller	. 135
3.	Calais Campbell	. 133
4.	Aaron Donald	131
5.	Lavonte David	. 129
6.	Cameron Jordan	. 125
7.	Justin Houston	. 117
	Ryan Kerrigan	117
9.	Jason Pierre-Paul	
10.	Ndamukong Suh	110

MOST CONSECUTIVE SEASONS WITH AT LEAST 8 SACKS **ACTIVE STREAK NFL STREAKS**

	Player	<u>Seasons</u>
1.	Aaron Donald	7
2.	Khalil Mack	6
3.	Yannick Ngakoue	5
4.	Justin Houston	4
	Jason Pierre-Paul	4

2014 PASS RUSH DOMINANCE

The 2014 campaign was a historic output for OLB Justin Houston. As a memebr of the Kansas City Chiefs, Houston racked up a staggering 22 sacks in 16 starts, ranking as the second-highest single-season sack total in NFL history. Houston also set career highs in tackles (69) and forced fumbles (4), while his 23 TFL tied for 10th most in league history.







MICHAEL STRAHAN 22.5

22.0

Justin Houston 22.0

JARED ALLEN 22.0





Reggie White 21.0

CHRIS DOLEMAN MARK GASTINEAU 21.0

NFL SACKS LEADERS / ACTIVE DEFENDERS

un e a m

<u>Rk.</u>	Player (Team)	Sacks
1.	Von Miller (Den.)	106.0
2.	J.J. Watt (Ari.)	101.0
3.	Justin Houston (Bal.)	97.5
4.	Chandler Jones (Ari.)	
5.	Ryan Kerrigan (Phi.)	
6.	Cameron Jordan (NO)	
7.	Calais Campbell (Bal.)	
8.	Jason Pierre-Paul (TB)	
9.	Carlos Dunlap II (Sea.)	
10.	Aaron Donald (LAR)	
11.	Robert Quinn (Chi.)	
12.	Khalil Mack (Chi.)	
13.	Ndamukong Suh (TB)	64.5

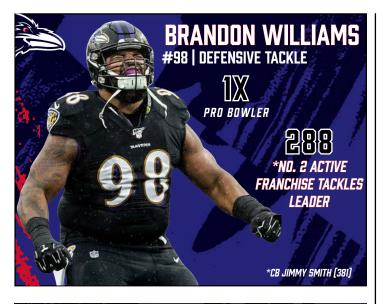
HOUSTON NOTES TO KNOW

Houston's additional accolades include: Art Rooney Sportsmanship Award Finalist (2020), Kansas City Chiefs Ed Block Courage Award (2016) and Deacon Jones Award (2014).

• Since entering the league in 2011, Houston has posted four safeties, tying for the most in NFL history (Doug English & Ted Hendricks - 4).

• Houston is only 2.5 sacks away from 100 career sacks, which will make him the 36th player in league history to reach the coveted century mark.

PLAYER NOTES - WILLIAMS & QUEEN



WILLIAMS ANCHORS RUN "D"

Pro Bowl DT Brandon Williams is one of the NFL's top D-linemen, helping Baltimore regularly produce a stout run defense. Since 2014, when Williams became a full-time starter, Baltimore has been especially strong vs. opposing ground games.

FEWEST RUSHING YARDS ALLOWED PER GAME / SINCE 2014

	Baltimore Ravens	<i>96.8</i>
	Seattle Seahawks	<i>99.5</i>
Steelers	Pittsburgh Steelers	102.1
(JETS)	New York Jets	102.6
	Tampa Bay Buccaneers	103.9

LOWEST RUSHING AVG. ALLOWED PER CARRY / SINCE 2014

(JEZS)	New York Jets 3	.88
`\`	Tampa Bay Buccaneers	3.95
	Baltimore Ravens	4.01
	Seattle Seahawks	4.01
	Denver Broncos	4.03

BALTIMORE'S BEST DTS

MOST TACKLES BY RAVENS INTERIOR D-LINEMEN

- Tackles **Years Rk.** Player
- 1.
- 2. Brandon Williams ... 2882013-present 3.

MOST TACKLES FOR LOSS BY RAVENS INTERIOR D-LINEMEN

Rk.	Player	TFL	Years

1.	Haloti Ngata	43	2006-14
-	V II C	20	2001 10

- 3. Brandon Williams 29 2013-present
- (TFL became an official stat beginning in 2001.)

2020 FIRST-ROUND LINEBACKERS

In 2020, Ravens rookie ILB Patrick Queen and Panthers S Jeremy Chinn were the NFL's only rookie defenders with at least 100 tackles, 1 TFL, 1 sack, 1 INT, 1 FF, 1 FR and 1 TD. Below are the five LBs who were selected in 2020's first round.

2020 FIRST-ROUND NFL LINEBACKERS STATISTICS

<u> Player (Pick / Team)</u>	GP/GS	TT	TFL	S	INTs	FFs	FRs	<u>TDs</u>
Patrick Queen (28/Bal.)	16-16	105	9	3.0	1	2	2	1
Kenneth Murray (23/LAC)	16-16	107	5	1.0	0	0	0	0
Jordyn Brooks (27/Sea.)	14-6	57	2	0.0	0	0	0	0
Isaiah Simmons (8/Ari.)	16-7	46	4	2.0	1	1	1	0
K'Lavon Chaisson (20/Jax.)	16-3	19	3	1.0	0	0	0	0

OUEEN. MURRAY AND SIMMONS (BELOW) WERE NAMED TO THE PFWA ALL-ROOKIE TEAM (2020)







PATRICK QUEEN

ISAIAH SIMMONS KENNETH MURRAY

THE KING OF QUEENS IN 2020

- In Week 5 vs. Cincinnati, ILB Patrick Queen posted a stripsack and then recovered the ball. Queen became the second Ravens rookie to record a sack, FF and FR in a game, joining OLB Terrell Suggs, who accomplished the feat three times during his 2003 Defensive ROY campaign.
- In the Cincy game, Queen also had a 53-yard FR-TD, which is the fifth-longest FR-TD in Ravens history (sixth-longest overall). His performance earned him AFC Defensive Player of the Week honors for Week 5.
- Queen became the second NFL defender since 1987 to post 9-plus tackles, at least 2 FRs, 1 sack and 1 defensive TD in a game. Former Texans ILB Demeco Ryans was the other.



PLAYER NOTES - WATKINS & BOWSER

3.



SAMMY WATKINS #14 | WIDE RECEIVER

"SAMMY IS A GEM. HE'S A GREAT PLAYER AND A GREAT PERSON. SAMMY, TO ME, IS ONE OF THE BEST RECEIVERS IN THE NFL - PERIOD. HE'S A MUCH MORE SEASONED PLAYER THAN I KNEW HIM IN HIS SECOND YEAR. EVERY DAY WITH HIM IS A GREAT DAY"

- Offensive Coordinator Greg Roman on WR Sammy Watkins

PLAYOFF SAMMY

WR Sammy Watkins' 19.23 postseason vards-per-reception average ranks No. 9 all time and second among active players (min. 20 catches). Since 2017, when Watkins made his postseason debut, that mark stands No. 1 in the NFL.



"YAC" ATTACK

Since WR Sammy Watkins entered the league in 2014, his 14.53 yards per reception mark ranks No. 7 in the NFL among players with at least 300 receptions.

YARDS PER RECEPTION / SINCE 2014 [MIN. 300 RECEPTIONS]

Rk.	Player	YPC
1.	T.Y. Hilton	
2.	Mike Evans	15.54
3.	Rob Gronkowski	
4.	Julio Jones	15.07
5.	John Brown	14.84
6.	Tyreek Hill	14.65
7.	Sammy Watkins	14.53

BOWSER A BACKFIELD DISTURBANCE

OLB Tyus Bowser has posted 10.5 sacks since he entered the league in 2017, ranking as Baltimore's fourth most. Bowser also owns the fourth-most QB hits (29) over the past five seasons.

RAVENS SACKS [SINCE 2017]

- Matthew Judon...... 30.5 1.
- 2. Terrell Suggs 18 Za'Darius Smith12
- **RAVENS OB HITS (SINCE 2017)** 1. Matthew Judon92
- 3. Terrell Suggs35
- 4. Tyus Bowser 29
- 4. Tyus Bowser...... 10.5

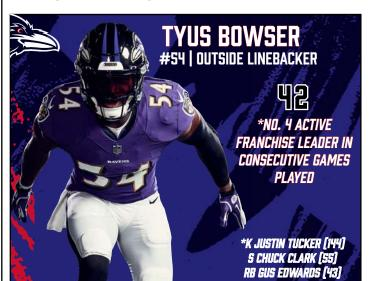
RAVENS ACTIVE TACKLES LEADERS / LINEBACKERS PATRICK OUEEN L.J. FORT **TYUS BOWSER** 105 72 **68**

BOWSER IS BALLING

OLB Tyus Bowser dropped into coverage on 35% of his pass snaps in 2020, the second-highest rate among NFL edge defenders (min. 250 pass snaps). Bowser's 4 career INTs currently rank fifth all time in franchise history at the LB position.

MOST INTERCEPTIONS BY A RAVENS LINEBACKER

<u>Rk.</u>	Player (Years)	INTs
	Ray Lewis (1996-2012)	
2.	C.J. Mosley (2014-18)	9
	Adalius Thomas (2000-06)	
4.	Daryl Smith (2013-15)	5
5.	Tyus Bowser (2017-present)	4



PLAYER NOTES - TUCKER



TUCKER RANKS NO. 1 ALL TIME

K Justin Tucker, the most accurate kicker ever, owns a 90.7% success mark. In 2020, for the fifth-consecutive season, he scored at least 130 points. The five 130-point outputs by Tucker tie an NFL record of consecutive seasons scoring 130-plus points (Stephen Gostkowski, 2011-15, & David Akers, 2008-12).

BEST CAREER FIELD GOAL PERCENTAGE (NFL HISTORY / MIN. 100 ATTEMPTS)

Rk.	Player (Team)	FGM - FGA	Pct.
1	luctin Tuckor (Pol.)	201 221	00.7

•	JUSTIII INCKEI (Dal.)	····£71-3£1 ····· 70.1
2.	Harrison Butker (KC)	

TUCKER HITS THE MARK

Since entering the league in 2012, K Justin Tucker ranks at or near the top of several NFL kicking categories:



TUCK'S CHART TALK

MOST FIELD GOALS MADE / SINCE 2012

- 5. Stephen Hauschka (retired)223

MOST POINTS SCORED / SINCE 2012

Rk.	Player (Team)	Points
1.	Justin Tucker (Bal.)	1,223
2.	Stephen Gostkowski (FA)	1,163
3.	Matt Prater (Ari.)	

- 4. Mason Crosby (GB).....1,033
- 5. Greg Zuerlein (Dal.) 1,022

BEST FIELD GOAL PERCENTAGE ROOKIES / NFL HISTORY

Rk.	Player (Year)	FGM - FGA	Pct.
1.	Michael Badgley (2018).	15-16	93.8
	Blair Walsh (2012)		
	Justin Tucker (2012)		00.0

- 3. Justin Tucker (2012)..... 30-33...... 90.9
- 5. Jason Sanders (2018)......18-2090.0

BEST FIELD GOAL PERCENTAGE

RAVENS SINGLE-SEASON HISTORY (MIN. 16 ATT.)

		-	-
Rk.	Player (Year)	FGM - FGA	Pct.
1.	Justin Tucker (2016) .	38-39	97.4
2.	Justin Tucker (2019) .	28-29	96.6
3.	Matt Stover (2006)	28-30	
4.	Justin Tucker (2013)		92.7
5.	Justin Tucker (2017)	34-37	91.9

CONSECUTIVE FIELD GOALS MADE / ALL-TIME STREAKS

		INLAN
<u>Rk.</u>	Player (Team)	FGM
	Adam Vinatieri (2015-16)	
2.	Mike Vanderjagt (2002-04)	42
3.	Gary Anderson (1997-98)	40
4.	Matt Stover (2005-06)	36
5.	Justin Tucker (2015-16)	35
	Adam Vinatieri (2013-14)	35

16 GAME-WINNING FIELD GOALS

2020: Week 14 at Cle., 55 yds
2019: Week 13 vs. SF, 49 yds
2019: Week 5 at Pit., 46 yds OT
2018: Week 11 vs. Cin., 24 yds
2016: Week 3 at Jax., 53 yds
2016: Week 2 at Cle., 49 yds
2015: Week 11 vs. STL, 47 yds
2015: Week 8 vs. SD, 39 yds

- 2015: Week 4 at Pit., 52 yds OT
- 2014: Week 3 at Cle., 32 yds
- 2013: Week 15 at Det., 61 yds
- 2013: Week 10 vs. Cin., 46 yds OT
- 2013: Week 5 at Mia., 44 yds
- 2012: Div. at Den., 47 yds 20T
- 2012: Week 12 at SD, 38 yds OT
- 2012: Week 3 vs. NE, 27 yds

PLAYER NOTES - TUCKER

TUCKER TIDBITS

• Since PATs were moved back to the 15-yard line in 2015, Tucker (240-of-244) has produced the NFL's second-best PAT percentage (98.4). Brett Maher's 68-of-69 ranks first (98.6).

• Tucker's 92.2 career FG% when kicking on grass (177-of-192) ranks as the NFL's best of all time. His 94.7 career FG% in the second half/OT (142-of-150) also ranks as the NFL's best such mark of all time.

• Tucker is a seven-time AFC Special Teams Player of the Month. He has also earned a team-record 11 AFC ST Player of the Week honors.

• Tucker's 6 FGs on 12/16/13 at Det. set a team record and a single-game NFL high in 2013. He became the first kicker ever to connect from the 20-, 30-, 40-, 50- & 60-yard range in a game.

PLAYER OF THE MONTH AWARDS

PLAYER OF THE MONTH AWARDS / SINCE AWARD INCEPTION

Rk.	Player	No.
1.	Tom Brady	11
2.	Peyton Manning	8
	Aaron Rodgers	
4.	Justin Tucker	
5.	Brett Favre	6
	Barry Sanders	6
	Bruce Smith	
	J.J. Watt	6
	Steve Young	6

FAST & FURIDUS

Since entering the league in 2012, K Justin Tucker has reached several marks faster than any other player in NFL history:



YEAR 10: MILESTONES IN THE MAKING

• K Justin Tucker needs 107 points to tie Stephen Gostkowski (1,330 points) for the most points scored through a player's first 10 seasons in NFL history.

Tucker also:

• Needs 12 more FGAs to tie Jason Elam (333 FGAs) for the most through a kicker's first 10 seasons in NFL history. Tucker's 291 FGM are already an NFL record through a kicker's first 10 seasons.

• Needs five games with multiple FGM to tie Stephen Gostkowski (95 games) for the most such performances through a player's first 10 seasons in NFL history.

CLUB 30

In 2018, K Justin Tucker became the first kicker in NFL history to produce six seasons with 30-or-more FGs made.

MOST SEASONS WITH 30-PLUS FIELD GOALS MADE (NFL HISTORY)

<u>Rk.</u>	Player	<u>Seasons</u>
1.	Justin Tucker	6
2.	David Akers	5
	John Carney	5
	Robbie Gould	5

2016: THE BEST SEASON EVER?

• In 2016, All-Pro K Justin Tucker connected on 38-of-39 FGAs (lone miss was a block), posting the then-fifth-best pct. (97.4) in NFL single-season history. In addition to making 35-straight FGs at one point (tied for fifth-best streak ever), here are facts about his season, arguably the best ever by a kicker:

• Tucker's 38 FGs made ranked No. 1 in the NFL. He was also 27-of-27 on PATs. An NFL single-season record 24 of Tucker's 38 FGs made in 2016 came from 40 yards or beyond.

• Tucker's 10 FGs of 50-plus yards are a Ravens' single-season record. They tie (Blair Walsh, 2012 & Brandon McManus, 2020) for the most in NFL history. (Tucker was a perfect 10-for-10 from 50 yards and out during the 2016 season.)

• Tucker's 141 points ranked second in the league only behind Atlanta's Matt Bryant (158).

• In Week 12 of 2016 vs. Cincy, Tucker became just the ninth kicker (12 have now done it) in league history to make 3 FGs of 50-plus yards in a single game (52, 57 & 54). He is also the first kicker in NFL history to make 3 FGs of 50-plus yards in the first half of a game. (These feats earned him AFC ST POW honors.)

BEST FIELD GOAL PERCENTAGE / NFL SINGLE-SEASON HISTORY

Rk.	Player (Year)	FGM - FGA	Pct.
1.	Gary Anderson (1998)		
	Mason Crosby (2020)	16-16	100.0
	Jason Myers (2020)	16-16	100.0
	Mike Vanderjagt (2003)	37-37	100.0
	Jeff Wilkins (2000)		
	Tony Zendejas (1991)		
-	1 (1 T 1 (2016)		07.4

7. Justin Tucker (2016)..... 38-39 97.4



PLAYER NOTES - KOCH

#4 PUN **No **No new he' wh *Nope	KOCH TER PRO BOWLER & SECOND-TEAM ALL-PRO matter what, this guy is ver satisfied about what is done in practice. Even en he has a great day in practice, he'll tell you: e, it wasn't good enough.''' linator Chris Horton on P Sam Koch	RAVENS ALL-TIME LEADERP Sam Koch owns a 45.3 career gross average and 39.7 careernet, both marks that rank first in Ravens history. In 2014, heposted a career-high and team-record 47.4-yard gross (matchedagain in 2018) and 43.3-yard net average.CAREER GROSS AVERAGE [RAVENS HISTORY]Rk. PlayerAverage1. Sam Koch45.32. Greg Montgomery43.23. Dave Zastudil41.6PINNING 'EM DEEPDating back to 2006, when he entered the NFL, P Sam Koch'sAUTING 'EM DEEPDating back to 2006, when he entered the NFL, P Sam Koch'sNFL PUNTS INSIDE THE 20 / SINCE 2006
SAM IN T P Sam Koch is the Ravens' all-time (427). In 2017, he posted a franchi 20, which ranked as the NFL's mos MOST PUNTS IN	e leader in punts inside the 20 se-record 40 boots inside the st.	Rk. Player (Team) Inside the 20 1. Dustin Colquitt (FA)
RAVENS HISTORY	RAVENS SINGLE SEASON	RAVENS IRONMEN
Rk. PlayerInside 201. Sam Koch4272. Kyle Richardson1283. Dave Zastudil89*In 2017, Koch's 40 punts inside th	Rk. Player (Year) Inside 20 1. Sam Koch (2017)*	RAVENS CONSECUTIVE GAMES PLAYED ALL-TIME STREAKSRk. PlayerGamesYears1. Sam Koch
KOCH DOMINAT	ED IN 2017	BALTIMORE RAVENS MOST ALL-TIME GAMES PLAYED
No punter in 2017 was more do deep in their own territory than P PUNTS INSIDE 20 [NFL RANK] [NFL RANK]	Sam Koch. SIDE ID PUNTS INSIDE S	Rk. Player Games Years 1. Sam Koch. 239. 2006-present 2. Terrell Suggs. 229 2003-18 3. Ray Lewis 228 1996-2012 4. Matt Stover. 207. 1996-2008 5. Jonathan Ogden 177. 1996-2007 Marshal Yanda. 177. 2007-19
Sam Koch40Sam KochChris Jones34Marquette KirTwo Players33Three Players	ıg14 Sam Koch5	ESPN'S KEVIN SEIFERT ON SAM KOCH'S ARSENAL OF PUNTS: "Some are designed to hook toward the sideline with

"Some are designed to hook toward the sideline with maximum hang time. Others use an intentionally low trajectory to aid coverage teams. He has a knuckler and one kick that drops, from the returner's perspective, roughly in the shape of the letter 'S.' He's debuted a 'boomerang' punt that does just what you would imagine it might. Most, but not all, of these punts are intended to discourage a clean catch and minimize the return. ... Sam Koch and the Ravens have introduced a new way to punt."

yards and a 115.5 rating.

FAST FACTS

• In Week 4 of 2020 at Washington, P Sam Koch completed a

15-yard pass to WR Miles Boykin on a fourth-and-9 fake punt. Among players with at least 5 career passes, Koch holds the

NFL record with a 100% completion rate, going 7-of-7 for 82

• In 2020, Koch was the NFL's only punter to place at least 20 punts inside in the 20-yard line (22) and have no more than 1 TB.

ALPHABETICAL ROSTER

NO.	NAME	POS	HT	WT	DOB	EXP	COLLEGE	HOMETOWN	HOW ACO
NU. 56	Alaka, Otaro	ILB	6-3	239	5/18/1996	3	Texas A&M	HOMETOWN Houston, TX	FA '19
89	Andrews, Mark	TE	6-5	259	9/6/1995	4	Oklahoma	Scottsdale, AZ	D3b '18
23	Averett, Anthony	CB	5-11	184	11/30/1994	4	Alabama	Woodbury, NJ	D4a '18
3	Bahar, Kenji	QB	6-3	200	9/21/1997	R	Monmouth	Baltimore, MD	FA '21
12 49	Bateman, Rashod Board, Chris	WR ILB	6-1 6-2	193 237	11/29/1999 7/23/1995	R 4	Minnesota North Dakota State	Tifton, GA Orlando, FL	D1a '21 FA '18
49 54	Bowser, Tyus	OLB	6-3	242	5/23/1995	4 5	Houston	Tyler, TX	D2 '17
80	Boykin, Miles	WR	6-4	220	10/12/1996	3	Notre Dame	New Lenox, IL	D3b '19
86	Boyle, Nick	TE	6-4	270	2/17/1993	7	Delaware	Sussex, NJ	D5a '15
77	Bozeman, Bradley	C/G	6-5 6-5	325	11/24/1994	4	Alabama	Roanoke, AL	D6c '18 D4 '20
67 5	Bredeson, Ben Brown, Marquise	G WR	5-5 5-9	315 180	2/20/1998 6/4/1997	2 3	Michigan Oklahoma	Hartland, WI Hollywood, FL	D4 20 D1 '19
17	Cain, Deon	WR	6-2	202	8/9/1996	3	Clemson	Tampa, FL	FA '21
93	Campbell, Calais	DE	6-8	300	9/1/1986	14	Miami (Fla)	Denver, CO	TR (Jax.) '20
36	Clark, Chuck	S	6-0	205	4/19/1995	5	Virginia Tech	Suffolk, VA	D6 '17
66 63	Cleveland, Ben Colon, Trystan	G C/G	6-6 6-3	357 313	8/25/1998 3/23/1998	R 2	Georgia Missouri	Toccoa, GA Webb City, MO	D3a '21 FA '20
97	Crawford, Aaron	DT	6-1	315	11/4/1997	2	North Carolina	Ashburn, VA	FA '20
82	Dereus, Michael	WR	5-11	207	2/18/1997	1	Georgetown	Hyde Park, MA	FA '21
27	Dobbins, J.K.	RB	5-10	212	12/17/1998	2	Ohio State	La Grange, TX	D2 '20
13	Duvernay, Devin	WR T	5-11	200	9/12/1997	2 R	Texas Oklahoma	Sachse, TX Gonzales, LA	D3b '20 FA '21
68 35	Ealy, Adrian Edwards, Gus	RB	6-6 6-1	321 238	8/7/1999 4/13/1995	к 4	Rutgers	Liberia	FA 21 FA '18
32	Elliott, DeShon	S	6-1	210	4/21/1997	4	Texas	Dallas, TX	D6a '18
71	Ellis, Justin	DT	6-2	350	12/27/1990	8	Louisiana Tech	Neville, LA	FA '19
45	Ferguson, Jaylon	OLB	6-5	270	12/14/1995	3	Louisiana Tech	St. Francisville, LA	D3a '19
3 15	Fort, L.J. Gray, Devin	ILB WR	6-0 5-11	232 183	1/3/1990 6/15/1995	7 1	Northern Iowa Cincinnati	Waynesville, MO Reno, NV	FA '19 FA '21
40	Gray, Devin Harrison, Malik	ILB	5-11 6-3	247	3/5/1995	2	Ohio State	Columbus, OH	D3c '20
59	Hayes, Daelin	OLB	6-4	253	5/16/1998	R	Notre Dame	Belleville, MI	D5b '21
43	Hill, Justice	RB	5-10	200	11/14/1997	3	Oklahoma State	Tulsa, OK	D4a '19
50	Houston, Justin	OLB	6-3	270	1/21/1989	11	Georgia	Statesboro, GA	UFA '21
44 2	Humphrey, Marlon Huntley, Tyler	CB QB	6-0 6-1	197 196	7/8/1996 2/3/1998	5 2	Alabama Utah	Hoover, AL Hallandale Beach, FL	D1 '17 FA '20
8	Jackson, Lamar	QB	6-2	212	1/7/1997	4	Louisville	Pompano Beach, FL	D1b '18
60	James, Ja'Wuan	Ť	6-6	312	6/3/1992	7	Tennessee	Atlanta, GA	FA '21
4	Koch, Sam	Р	6-1	222	8/13/1982	16	Nebraska	Seward, NE	D6a '06
41	Levine Sr., Anthony Madubuike, Justin	DB/LB	5-11	207 300	3/27/1987	10	Tennessee State	Abbeville, LA	FA '12 D3a '20
92 62	Madubulke, Justin Mancz, Greg	DT C	6-3 6-4	300	11/17/1997 4/23/1992	2 7	Texas A&M Toledo	McKinney, TX Cincinnati, OH	FA '21
26	Mariner, Siaosi	ŴR	6-2	195	1/25/1997	1	Utah State	Tustin, CA	FA '21
38	Mason, Ben	FB/TE	6-3	256	5/25/1999	R	Michigan	Newtown, CT	D5c '21
18	McCrary, Nate	RB	6-0	213	4/9/1999	R	Saginaw Valley State	Muskegon, MI	FA '21
90 7	McPhee, Pernell	OLB QB	6-3 6-0	269 202	12/17/1988 8/23/1995	11 3	Mississippi State Penn State	Pahokee, FL Ashburn, VA	UFA (Was.) '19 D6 '19
7 65	McSorley, Trace Mekari, Patrick	G/C	6-0 6-4	308	8/13/1995	3	Cal-Berkeley	Westlake Village, CA	FA '19
10	Moore, Jaylon	WR	5-11	191	7/1/1997	1	Tennessee-Martin	Memphis, TN	FA '20
46	Moore, Nick	LS	6-2	248	12/9/1992	2	Georgia	Snellville, GA	FA '20
84	Oliver, Josh	TE	6-5	249	3/21/1997	3	San Jose State	Paso Robles, CA	TR (Jax.) '21
99 24	Oweh, Odafe Peters. Marcus	OLB CB	6-5 6-0	251 197	12/15/1998 1/9/1993	R 7	Penn State Washington	Hackensack, NJ Oakland, CA	D1b '21 TR (LAR) '19
24 74	Phillips, Tyre	G/T	6-5	330	1/29/1993	2	Mississippi State	Grenada, MS	D3d '20
83	Poljan, Tony	TE	6-7	251	4/25/1997	R	Virginia	Lansing, MI	FA '21
72	Powers, Ben	G	6-4	310	10/29/1996	3	Oklahoma	Wichita, KS	D4b '19
11	Proche II, James	WR	5-11	201	9/20/1996	2	Southern Methodist	Dallas, TX	D6 '20
6 42	Queen, Patrick Ricard, Patrick	ILB FB/DL	6-0 6-3	232 303	8/13/1999 5/27/1994	2 5	Louisiana State Maine	Ventress, LA Spencer, MA	D1 '20 FA '17
28	Richards, Jordan	S S	5-11	215	1/21/1993	7	Stanford	Folsom, CA	FA '19
69	Sarell, Foster	Т	6-6	322	8/28/1998	R	Stanford	Tacoma, WA	FA '21
61	Schofield, Michael	G	6-6	301	11/15/1990	8	Michigan	Orland Park, IL	FA '21
76 04	Smith, Andre Smith, Chris	T	6-4 6-1	330 266	1/25/1987	13	Alabama	Birmingham, AL	FA '19 FA '21
94 22	Smith, Chris Smith, Jimmy	OLB CB	6-1 6-2	266 210	2/11/1992 7/26/1988	8 11	Arkansas Colorado	Mount Ulla, NC Colton, CA	FA '21 D1 '11
79	Stanley, Ronnie	Т	6-6	315	3/18/1994	6	Notre Dame	Las Vegas, NV	D1 '16
21	Stephens, Brandon	DB	6-1	213	12/29/1997	R	Southern Methodist	Plano, TX	D3b '21
26	Stone, Geno	S	5-11	207	4/19/1999	2	lowa	New Castle, PA	D7 '20
64 85	Swann, Jovan Tomlinson. Eric	DT TE	6-2 6-6	291 263	11/19/1997 4/22/1992	R 5	Indiana UTEP	Greenwood, IN Oklahoma City, OK	FA '21 FA '20
85 18	Tominson, Eric Townsend, Johnny	P	6-6 6-1	263	4/22/1992 2/14/1995	5 2	Florida	Orlando, FL	FA 20 FA 20
9	Tucker, Justin	ĸ	6-1	183	11/21/1989	10	Texas	Austin, TX	FA '12
15	Verity, Jake	K	6-2	197	12/23/1997	R	East Carolina	Bremen, GA	FA '21
81	Victor, Binjimen	WR	6-4	199	1/15/1997	1	Ohio State	Pompano Beach, FL	FA '21
78 29	Villanueva, Alejandro Wade, Shaun	T CB	6-9 6-1	320 191	9/22/1988 9/16/1998	7 R	Army Ohio State	Meridian, MS Jacksonville, FL	FA '21 D5a '21
29 16	Wallace, Tylan	WR	5-11	191	5/13/1998	R	Oklahoma State	Fort Worth, TX	D5a 21 D4 '21
39	Warrior, Nigel	DB	6-1	197	12/14/1997	1	Tennessee	College Park, GA	FA '20
47	Washington, Ar'Darius	S	5-8	176	11/2/1999	R	Texas Christian	Shreveport, LA	FA '21
96 14	Washington, Broderick	DT	6-2	305	12/4/1996	2	Texas Tech	Longview, TX	D5 '20
14 57	Watkins, Sammy Welch, Kristian	WR LB	6-1 6-3	211 240	6/14/1993 5/24/1998	8 2	Clemson Iowa	Fort Myers, FL Iola, WI	UFA (KC) '21 FA '20
30	Westry, Chris	CB	6-4	197	7/10/1997	2	Kentucky	Orange Park, FL	FA '21
98	Williams, Brandon	DT	6-1	336	2/21/1989	9	Missouri Southern St.	Kirkwood, MO	D3 '13
34	Williams, Ty'Son	RB	6-0	220	9/20/1996	2	BYU	Sumter, SC	FA '20
95 25	Wolfe, Derek	DE CB	6-5 5-9	285 185	2/24/1990 3/14/1994	10 6	Cincinnati Temple	East Liverpool, OH Oxon Hill, MD	UFA (Den.) '20 D4a '16
25 70	Young, Tavon Zeitler, Kevin	G	5-9 6-4	315	3/14/1994 3/8/1990	6 9	Visconsin	Waukesha, WI	D4a 16 FA '21
Injured Re	eserve (3)								
31	Dorsey, Khalil	CB	5-9	181	3/31/1998	2	Northern Arizona	Ontario, CA	FA '20
91 27	Kelly, Xavier	DT	6-6	306	10/2/1997	R	Arkansas Southorn Colifornia	Wichita, KA	FA '21
37	Marshall, Iman	CB	6-1	210	2/27/1997	3	Southern California	Long Beach, CA	D4c '19

NUMERICAL ROSTER

NO.	NAME	POS	HT	WT	DOB	EXP	COLLEGE	HOMETOWN	HOW ACO
2	Tyler Huntley	QB	6-1	196	2/3/1998	2	Utah	Hallandale Beach, FL	FA '20
3	L.J. Fort	ILB	6-0	232	1/3/1990	7	Northern Iowa	Waynesville, MO	FA '19
3	Kenji Bahar	QB	6-3	200	9/21/1997	R	Monmouth	Baltimore, MD	FA '21
4 5	Sam Koch	P	6-1 5-9	222 180	8/13/1982	16 3	Nebraska Oklahoma	Seward, NE	D6a '06 D1 '19
5 6	Marquise Brown Patrick Queen	WR ILB	5-9 6-0	232	6/4/1997 8/13/1999	3	Louisiana State	Hollywood, FL Ventress, LA	D1 19 D1 '20
7	Trace McSorley	QB	6-0	202	8/23/1995	3	Penn State	Ashburn, VA	D6 '19
8	Lamar Jackson	QB	6-2	212	1/7/1997	4	Louisville	Pompano Beach, FL	D1b '18
9	Justin Tucker	K	6-1	183	11/21/1989	10	Texas	Austin, TX	FA '12
10 11	Jaylon Moore James Proche II	WR WR	5-11 5-11	191 201	7/1/1997 9/20/1996	1 2	Tennessee-Martin Southern Methodist	Memphis, TN Dallas, TX	FA '20 D6 '20
12	Rashod Bateman	WR	6-1	193	11/29/1999	R	Minnesota	Tifton, GA	D0 20 D1a '21
13	Devin Duvernay	WR	5-11	200	9/12/1997	2	Texas	Sachse, TX	D3b '20
14	Sammy Watkins	WR	6-1	211	6/14/1993	8	Clemson	Fort Myers, FL	UFA (KC) '21
15	Jake Verity	K	6-2	197	12/23/1997	R	East Carolina	Bremen, GA	FA '21
15 16	Devin Gray Tylan Wallace	WR WR	5-11 5-11	183 193	6/15/1995 5/13/1999	1 R	Cincinnati Oklahoma State	Reno, NV Fort Worth, TX	FA '21 D4 '21
17	Deon Cain	WR	6-2	202	8/9/1996	3	Clemson	Tampa, FL	FA '21
18	Johnny Townsend	Р	6-1	205	2/14/1995	2	Florida	Orlando, FL	FA '20
18	Nate McCrary	RB	6-0	213	4/9/1999	R	Saginaw Valley State	Muskegon, MI	FA '21
21	Brandon Stephens	DB	6-1	213	12/29/1997	R	Southern Methodist	Plano, TX	D3b '21
22	Jimmy Smith Anthony Averett	CB CB	6-2 5-11	210 184	7/26/1988 11/30/1994	11 4	Colorado Alabama	Colton, CA Woodbury, NJ	D1 '11 D4a '18
23 24	Marcus Peters	СВ	5-11 6-0	184	1/9/1994	4	Washington	Oakland, CA	TR (LAR) '19
25	Tavon Young	CB	5-9	185	3/14/1994	6	Temple	Oxon Hill, MD	D4a '16
26	Geno Stone	S	5-11	207	4/19/1999	2	lowa	New Castle, PA	D7 '20
26	Siaosi Mariner	WR	6-2	195	1/25/1997	1	Utah State	Tustin, CA	FA '21
27	J.K. Dobbins Jordan Richards	RB S	5-10 5-11	212 215	12/17/1998 1/21/1993	2 7	Ohio State Stanford	La Grange, TX	D2 '20 EA '10
28 29	Jordan Richards Shaun Wade	S CB	5-11 6-1	215 191	1/21/1993 9/16/1998	/ R	Stanford Ohio State	Folsom, CA Jacksonville, FL	FA '19 D5a '21
30	Chris Westry	CB	6-4	197	7/10/1997	2	Kentucky	Orange Park, FL	FA '21
32	DeShon Elliott	S	6-1	210	4/21/1997	4	Texas	Dallas, TX	D6a '18
34	Ty'Son Williams	RB	6-0	220	9/20/1996	2	BYU	Sumter, SC	FA '20
35	Gus Edwards	RB S	6-1	238	4/13/1995	4 5	Rutgers Virginia Tach	Liberia Suffelk VA	FA '18 D6 '17
36 38	Chuck Clark Ben Mason	S FB/TE	6-0 6-3	205 256	4/19/1995 5/25/1999	5 R	Virginia Tech Michigan	Suffolk, VA Newtown, CT	D6 '17 D5c '21
39	Nigel Warrior	DB	6-1	197	12/14/1997	1	Tennessee	College Park, GA	FA '20
40	Malik Harrison	ILB	6-3	247	3/5/1998	2	Ohio State	Columbus, OH	D3c '20
41	Anthony Levine Sr.	DB/LB	5-11	207	3/27/1987	10	Tennessee State	Abbeville, LA	FA '12
42	Patrick Ricard	FB/DL	6-3	303	5/27/1994	5	Maine	Spencer, MA	FA '17
43 44	Justice Hill Marlon Humphrey	RB CB	5-10 6-0	200 197	11/14/1997 7/8/1996	3 5	Oklahoma State Alabama	Tulsa, OK Hoover, AL	D4a '19 D1 '17
44	Jaylon Ferguson	OLB	6-5	270	12/14/1995	3	Louisiana Tech	St. Francisville, LA	D3a '19
46	Nick Moore	LS	6-2	248	12/9/1992	2	Georgia	Snellville, GA	FA '20
47	Ar'Darius Washington	S	5-8	176	11/2/1999	R	Texas Christian	Shreveport, LA	FA '21
49	Chris Board	ILB	6-2	237	7/23/1995	4	North Dakota State	Orlando, FL	FA '18
50 54	Justin Houston Tyus Bowser	OLB OLB	6-3 6-3	270 242	1/21/1989 5/23/1995	11 5	Georgia Houston	Statesboro, GA Tyler, TX	UFA '21 D2 '17
54 56	Otaro Alaka	ILB	6-3	239	5/18/1995	3	Texas A&M	Houston, TX	FA '19
57	Kristian Welch	LB	6-3	240	5/24/1998	2	lowa	Iola, WI	FA '20
59	Daelin Hayes	OLB	6-4	253	5/16/1998	R	Notre Dame	Belleville, MI	D5b '21
60	Ja'Wuan James	T	6-6	312	6/3/1992	7	Tennessee	Atlanta, GA	FA '21
61 62	Michael Schofield Greg Mancz	G C	6-6 6-4	301 302	11/15/1990 4/23/1992	8 7	Michigan Toledo	Orland Park, IL Cincinnati, OH	FA '21 FA '21
63	Trystan Colon	C/G	6-3	302	3/23/1992	2	Missouri	Webb City, MO	FA '20
64	Jovan Swann	DT	6-2	291	11/19/1997	Ŕ	Indiana	Greenwood, IN	FA '21
65	Patrick Mekari	G/C	6-4	308	8/13/1997	3	Cal-Berkeley	Westlake Village, CA	FA '19
66	Ben Cleveland	G	6-6	357	8/25/1998	R	Georgia	Toccoa, GA	D3a '21
67 68	Ben Bredeson	G T	6-5 6-6	315	2/20/1998	2 R	Michigan Oklahoma	Hartland, WI	D4 '20
68 69	Adrian Ealy Foster Sarell	T	6-6	321 322	8/7/1999 8/28/1998	R	Oklahoma Stanford	Gonzales, LA Tacoma, WA	FA '21 FA '21
70	Kevin Zeitler	G	6-4	315	3/8/1990	9	Wisconsin	Waukesha, WI	FA '21
71	Justin Ellis	DT	6-2	350	12/27/1990	8	Louisiana Tech	Neville, LA	FA '19
72	Ben Powers	G	6-4	310	10/29/1996	3	Oklahoma Mianingingi State	Wichita, KS	D4b '19
74 76	Tyre Phillips Andre Smith	G/T T	6-5 6-4	330 330	1/29/1997 1/25/1987	2 13	Mississippi State Alabama	Grenada, MS Birmingham, AL	D3d '20 FA '19
77	Bradley Bozeman	C/G	6-5	325	11/24/1994	4	Alabama	Roanoke, AL	D6c '18
78	Alejandro Villanueva	Т	6-9	320	9/22/1988	7	Army	Meridian, MS	FA '21
79	Ronnie Stanley	Т	6-6	315	3/18/1994	6	Notre Dame	Las Vegas, NV	D1 '16
80	Miles Boykin	WR	6-4	220	10/12/1996	3	Notre Dame	New Lenox, IL	D3b '19
81 82	Binjimen Victor Michael Dereus	WR WR	6-4 5-11	199 207	1/15/1997 2/18/1997	1 1	Ohio State Georgetown	Pompano Beach, FL Hyde Park, MA	FA '21 FA '21
oz 83	Tony Poljan	TE	6-7	207	4/25/1997	R	Virginia	Lansing, MI	FA 21 FA 21
84	Josh Oliver	TE	6-5	249	3/21/1997	3	San Jose State	Paso Robles, CA	TR (Jax.) '21
85	Eric Tomlinson	TE	6-6	263	4/22/1992	5	UTEP	Oklahoma City, OK	FA '20
86	Nick Boyle Mark Androwo	TE TE	6-4	270	2/17/1993	7 4	Delaware	Sussex, NJ	D5a '15 D2b '19
89 90	Mark Andrews Pernell McPhee	OLB	6-5 6-3	256 269	9/6/1995 12/17/1988	4 11	Oklahoma Mississippi State	Scottsdale, AZ Pahokee, FL	D3b '18 UFA (Was.) '19
90 92	Justin Madubuike	DT	6-3	300	11/17/1997	2	Texas A&M	McKinney, TX	D3a '20
93	Calais Campbell	DE	6-8	300	9/1/1986	14	Miami (Fla)	Denver, CO	TR (Jax.) '20
94	Chris Smith	OLB	6-1	266	2/11/1992	8	Arkansas	Mount Ulla, NC	FA '21
95	Derek Wolfe	DE	6-5	285	2/24/1990	10	Cincinnati	East Liverpool, OH	UFA (Den.) '20
96 97	Broderick Washington Aaron Crawford	DT DT	6-2 6-1	305 315	12/4/1996 11/4/1997	2 2	Texas Tech North Carolina	Longview, TX Ashburn, VA	D5 '20 FA '20
97 98	Brandon Williams	DT	6-1	315	2/21/1989	2	Missouri Southern St.	Kirkwood, MO	D3 '13
99	Odafe Oweh	OLB	6-5	251	12/15/1998	R	Penn State	Hackensack, NJ	D1b '21
								•	
	eserve (3)	CD.	5.0	101	2/21/1000	0	Northorn Arizona	Ontaria CA	EA '20
31 37	Khalil Dorsey Iman Marshall	CB CB	5-9 6-1	181 210	3/31/1998 2/27/1997	2 3	Northern Arizona Southern California	Ontario, CA Long Beach, CA	FA '20 D4c '19
91	Xavier Kelly	DT	6-6	306	10/2/1997	R	Arkansas	Wichita, KA	FA '21
								-	

POSITIONAL ROSTER

NO.	NAME	POS.	HT.	WT.		KP. COLLEGE	HOMETOWN	HOW ACQ.
	Tyler Huntley Kenji Bahar Trace McSorley Lamar Jackson	QB QB QB QB	6-1 6-3 6-0 6-2	196 200 202 212	25 24	2 Utah R Monmouth 3 Penn State 4 Louisville	Hallandale Beach, FL Baltimore, MD Ashburn, VA Pompano Beach, FL	FA '20 FA '21 D6 '19 D1b '18
27 34 35 38	Nate McCrary J.K. Dobbins Ty'Son Williams Gus Edwards Ben Mason Patrick Ricard Justice Hill	RB RB RB FB/TE FB/DL RB	6-0 5-10 6-0 6-1 6-3 6-3 5-10	213 212 220 238 256 303 200	22 24 26 22 27 23	R Saginaw Valley State 2 Ohio State 2 BYU 4 Rutgers R Michigan 5 Maine 3 Oklahoma State	Muskegon, MI La Grange, TX Sumter, SC Liberia Newtown, CT Spencer, MA Tulsa, OK	FA '21 D2 '20 FA '20 FA '18 D5c '21 FA '17 D4a '19
10 11 12 13 14 15 16 17 26 80 81	Marquise Brown Jaylon Moore James Proche II Rashod Bateman Devin Duvernay Sammy Watkins Devin Gray Tylan Wallace Deon Cain Siaosi Mariner Miles Boykin Binjimen Victor Michael Dereus	WR WR WR WR WR WR WR WR WR WR WR WR WR	5-9 5-11 5-11 6-1 5-11 6-1 5-11 5-11 6-2 6-2 6-2 6-4 6-4 5-11	180 191 201 211 183 193 202 195 220 195 220 199 207	24 24 21 23 28 26 22 25 24 24 24 24	3 Oklahoma 1 Tennessee-Martin 2 Southern Methodist R Minnesota 2 Texas 8 Clemson 1 Cincinnati 8 Oklahoma State 3 Clemson 1 Utah State 3 Notre Dame 1 Ohio State 1 Georgetown	Hollywood, FL Memphis, TN Dallas, TX Tifton, GA Sachse, TX Fort Myers, FL Reno, NV Fort Worth, TX Tampa, FL Tustin, CA New Lenox, IL Pompano Beach, FL Hyde Park, MA	D1 '19 FA '20 D6 '20 D1a '21 D3b '20 UFA (KC) '21 FA '21 FA '21 FA '21 D3b '19 FA '21 FA '21 FA '21 FA '21
	Tony Poljan Josh Oliver Eric Tomlinson Nick Boyle Mark Andrews	TE TE TE TE TE	6-7 6-5 6-6 6-4 6-5	251 249 263 270 256	24 24 29 28 25	R Virginia 3 San Jose State 5 UTEP 7 Delaware 4 Oklahoma	Lansing, MI Paso Robles, CA Oklahoma City, OK Sussex, NJ Scottsdale, AZ	FA '21 TR (Jax.) '21 FA '20 D5a '15 D3b '18
62 63 65 66 67 68 69 70 72 74 76 77	Ja'Wuan James Michael Schofield Greg Mancz Trystan Colon Patrick Mekari Ben Cleveland Ben Bredeson Adrian Ealy Foster Sarell Kevin Zeitler Ben Powers Tyre Phillips Andre Smith Bradley Bozeman Alejandro Villanueva Ronnie Stanley	T G C/G G/C G T T G G/T T C/G T T	6-6 6-4 6-4 6-4 6-6 6-6 6-6 6-6 6-6 6-4 6-5 6-4 6-5 6-4 6-5 6-5 6-9 6-6	312 301 302 313 308 357 315 321 322 315 310 330 330 330 325 320 315	29 23 24 22 23 22 22 22 22 22 22 22 24 24 24 34 26 32 27	 7 Tennessee 8 Michigan 7 Toledo 2 Missouri 3 Cal-Berkeley 8 Georgia 2 Michigan R Oklahoma 9 Wisconsin 3 Oklahoma 9 Missisippi State 13 Alabama 4 Alabama 7 Army 6 Notre Dame 	Atlanta, GA Orland Park, IL Cincinnati, OH Webb City, MO Westlake Village, CA Toccoa, GA Hartland, WI Gonzales, LA Tacoma, WA Waukesha, WI Wichita, KS Grenada, MS Birmingham, AL Roanoke, AL Meridian, MS Las Vegas, NV	FA '21 FA '21 FA '21 FA '20 FA '19 D3a '21 D4 '20 FA '21 FA '21 FA '21 D4b '19 D3d '20 FA '19 D3d '20 FA '19 D6c '18 FA '19 D6c '18 FA '19 D6c '18
6 40 45 49 50 54 56 57	L.J. Fort Patrick Queen Malik Harrison Jaylon Ferguson Chris Board Justin Houston Tyus Bowser Otaro Alaka Kristian Welch Daelin Hayes Pernell McPhee Chris Smith Odafe Oweh	ILB ILB OLB OLB OLB OLB LB OLB OLB OLB OLB	6-0 6-3 6-5 6-2 6-3 6-3 6-3 6-3 6-3 6-4 6-3 6-4 6-3 6-1 6-5	232 232 247 270 237 242 239 240 253 269 266 251	23 25 26 32 26 25 23 23 32 29 29 22	7 Northern Iowa 2 Louisiana State 2 Ohio State 3 Louisiana Tech 4 North Dakota State 16 Georgia 5 Houston 3 Texas A&M 2 Iowa R Notre Dame 11 Mississippi State 8 Arkansas R Penn State	Waynesville, MO Ventress, LA Columbus, OH St. Francisville, LA Orlando, FL Statesboro, GA Tyler, TX Houston, TX Iola, WI Belleville, MI Pahokee, FL Mount Ulla, NC Hackensack, NJ	FA '19 D1 '20 D3c '20 D3a '19 FA '18 UFA '21 D2 '17 FA '19 FA '20 D5b '21 UFA (Was.) '19 FA '21 D1b '21
25 26 28 29 30 31 32 36 37 39 41 44 47	Brandon Stephens Jimmy Smith Anthony Averett Marcus Peters Tavon Young Geno Stone Jordan Richards Shaun Wade Chris Westry Khalil Dorsey (IR) DeShon Elliott Chuck Clark Iman Marshall (IR) Nigel Warrior Anthony Levine Sr. Marlon Humphrey Ar'Darius Washington Jovan Swann Jovan Swann	DB CB CB CB CB CB CB CB CB CB S S CB DB/LB CB S S DB/LB CB S	6-1 6-2 5-11 6-0 5-9 5-11 6-1 6-1 6-1 6-1 6-1 5-11 6-0 5-18 6-2 6-2	213 210 184 197 185 207 215 191 197 181 205 210 205 210 207 197 207 197 207	33 26 28 27 22 28 22 24 23 24 23 24 26 24 23 34 25 21 DEFENSIVE LINE (23	R Southern Methodist Colorado Alabama 7 Washington 6 Temple 2 Iowa 7 Stanford R Ohio State 2 Northern Arizona 4 Texas 5 Virginia Tech 3 Southern California 1 Tennessee 5 Alabama R Texas Christian 9) Indiana	Plano, TX Colton, CA Woodbury, NJ Oakland, CA Oxon Hill, MD New Castle, PA Folsom, CA Jacksonville, FL Orange Park, FL Ontario, CA Dallas, TX Suffolk, VA Long Beach, CA College Park, GA Abbeville, LA Hoover, AL Shreveport, LA	D3b '21 D1 '11 D4a '18 TR (LAR) '19 D4a '16 D7 '20 FA '19 D5a '21 FA '21 FA '21 D6a '18 D6 '17 D4c '19 FA '22 D1 '17 FA '21 FA '21 FA '21
92 93 95 96 97	Justin Ellis Xavier Kelly (IR) Justin Madubuike Calais Campbell Derek Wolfe Broderick Washington Aaron Crawford Brandon Williams	DT DT DE DE DT DT DT	6-2 6-6 6-3 6-8 6-5 6-2 6-1 6-1	350 306 300 285 305 315 336	23 23 34 31 24 23	8 Louisiana Tech R Arkansas 2 Texas A&M 14 Miami (Fla) 10 Cincinnati 2 Texas Tech 2 North Carolina 9 Missouri Southern St.	Neville, LA Wichita, KA McKinney, TX Denver, CO East Liverpool, OH Longview, TX Ashburn, VA Kirkwood, MO	FA '19 FA '21 D3a '20 TR (Jax.) '20 UFA (Den.) '20 D5 '20 FA '20 D3 '13
18	Sam Koch Justin Tucker Jake Verity Johnny Townsend Nick Moore	P K K P LS	6-1 6-1 6-2 6-1 6-2	222 183 197 205 248	39 31 23 26	16 Nebraska 10 Texas R East Carolina 2 Florida 2 Georgia	Seward, NE Austin, TX Bremen, GA Orlando, FL Snellville, GA	D6a '06 FA '12 FA '21 FA '20 FA '20

DEPTH CHART

Compiled by Ravens PR staff on Aug. 16, 2021

OFFEN								
WR	14	Sammy Watkins	<u>1</u>	2 Rashod Bateman	80	Miles Boykin	17	Deon Cain
					<u>16</u>	Tylan Wallace	82	Michael Dereus
WR	5	Marquise Brown	1	3 Devin Duvernay	11	James Proche II	10	Jaylon Moore
					15	Devin Gray	81	Binjimen Victor
							26	Siaosi Mariner
LT	79	Ronnie Stanley	74	1 Tyre Phillips	61	Michael Schofield	<u>69</u>	Foster Sarell
LG	72	Ben Powers	6	5 Patrick Mekari	<u>66</u>	Ben Cleveland		
с	77	Bradley Bozeman	6	3 Trystan Colon	62	Greg Mancz		
RG	70	Kevin Zeitler	6	7 Ben Bredeson				
RT	78	Alejandro Villanueva	7	5 Andre Smith	<u>68</u>	Adrian Ealy	60	Ja'Wuan James (NFI)
TE	89	Mark Andrews	8	5 Nick Boyle (PUP)	85	Eric Tomlinson	84	Josh Oliver
							<u>83</u>	<u>Tony Poljan</u>
QB	8	Lamar Jackson	7	Trace McSorley	2	Tyler Huntley	<u>3</u>	<u>Kenji Bahar</u>
FB	42	Patrick Ricard	3	Ben Mason				
RB	27	J.K. Dobbins - G	or - 3	5 Gus Edwards	43	Justice Hill	34	Ty'Son Williams
							<u>18</u>	Nate McCrary
DEFEN	SE							
DT	93	Calais Campbell	93	2 Justin Madubuike	<u>64</u>	Jovan Swann		
NT	98	Brandon Williams	7	L Justin Ellis	97	Aaron Crawford		
DE	95	Derek Wolfe	9	6 Broderick Washington				
RUSH	90	Pernell McPhee	4	3 Justin Houston	45	Jaylon Ferguson	94	Chris Smith
MLB	6	Patrick Queen	49	Ochris Board	57	Kristian Welch		
WLB	40	Malik Harrison	3	L.J. Fort	50	Otaro Alaka		
SAM	54	Tyus Bowser	<u>9</u>	Odafe Oweh	<u>59</u>	Daelin Hayes		
LCB	24	Marcus Peters	2	2 Jimmy Smith	39	Nigel Warrior		
SS	36	Chuck Clark	4	1 Anthony Levine Sr.	26	Geno Stone		
FS	32	DeShon Elliott	2	3 Jordan Richards	<u>21</u>	Brandon Stephens	<u>47</u>	Ar'Darius Washington
RCB	44	Marlon Humphrey	2	5 Tavon Young	23	Anthony Averett	30	Chris Westry
							<u>29</u>	<u>Shaun Wade</u>
SPECIA								
P	4	Sam Koch	1	,				
K	9	Justin Tucker	<u>1</u>					
н	4	Sam Koch	1	3 Johnny Townsend				
LS	46	Nick Moore						
KOR	13	Devin Duvernay	43		15	Devin Gray		
PR	13	Devin Duvernay	- or - 1	1 James Proche II	<u>16</u>	<u>Tylan Wallace</u>		

PRONUNCIATIONS

PLAYERS: Aaron Adeoye (uh-DAY-oh-yay); Otaro Alaka (oh-TARE-oh); Anthony Averett (AVE-rett); Kenji Bahar (ken-JEE, BUH-har); Calais Campbell (cuh-LAY-us); Khalil Dorsey (kuh-LIL); Devin Duvernay (DOO-ver-nay); Sam Koch (Cook); Anthony Levine Sr. (luh-VEEN); Justin Madubuike (mad-uh-BEE-kay); Greg Mancz (MANTS); Siaosi Mariner (SEE-oh-see); Patrick Mekari (muh-CARE-ee); Odafe Oweh (uh-DAH-fay, O-way); Tony Poljan (POLE-jan); James Proche (pro-SHAY); Foster Sarell (SUHrell); Tylan Wallace (TIE-luhn); Tavon Young (TAY-von) COACHES: Richard Angulo (an-GOO-low); Joe D'Alessandris (dell-ah-SAN-dress); D'Anton Lynn (DANT-in); Craig Ver Steeg (ver-STEGG); T.J. Weist (WEEST)

COACHING STAFF

John Harbaugh - Head Coach	Tee Martin - Wide Receivers Coach
Chris Horton - Special Teams Coordinator	Jay Peterson - Asst. Linebackers / Quality Control
Don Martindale - Defensive Coordinator	Rob Ryan - Inside Linebackers Coach
Greg Roman - Offensive Coordinator	Steve Saunders - Head Strength & Conditioning Coach
Richard Angulo - Asst. Offensive Line Coach	Travis Switzer - Offensive Quality Control
Jason Brooks - Asst. Defensive Line / Quality Control	James Urban - Quarterbacks Coach
Randy Brown - Special Teams Coach	Craig Ver Steeg - Running Backs Coach
Joe D'Alessandris - Offensive Line Coach	Anthony Weaver - Run Game Coordinator / Defensive Line Coach
Bobby Engram - Tight Ends Coach	T.J. Weist - Special Teams Coach
Chris Hewitt - Pass Game Coordinator / Secondary	Drew Wilkins - Outside Linebackers Coach
D'Anton Lynn - Defensive Backs Coach	Keith Williams - Pass Game Specialist

HOW THE RAVENS ARE BUILT

YEAR	DRAFTEES (38)	FREE AGENTS (22)	TRADES (3)	UDFA (21)
2006	P Sam Koch (6a)			
2011	CB Jimmy Smith (1)			
2012		DB/LB Anthony Levine Sr. (FA '12)		K Justin Tucker (FA '12)
2013	DT Brandon Williams (3)			
2015	TE Nick Boyle (5a)			
2016	T Ronnie Stanley (1) CB Tavon Young (4a)			
2017	CB Marlon Humphrey (1) OLB Tyus Bowser (2) S Chuck Clark (6)			FB/DL Patrick Ricard (FA '17)
2018	QB Lamar Jackson (1b) TE Mark Andrews (3b) CB Anthony Averett (4a) S DeShon Elliott (6a) C/G Bradley Bozeman (6c)			ILB Chris Board (FA '18) RB Gus Edwards (FA '18)
2019	WR Marquise Brown (1) OLB Jaylon Ferguson (3a) WR Miles Boykin (3b) RB Justice Hill (4a) G Ben Powers (4b) QB Trace McSorley (6)	DT Justin Ellis (FA '19) OLB Pernell McPhee (UFA Was. '19) S Jordan Richards (FA '19) T Andre Smith (FA '19)	CB Marcus Peters (TR LAR '19)	ILB Otaro Alaka (FA '19) G/C Patrick Mekari (FA '19)
2020	ILB Patrick Queen (1) RB J.K. Dobbins (2) DT Justin Madubuike (3a) WR Devin Duvernay (3b) ILB Malik Harrison (3c) G/T Tyre Phillips (3d) G Ben Bredeson (4) DT Broderick Washington (5) WR James Proche II (6) S Geno Stone (7)	LS Nick Moore (FA '20) TE Eric Tomlinson (FA '20) P Johnny Townsend (FA '20) DE Derek Wolfe (UFA Den. '20)	DE Calais Campbell (TR Jax. '20)	C/G Trystan Colon (FA '20) DT Aaron Crawford (FA '20) QB Tyler Huntley (FA '20) WR Jaylon Moore (FA '20) DB Nigel Warrior (FA '20) LB Kristian Welch (FA '20) RB Ty'Son Williams (FA '20)
2021	WR Rashod Bateman (1a) OLB Odafe Oweh (1b) G Ben Cleveland (3a) DB Brandon Stephens (3b) WR Tylan Wallace (4) CB Shaun Wade (5a) OLB Daelin Hayes (5b) FB/TE Ben Mason (5c)	WR Deon Cain (FA '21) WR Michael Dereus (FA '21) ILB L.J. Fort (FA '19) WR Devin Gray (FA '21) OLB Justin Houston (UFA '21) T Ja'Wuan James (FA '21) C Greg Mancz (FA '21) WR Siaosi Mariner (FA '21) G Michael Schofield (FA '21) OLB Chris Smith (FA '21) T Alejandro Villanueva (FA '21) WR Sammy Watkins (UFA KC '21) G Kevin Zeitler (FA '21)	TE Josh Oliver (TR Jax. '21)	QB Kenji Bahar (FA '21) T Adrian Ealy (FA '21) RB Nate McCrary (FA '21) TE Tony Poljan (FA '21) T Foster Sarell (FA '21) DT Jovan Swann (FA '21) K Jake Verity (FA '21) S Ar'Darius Washington (FA '21)

Key: *Injured Reserve, ^Practice Squad, RFA = Rookie Free Agent, RSFA = Restricted Free Agent, TR = Trade, UFA = Unrestricted Free Agent, δ = Reserve/NFI,

2021 TRANSACTIONS

	POS.	PLAYER	TRANSACTION	4/9	DB/LB	Anthony Levine Sr.	Signed to a one-year contract extension
1/1	СВ	Terrell Bonds	Waived	4/17	C/G	Trystan Colon	Re-signed exclusive rights free agent
1/2	DB	Nate Brooks	Activated from practice squad	4/17	LB	Kristian Welch	Re-signed exclusive rights free agent
1/2	QB	Tyler Huntley	Activated from practice squad	4/23	Т	Orlando Brown Jr.	Traded to the Kansas City Chiefs
1/4	CB	Terrell Bonds	Signed to practice squad	5/4	Т	Alejandro Villanueva	Signed
1/4	DB	Nate Brooks	Terminated from practice squad	5/12	WR	Rashod Bateman	Signed 2021 draft choice
1/5	LB	James Crawford	Terminated from practice squad	5/12	OLB	Daelin Hayes	Signed 2021 draft choice
1/5	TE	Sean Culkin	Restored to practice squad from Practice Squad Injured	5/12	TE	Ben Mason	Signed 2021 draft choice
			Reserve	5/12	DB	Shaun Wade	Signed 2021 draft choice
1/9	G	Ben Bredeson	Placed on Injured Reserve	5/13	Т	Adrian Ealy	Signed undrafted rookie free agent
1/9	QB	Tyler Huntley	Activated from practice squad	5/13	DT	Xavier Kelly	Signed 2021 draft choice
1/9	Р	Sam Koch	Activated off Reserve/COVID-19	5/13	RB	Nate McCrary	Signed undrafted rookie free agent
1/9	G/T	R.J. Prince	Activated from practice squad	5/13	TE	Tony Poljan	Signed undrafted rookie free agent
1/12	G	Parker Ehinger	Placed on Practice Squad Injured Reserve	5/13	Т	Foster Sarell	Signed undrafted rookie free agent
1/12	СВ	Davontae Harris	Placed on Injured Reserve/Designated for Return	5/13		Donte Sylencieux	Signed undrafted rookie free agent
1/12	DT	Braxton Hoyett	Terminated from practice squad	5/13	LB	Barrington Wade	Signed undrafted rookie free agent
1/12		Greg Mancz	Signed to practice squad		DB	-	n Signed undrafted rookie free agent
1/12		Jordan Mills	Signed to practice squad	5/18		Brian Khoury	Waived
1/15		Pierre Desir	Activated from practice squad		K	Jake Verity	Signed undrafted rookie free agent
1/15	OB	Tyler Huntley	Activated from practice squad	6/1	DT	Xavier Kelly	Waived (injured), who reverted to Injured Reserve
1/18		Aaron Adeoye	Signed to Reserve/Future contract	6/1	DT	Jovan Swann	Signed undrafted rookie free agent
1/18		Aaron Crawford	Signed to Reserve/Future contract	6/1	WR	Donte Sylencieux	Waived (injured), who reverted to Injured Reserve
1/18		Robert Griffin III	Waived	6/2	DT	Braxton Hoyett	Waived
1/18		Davontae Harris	Waived	6/3	WR	Devin Gray	Signed
1/18		Davontae Harris	Waived	6/4	QB	Kenji Bahar	Waived
1/18		Braxton Hoyett	Signed to Reserve/Future contract	6/8	RB	Gus Edwards	Re-signed restricted free agent to a two-year extension
1/18		Tyler Huntley	Signed to Reserve/Future contract	0,0	ND	Sus Lanalus	(through 2023)
1/18		Jaylon Moore	Signed to Reserve/Future contract	6/8	G	Michael Schofield	Signed
1/18		Nick Moore	Signed to Reserve/Future contract		Т	Ja'Wuan James	Signed
1/18		Chauncey Rivers	Signed to Reserve/Future contract	6/11	OLB	Odafe Oweh	Signed 2021 draft choice
			Waived	6/19		Donte Sylencieux	Waived (injury settlement)
1/18		Binjimen Victor	Signed to Reserve/Future contract	7/20		Ben Cleveland	Signed 2021 draft choice
1/18		Nigel Warrior	Signed to Reserve/Future contract	7/21		Brandon Stephens	Signed 2021 draft choice
1/18		Chris Westry	Signed to Reserve/Future contract	7/27		Chris Smith	Signed
1/18		Tramon Williams	Waived	7/28		Kenji Bahar	Signed
1/18		Ty'Son Williams	Signed to Reserve/Future contract		RB	Gus Edwards	Placed on Reserve/COVID-19
1/18		Eli Wolf	Signed to Reserve/Future contract	7/28	QB	Lamar Jackson	Placed on Reserve/COVID-19
			Waived	8/2	OLB	Justin Houston	Signed
1/19		Mark Ingram II		8/3	WR	Michael Dereus	Signed
1/29 1/29		Khalil Dorsey	Re-signed to Reserve/Future contract	8/3	OLB	Chauncey Rivers	Waived
		Greg Mancz	Re-signed to Reserve/Future contract	8/6	QB	Kenji Bahar	Waived
2/8	CB	Davontae Harris	Signed to Reserve/Future contract	8/6	RB	Gus Edwards	Activated off Reserve/COVID-19
2/10		Eric Tomlinson	Signed to Reserve/Future contract	8/6	QB	Lamar Jackson	Activated off Reserve/COVID-19
3/16		Chris Board	Signed to a one-year contract extension	8/6	UB ILB	Barrington Wade	Waived
3/16		Pernell McPhee	Signed to a one-year contract extension	8/9	TE	Jake Breeland	Waived
3/17		Brian Khoury	Signed			Siaosi Mariner	
3/17		Derek Wolfe	Signed to a three-year contract extension	8/9 8/16	WR		Signed Waived
3/18	IE	Josh Oliver	Acquired from the Jacksonville Jaguars in exchange for a			Aaron Adeoye	
0/10	0	Kovin Zoitlan	2022 undisclosed draft choice	8/16		Kenji Bahar	Signed
3/18		Kevin Zeitler	Signed	8/16		Khalil Dorsey	Placed on Injured Reserve
3/19		Tyus Bowser	Signed to a four-year contract extension	8/16		Davontae Harris	Waived
3/23		Geno Stone	Signed	8/16		Iman Marshall	Placed on Injured Reserve
4/1		L.J. Fort Sammy Watkins	Signed to a one-year contract extension Signed	8/16	IE	Eli Wolf	Waived
4/2	MID						

2021 PRESEASON STATISTICS

BALTIMORE RAVENS / PR	ESEASON WEEK	2 / THR	OUGH	SATURDAY,	AUGUS	<u>ST 14, 2021</u>				
WON 1, LOST 0						HEA	D COACI	I: JOF	IN HAR	BAUGH
08/14	W	17-14		Ν	lew 0	rleans			7(0,035
TEAM STATISTICS	;							BAL		OPP.
FIRST DOWNS								20		19
Rushing								10		3
Passing								9		14
Penalty								1		2
Third Down-M								7/16		5/11
Third Down Ef							43	3.8%		45.5%
Fourth Down-I								0/1		0/0
Fourth Down I							().0%		0.0%
TOTAL NET YARDS								308		366
Avg. Per Gam	e						3	08.0		366.0
Total Plays								70		61
Avg. Per Play								4.4		6.0
NET YARDS RUSHI								148		94
Avg. Per Gam	e						14	48.0		94.0
Total Rushes								34		18
Avg. Per Rush NET YARDS PASSI								4.4		5.2
							1	160 60.0		272 272.0
Avg. Per Gam Sacked/Yards								2/5		3/31
Gross Yards	LUSI							165		303
Attempts/Con	nnlations						3/	1/23		40/24
Pct. of Compl								7.6%		60.0%
Had Intercept								1		3
PUNTS/AVERAGE	04						5/4	45.6		4/47.0
Net Punting A	verage							40.0		43.5
PUNT RETURN/AV							3	/4.7		1/8.0
KICKOFF RETURN /	AVG.						3/2	23.0		4/22.0
INTERCEPTION RE	TURN/AVG.						3	/0.0	1	/-20.0
PENALTIES/YARDS							9	9/70		10/63
FUMBLES/BALL LO	DST							2/1		3/3
TOUCHDOWNS								1		2
Rushing								1		1
Passing								0 0		1 0
Returns EXTRA POINTS/AT	TEMPTO							0/0		2/2
TWO POINT CONV		т						1/1		0/0
FIELD GOALS/ATT		••						3/3		0/0
AVG. TIME OF POS							3	3:20		26:40
* SCORE BY PERIO	DS	Q1		02		Q3	04		0T	PTS
TEAM		Ó		9		0	8		0	17
OPPONENTS		0		14		0	0		0	14
SCORING	T		RU	PA	RT	K-PAT	FG	2PT	S	PTS
T. Huntley		1	1	0	0	0/0	0/0	0	0	6
J. Verity		0	0	0	0	0/0	2/2	0	0	6
J. Tucker		0	0	0	0	0/0	1/1	0	0	3
T. Williams TEAM		0 1	0	0	0	0/0	0/0 3/3	1	0	2 17
OPPONENTS		2	1	1	0	2/2	3/3 0/0	0	0	14
ST I UNLITIO		-	•	•	v	212	0,0	v	5	.4

* RUSHING	N	10.	YDS		AVG	LONG		TD
T. Huntley		7	43		6.1	17		1
T. Williams		10	42		4.2	18		0
N. McCrary		5	31		6.2	22		0
T. McSorley		4	25		6.3	22		0
J. Hill		5	8		1.6	3		0
J. Dobbins		3	0		0.0	1		0
TEAM		34	149		4.4	22		1
OPPONENTS		18	94		5.2	28		1
* RECEIVING	TAR		NO.	YDS	AVG	LON		TD
T. Williams	5		5	22	4.4	1		0
D. Duvernay	6		4	28	7.0		5	0
J. Oliver	6		4	22	5.5	1		0
J. Moore	5		2	32	16.0	1		0
B. Victor	2		2	22	11.0	1		0
E. Wolf	2		2	9	4.5		5	0
D. Gray	1		1	11	11.0	1		0
J. Hill	1		1	4	4.0		4	0
S. Mariner	1		1	5	5.0		5	0
J. Proche II	2		1	8	8.0		8	0
B. Mason	1		0	0	0.0		0	0
T. Wallace	2		0	0	0.0		0	0
TEAM	34		23	165	7.2	1	7	0
OPPONENTS	36		24	303	12.6	3	8	1
* INTERCEPTIONS	N	0.	YDS		AVG	LONG		TD
G. Stone		2	0		0.0	0		0
S. Wade		1	0		0.0	0		0
TEAM		3	0		0.0	0		0
OPPONENTS		1	-20		-20.0	0		0
* OFFENSIVE FUMBLES			FUM		LST	REC		TD
T. Huntley			1		1	0		0
T. Wallace			1		0	1		0
TEAM			2		1	1		0
OPPONENTS			3		3	0		0
* PUNTING	NO.	YDS	AVG	NET	TB	IN	LG	В
S. Koch	3	152	50.7	41.3	1	0	60	0
J. Townsend	2	76	38.0	38.0	0	1	43	0
TEAM	5	228	45.6	40.0	1	1	60	0
OPPONENTS	4	188	47.0	43.5	Ō	1	61	Ō
* PUNT RETURNS	RET		FC	YDS	AVG	LON	IG	TD
J. Proche II	2		0	14	7.0		0	0
D. Duvernay	Ō		1	0	0.0		Ō	Ō
T. Wallace	1		Ó	Ō	0.0		Ō	Ō
TEAM	3		1	14	4.7	1	0	Ō
OPPONENTS	1		3	8	8.0		8	ŏ
* KICKOFF RETURNS	N	10.	YDS		AVG	LONG		TD
D. Gray		2	46		23.0	23		0
D. Duvernay		1	23		23.0	23		Ő
TEAM		3	69		23.0	23		ŏ
OPPONENTS		4	88		22.0	25		ŏ
* FIELD GOALS	1	19	20-29		30-39	40-49		50+
J. Tucker)/0	0/0		0/0	0/0		1/1
J. Verity)/0)/0	0/0		0/0	1/1		1/1
TEAM)/0)/0	0/0		0/0	1/1		2/2
I Tucker: (56G) Verity: (A		•	0/0		0/0	1/1		212

J. Tucker: (56G) J. Verity: (42G, 53G) OPP: ()

2-Pt Conv: T. Williams 1, TM 1-1, OPP 0-0

SACKS: P. Queen 1.0, L. Fort 0.5, C. Smith 0.5, J. Ferguson 0.5, B. Stephens 0.5, TM 3.0, OPP 2.0

* PASSING	ATT	CMP	YDS	CMP%	YDS/ATT	TD	TD%	INT	INT%	LONG	SACK/LOST	RATING
T. McSorley	18	11	86	61.1	4.8	0	0.0	1	5.6	17	1.0/5	49.8
T. Huntley	16	12	77	75.0	4.8	0	0.0	0	0.0	17	1.0/0	84.6
TEAM	34	23	163	67.6	4.8	0	0.0	1	2.9	17	2/5	66.2
OPPONENTS	40	24	303	60.0	7.6	1	2.5	3	7.5	38	3/31	60.7

2021 PRESEASON DEFENSIVE STATISTICS

		20	ZTTRESEASON	(THROUGH	RAVENS DEFENSIVE STA WEEK 2)	15				
PLAYER	TOTAL	TKL.	ASST	TFL	SACKS/YDS.	QBH	FR	FF	INT./YDS.	PD
Stephens, Brandon	6	4	2	0	0.5/4.0	1	0	0	0/0	0
Board, Chris	4	4	0	0	0.0/0.0	0	1	0	0/0	0
Ferguson, Jaylon	4	1	3	0	0.5/5.5	1	0	0	0/0	0
Fort, L.J.	4	2	2	0	0.5/5.5	1	0	0	0/0	0
Harrison, Malik	4	1	3	0	0.0/0.0	0	0	1	0/0	0
Queen, Patrick	4	4	0	2	1.0/12.0	1	0	0	0/0	0
Stone, Geno	3	2	1	0	0.0/0.0	0	0	0	2/0	3
Averett, Anthony	2	1	1	0	0.0/0.0	0	0	0	0/0	1
Crawford, Aaron	2	0	2	0	0.0/0.0	0	0	0	0/0	0
Hayes, Daelin	2	2	0	0	0.0/0.0	1	0	0	0/0	0
Madubuike, Justin	2	1	1	0	0.0/0.0	0	0	1	0/0	0
Welch, Kristian	2	2	0	0	0.0/0.0	0	0	0	0/0	0
Westry, Chris	2	2	0	0	0.0/0.0	0	0	0	0/0	2
Adeoye, Aaron	1	1	0	0	0.0/0.0	0	1	0	0/0	0
Harris, Davontae	1	1	0	0	0.0/0.0	0	0	0	0/0	0
Humphrey, Marlon	1	1	0	0	0.0/0.0	0	0	0	0/0	0
Levine Sr., Anthony	1	0	1	0	0.0/0.0	0	0	0	0/0	0
Oweh, Odafe	1	0	1	0	0.0/0.0	0	0	0	0/0	0
Peters, Marcus	1	0	1	0	0.0/0.0	0	0	0	0/0	1
Richards, Jordan	1	1	0	0	0.0/0.0	0	0	0	0/0	0
Smith, Chris	1	0	1	0	0.5/4.0	2	0	0	0/0	0
Wade, Shaun	1	0	1	0	0.0/0.0	0	0	0	1/0	1
Washington, Ar'Darius	1	1	0	0	0.0/0.0	0	0	1	0/0	1
Washington, Broderick	1	1	0	0	0.0/0.0	0	0	0	0/0	0
Young, Tavon	1	1	0	0	0.0/0.0	0	0	0	0/0	0
Elliott, DeShon	0	0	0	0	0.0/0.0	1	1	0	0/0	0
Swann, Jovan	0	0	0	0	0.0/0.0	2	0	0	0/0	0
TOTALS	53	33	20	2	3.0/31.0	10	3	3	3/0	9

ASST=Assist, TFL=Tackle for a Loss, Int.=Interception, FR=Fumble Recovery, FF=Forced Fumble, PD=Pass Defense

	2021 RAVENS SF	PECIAL T	EAMS						DEFENSIVE STATS	BY RANK				
POS.	PLAYER	TTL.	SOLO	ASST.	SACKS		INTERCE	PTIONS	TACKLES FO	R LOSS	PASSES DEFEN	SED	QBH	
СВ	Averett, Anthony	1	1	0	PLAYER	NO.	PLAYER	NO.	PLAYER	NO.	PLAYER	NO.	PLAYER	NO.
CB	Harris, Davontae	1	1	0	Queen, Patrick	1.0	Stone, Geno	2	Queen, Patrick	2	Stone, Geno	3	Smith, Chris	2
FB/TE	Mason, Ben	1	1	0	Ferguson, Jaylon	0.5	Wade, Shaun	1			Westry, Chris	2	Swann, Jovan	2
DB	Stephens, Brandon	1	1	0	Fort, L.J.	0.5					Averett, Anthony	1	Elliott, DeShon	1
WR	Wallace, Tylan	1	0	1	Smith, Chris	0.5					Peters, Marcus	1	Ferguson, Jaylon	1
LB	Welch, Kristian	1	1	0	Stephens, Brandon	0.5					Wade, Shaun	1	Fort, L.J.	1
	TOTALS	6	5	1							Washington, Ar'Darius	1	Hayes, Daelin	1
													Queen, Patrick	1
													Stephens, Brandon	1

FORCED FUME	BLES	FUMBLE REC	COVERIES
PLAYER	NO.	PLAYER	NO.
Harrison, Malik	1	Adeoye, Aaron	1
Madubuike, Justin	1	Board, Chris	1
Washington, Ar'Darius	1	Elliott, DeShon	1

2020 REGULAR SEASON STATISTICS

WON 11, LOST 5	20.6			Claugla	nd	HEAD CO	ACH: J	OHN HA	RBAUGH
09/13 W 09/20 W	38-6 33-16			Clevela at Hous					
09/28 L	20-34	ļ.		Kansas					
10/04 W	31-17			at Was					
10/11 W 10/18 W	27-3 30-28			Cincinn ot Philo	ati Idelphia				5,500
11/01 L	24-28			Pittsbu					4,345
11/08 W	24-10	1			napolis			1	2,200
11/15 L	17-23				England				
11/22 L 12/02 L	24-30 14-19			Tennes at Pitts					
12/02 U	34-19			Dallas	burgn				
12/14 W	47-42			at Cleve	eland			1	1,974
12/20 W	40-14			Jackso					
12/27 W 01/03 W	27-13			N.Y. Gi					
01/00	38-3			at Cinc	innati				0,499
TEAM STATISTICS FIRST DOWNS							AL 27		OPP. 347
Rushing							66		96
Passing							42		213
Penalty							19		38
Third Down-Made/Att Third Down Efficiency						101/2 48.			65/191 34.0%
Fourth Down-Made/Att						40.			34.0 % 16/35
Fourth Down Efficiency						63.			45.7%
TOTAL NET YARDS						5,8			5,276
Avg. Per Game						36	3.1 193		329.8
Total Plays Avg. Per Play							5.9		1,017 5.2
NET YARDS RUSHING						3,0			1,740
Avg. Per Game						19			108.8
Total Rushes							555		382
Avg. Per Rush NET YARDS PASSING						2,7	5.5		4.6 3,536
Avg. Per Game						17			221.0
Sacked/Yards Lost						32/1			39/272
Gross Yards						2,9			3,808
Attempts/Completions						406/2 63.		:	596/380 63.8%
Pct. of Completion Had Intercepted						03.	3% 11		03.8% 10
PUNTS/AVERAGE						53/44			61/46.5
Net Punting Average							2.3		40.6
PUNT RETURN/AVG.						27/9			19/5.7
KICKOFF RETURN/AVG. INTERCEPTION RETURN/AVG.						23/20 10/2			30/21.1 11/5.3
PENALTIES/YARDS						104/9			77/646
FUMBLES/BALL LOST							5/7		33/12
TOUCHDOWNS							55		37
Rushing Passing							24 27		12 22
Returns							4		3
EXTRA POINTS/ATTEMPTS						52/	53		25/30
TWO POINT CONVERSION/ATT							2/2		4/6
FIELD GOALS/ATTEMPTS AVG. TIME OF POSSESSION						26/ 31:			16/24 28:38
* SCORE BY PERIODS		01	02		02			ОТ	
TEAM		Q1 118	Q2 147		Q3 99	Q4 104		0	PTS 468
OPPONENTS		49	86		49	113		6	303
SCORING	TD	RU	PA	RT	K-PAT	FG	2PT	S	PTS
J. Tucker	0	0	0	0	52/53	26/29	0	0	130
J. Dobbins M. Brown	9 8	9 0	0 8	0 0	0/0 0/0	0/0 0/0	2 0	0 0	58 48
M. Andrews	8 7	0	8	0	0/0	0/0	0	0	48 42
L. Jackson	7	7	0	0	0/0	0/0	0	0	42
G. Edwards	6	6	0	0	0/0	0/0	0	0	36
M. Boykin W. Snead IV	4 3	0 0	4 3	0 0	0/0 0/0	0/0 0/0	0 0	0 0	24 18
N. Boyle	2	0	2	0	0/0	0/0	0	0	10
D. Bryant	2	0	2	0	0/0	0/0	0	0	12
M. Ingram II	2	2	0	0	0/0	0/0	0	0	12
C. Clark D. Duvernay	1 1	0 0	0 0	1 1	0/0 0/0	0/0 0/0	0 0	0 0	6 6
L. Fort	1	0	0	1	0/0	0/0	0	0	6
P. Queen	1	0	0	1	0/0	0/0	0	0	6
P. Ricard	1	0	1	0	0/0	0/0	0	0	6
M. Humphrey M. Judon	0 0	0 0	0 0	0 0	0/0 0/0	0/0 0/0	0 0	1 1	2 2
TEAM	55	24	27	4	52/53	26/29	2	4	468
OPPONENTS	37	12	22	3	25/30	16/24	4	0	303

L Jackson 159 1,005 6.3 501 J. Dobbins 134 405 6.0 721 G. Edwards 144 723 5.0 36 M.Ingram III 72 299 4.2 301 D. Duvernay 4 70 17.5 42 Rofffin III 12 60 5.0 19 T. McSorley 5 177 3.4 9 M. Brown 1 1 0 0.0 0 M. Brown 1 -1.0 -1.0 -1 -1.0 REGEVINC TAR NO. YDS XOE YZ M. Andrews 832 13.1 34 10 M. Andrews 833 432 13.1 34 D. Duvernay 26 20 201 10.1 39 M. Boykin 33 19 226 14.0 4.3 D. Duvernay 26 20 20.1 10.1								
J. Dobbins 134 1005 6.0 721 K. Edwards 144 723 5.0 36 M. Ingram II 72 299 4.2 301 D. Duvernay 4 70 7.5 42 R. Giffin III 12 60 5.8 39 J. Hull 12 60 5.0 71 J. McSordey 5 17 3.4 9 M. Brown 1 1 0 0 0 P. Reard 1 -1 -1.0 -7 72 DPPONENTS 382 17.40 4.6 74 M. Brown 100 58 769 13.3 70 M. Andrevs 84 50 701 12.1 39 M. Brown 100 58 769 13.3 74 M. Brown 100 58 769 13.3 74 D.Dwerney 26 20 201 10.1 39 M. Brown 10 78 5.5 14.0 434	TD 7	LONG	AVG			NO.		* RUSHING
G. Edwards 144 723 5.0 36 M. Ingram III 72 299 4.2 30t D. Duvernay 4 70 17.5 42 R. Griffin III 12 60 5.0 19 T. McSoley 5 17 3.4 9 M. Brown 1 1 0 0.0 0 M. Brown 1 1 1.0 1.0 1.0 M. Brown 32 1,740 4.6 74 74 PRCECIVINC TAR NO. VDS AVG 100 5.0 724 M. Brown 100 58 769 13.3 70t W.SeeditV 48 33 120 1.0 1.3 91 W. Brown 10 58 769 13.3 70t WS.SeeditV 48 1.20 6.7 19 N.8 N.8 1.0 1.0 1.0 1.0 1.0 1.0 1.0 1.0	9							
M. Ingran II 72 299 4.2 30t Duvernay 4 70 7.5 42 R. Griffn III 12 69 5.8 39 J.Hill 12 60 5.0 19 T. Huntley 10 23 2.3 19 T. McSorley 5 17 3.4 9 M. Brown 1 1 0.0 0 P. Ricard 1 -1 -1.0 -1 TEAM 555 3.071 5.5 721 OPPONENTS 382 17.40 4.6 74 M. Brown 100 58 769 13.3 701 M. Brown 33 19 266 14.0 431 J. Dobins 24 18 120 67 19 N. Boynin 33 19 265 14.0 431 J. Dobins 24 18 10 0 0 Brogran	6							
R. Griffin III 12 69 5.8 39 T. Huntley 10 23 2.3 19 T. McSoriey 5 17 3.4 9 M. Brown 1 1 1.0 1 M. Brown 1 1 0.0 0 P. Reard 1 -1 -1.0 -1 TEAM S5 3.071 5.5 72 OPPOMENTS 382 1.740 4.6 74 * RECEIVINC TA NO. YB AVG 100 M. Brown 100 58 769 13.3 70t W. Snead IV 48 33 432 13.1 34 D. Duernay 26 20 201 10.1 39 M. Boykn 13 9 129 14.3 344 J. Dobins 24 18 120 6.7 19 N. Bayle 13 14 14.0 14 14.0 14 J. Probeil 3 1 14 14.0	2		4.2			72		M. Ingram II
J. Hill 12 60 5.0 19 T. Huntley 10 23 2.3 19 T. McSorley 5 17 3.4 9 M. Brown 1 1 1.0 1 M. Brown 1 0 0.0 0 P.Ricard 1 -1 -1.0 -1 TEAM 555 3.071 5.5 72t OPPONENTS 382 1.740 4.6 74 RECEIVINC TAR NO. YOS AVC LONC M. Andrews 88 58 701 12.1 39 M. Brown 100 58 769 13.3 701 W. Snead IV 48 33 432 13.1 34 D. Duvernay 266 203 201 10.1 39 M. Boyin 33 19 266 14.4.0 431 J. Dobins 24 18 123 6.7 19 N. Boyin 13 11 647 7.8 16 M. Ingram II 5 5 2.01 11 14 14.0 14 J. Protch II 3 1 14 14.0<	0							
T. Hunley 10 23 2.3 19 M. Brown 1 1 1.0 1 M. Brown 1 1 0.0 0 P. Ricard 1 -1 1.0 -1 TEAM 555 3.071 5.5 72t OPPONENTS 382 1.740 4.6 74 M. Andrews 88 58 701 12.1 39 M. Brown 100 58 769 13.3 701 W. Shead IV 48 33 432 13.1 34 D. Duvernay 26 20 201 10.1 39 M. Boykin 33 19 266 14.0 431 J. Dobinis 24 18 120 6.7 19 N. Boyle 17 14 13 11 14 14.0 14 J. Probeil 3 1 12 12.0 12 12 J. Probeil	0							
T. McSorley 5 17 3.4 9 M. Brown 1 1 0 0.0 0 M. Brown 1 1 0 0.0 0 P.Ricard 1 -1 -1.0 -1 TEAM 555 3.071 5.5 72t OPPONENTS 382 1.740 4.6 74 FRCCIVINC TAR NO. VDS AVG LONC M. Andrews 88 58 701 12.1 39 M. Brown 100 58 769 13.3 701 W. Shead IV 48 33 432 13.1 34 D. Duvernay 26 20 2011 10.1 39 M. Boykin 33 19 266 14.0 433 J. Dobtins 24 18 120 11 13 34 P. Ricard 12 9 45 5.0 11 14 14.0 <td>0</td> <td></td> <td></td> <td></td> <td></td> <td></td> <td></td> <td></td>	0							
M. Brown 1 1 1 1 0 0 P. Ricard 1 -1 -1.0 -1 TEAM 555 3,071 5.5 72t OPPONENTS 382 1,740 4.6 74 FRECEVING TAR NO. VDS AVC LONC M. Brown 100 58 769 13.3 70t W. Snead IV 48 33 432 13.1 34 D. Duvernay 26 20 201 10.1 39 M. Boykin 33 19 266 14.0 43t J. Dobbins 24 18 120 6.7 19 N. Boyle 17 14 113 8.1 21 10 B. Byant 11 6 47 7.8 16 M. Ingram III 8 6 50 14.0 14 UWition 3 1 12.0 12.0 12.0 </td <td>0 0</td> <td></td> <td></td> <td></td> <td></td> <td></td> <td></td> <td></td>	0 0							
M. Skura 1 0 0.0 0 P. Ricard 1 -1 -1.0 -1. TEAM 555 3,071 5.5 72t OPPONENTS 382 1,740 4.6 74 RECEIVING TAR NO. VDS AVG LOID M. Andrews 88 58 701 12.1 39 M. Brown 100 58 769 13.3 701 W. Snead IV 48 33 432 13.1 34 D. Duvernay 26 20 201 10.1 39 M. Boykin 33 19 266 14.0 433 J. Dobins 24 18 120 6.7 19 N. Boyle 17 14 113 8.1 21 C. Edwards 13 9 129 14.3 344 P. Ricard 12 9 4.5 5.0 11 LWillingan III <td>0</td> <td></td> <td></td> <td></td> <td></td> <td></td> <td></td> <td></td>	0							
P. Ricard 1 -1 -1.0 -1 TEAM 55 3.071 5.5 72t OPPONENTS 382 1,740 4.6 74 RECEIVING TAR NO. VDS AVG LONG M. Brown 100 58 769 13.3 701 W. Snead IV 48 33 432 13.1 34 D. Duvernay 26 20 201 10.1 39 M. Boykin 33 19 266 14.0 431 J. Dobbins 24 18 120 6.7 19 N. Boyle 17 14 113 8.1 21 D. Bryant 11 6 47 7.8 16 M. Ingram II 8 6 50 31 14 14.0 14 UWBon 3 1 12 2.0 4.0 8 J. Frill 5 3.03 17.7 2.5<	0							
OPPONENTS 382 1,740 4.6 74 PRECEIVING TAR NO. VDS AVG LONG M. Brown 100 58 769 13.3 701 M. Brown 100 58 769 13.3 701 W. Snead IV 48 333 19 266 14.0 431 D. Duvernay 26 20 201 10.1 39 M. Boykin 33 19 266 14.0 431 J. Dobbins 24 18 120 6.7 19 N. Boyle 17 14 113 8.1 21 P. Ricard 12 9 44.5 5.0 11 D. Bryant 11 6 47 7.8 16 J. Proche II 3 1 12 12.0 12 L. Wilson 3 12 12.0 12 12 L. Machardin 3 5.1 3.608 <td>Ō</td> <td></td> <td></td> <td></td> <td></td> <td></td> <td></td> <td></td>	Ō							
PECELVING TAR NO. YDS AVG LONG M. Andrews 88 58 701 12.1 39 M. Brown 100 58 769 13.3 701 W. Snead IV 48 33 432 13.1 34 D. Duvernay 26 200 201 10.1 39 M. Boykin 33 19 266 14.0 431 J. Dobbins 24 18 120 6.7 19 N. Boyle 17 14 113 8.1 21 C. Edwards 13 9 129 14.3 34 P. Ricard 12 9 45 5.0 11 D. Bryant 11 6 47 7.8 16 M. Ingram II 8 6 50 8.3 18 J. Hill 5 5 2.919 11.4 701 DPOOLENTS 571 380 3.808	24	72t	5.5		3,071	555		TEAM
M. Andrews 88 58 701 12.1 39 M. Brown 100 58 769 13.3 701 W. Snead IV 48 33 432 13.1 34 D. Duvernay 26 20 201 10.1 39 M. Boykin 33 13 9266 14.0 431 J. Dobbins 24 18 120 6.7 19 N. Boyle 17 14 113 8.1 21 P. Ricard 12 9 45 5.0 11 D. Bryant 11 6 47 7.8 16 M. Ingram II 8 6 50 8.3 18 J. Hill 5 5 20 4.0 8 J. Proche II 3 1 12 12.0 12 E. Tomlinson 1 0 0.0 0 0 J. Hetres NO. YOS XOC CORe <td>12</td> <td>74</td> <td>4.6</td> <td>1</td> <td>1,740</td> <td>382</td> <td></td> <td>OPPONENTS</td>	12	74	4.6	1	1,740	382		OPPONENTS
M. Brown 100 58 769 13.3 701 W. Snead IV 48 33 432 13.1 34 D. Duvernay 26 20 201 10.1 39 M. Boykin 33 19 266 14.0 431 J. Dobbins 24 18 120 6.7 19 N. Boyle 17 14 113 8.1 21 G. Edwards 13 9 129 14.3 34 D. Bryant 11 6 47 7.8 16 M. Ingram II 8 6 50 8.3 18 J. Proche II 3 1 14 14.0 14 L. Willson 3 1.0 0.0 0 12 C. Terkimson 3 19 14.4 14.0 14 L. Willson 3 18 1.0 0 0 J. Proche II 3 3.08 10.0	TD							
W. Snead IV 48 33 432 13.1 34 D. Duvernay 26 201 10.1 39 M. Boykin 33 19 266 14.0 431 J. Dobbins 24 18 120 6.7 19 N. Boyle 17 14 113 8.1 21 C. Edwards 13 9 129 14.3 34 P. Ricard 12 9 45 5.0 11 D. Bryant 11 6 47 7.8 16 M. Ingram II 8 6 50 8.3 18 J. Hill 5 5 20 4.0 18 L.Wilson 3 1 12 12.0 12 J. Proche II 3 1 12 12.0 12 L.Wilson 3 10 0 0.0 0 ITTERCEPTIONS NO. YOF VOF VOC VOC	7							
D. Duvernay 26 20 201 10.1 39 M. Boykin 33 19 266 14.0 431 J. Dobbins 24 18 120 6.14.0 431 J. Boykin 13 9 129 14.3 34 P. Ricard 12 9 45 5.0 11 D. Bryant 11 6 47 7.8 16 M. Ingram II 8 6 50 8.3 18 J. Proche II 3 1 14 14.0 14 UPONENTS 571 380 3.00 10.0 5 P. TERCEPTIONS NO. YOS AVG LONE CONE M. Peters 4 17 4.3 12 13 5 OPPONENTS 11 58 5.3 331 12 T.Bowser 3 53 17.7 25 M. Humphrey 1 0 0.0 0 <td>8</td> <td></td> <td></td> <td></td> <td></td> <td></td> <td></td> <td></td>	8							
M. Boykin ¹ 33 19 266 14.0 431 J. Dobbins 24 18 120 6.7 19 N. Boyle 17 14 113 8.1 21 G. Edwards 13 9 129 14.3 344 P. Ricard 12 9 45 5.0 11 D. Bryant 11 6 47 7.8 16 M. Ingram II 8 6 50 8.3 18 J. Hill 14 14.0 14 L. Wilson 3 1 12 12.0 12 12 12 E. Tomlinson 1 0 0 0 0 0 0 TEAM 392 257 2,919 11.4 70 0 DPPONENTS 571 380 3,08 10.0 0 0 H. Humphrey 1 8 8.0 8 2 0 0 P. Queen<	3 0							
J. Dobbins 24 18 120 6.7 19 N. Boyle 17 14 113 8.1 21 C.Edwards 13 9 129 14.3 34 P. Ricard 12 9 45 5.0 11 D.Bryant 11 6 47 7.8 16 M. Ingram II 8 6 50 8.3 18 J.Hill 5 5 20 4.0 8 J. Proche II 3 1 14 14.0 14 LWillson 3 1 12 12.0 0 19 DPPONENTS 571 380 3.08 10.0 50 5 FINTERCEPTIONS NO. VDS AVG LONG 10 7.8 R. Boylee 1 0 0.0 0 1 1 1 T. Bowser 3 5.3 331 7 7 1 1	4							
N. Boyle 17 14 113 8.1 21 G. Edwards 13 9 129 14.3 34 P. Ricard 12 9 45 5.0 11 D. Bryant 11 6 47 7.8 16 M. Ingram II 8 6 50 8.3 18 J. Hill 5 5 20 4.0 8 J. Proche II 3 1 12 12.0 12 E. Tomlinson 1 0 0 0.0 0 TEAM 392 257 2,919 11.4 70t OPPONENTS 571 380 3,080 10.0 50 HITERCEPTIONS No. YOS AVG LONG NO M. Humphrey 1 8 8.0 8 C.Clark 1 0 0.0 0 P. Queen 1 0 0.0 0 0 1 1 0 G. Glark 1 1 0 0 1 1 0	0							
G. Edwards 13 9 129 14.3 34 P. Ricard 12 9 45 5.0 11 D. Bryant 11 6 47 7.8 16 M. Ingram II 8 6 50 8.3 18 J. Troche II 3 1 14 14.0 14 LWillson 3 1 12 12.0 12 14 14 14 14 14 14 14 14 14 14 14 14 14 14 14 16 16 17 14 18 12 11 18 18 11 16 17 14 14 14 14 14 11 11 11 11 11 <	2							
P. Ricard 12 9 45 5.0 11 D. Bryant 11 6 47 7.8 16 M. Ingram II 8 6 50 8.3 18 J. Hill 5 5 2.0 4.0 8 J. Proche II 3 1 14 14.0 14 L. Willson 3 1 12 12.0 12 E. Tomlinson 1 0 0 0.0 0 TEAM 392 257 2,919 11.4 70t OPPONENTS 571 380 3,083 10.0 50 M. Peters 4 17 4.3 12 T N. Humphrey 1 8 8.0 8 3 P. Queen 1 0 0.0 0 1 J. Ackson 10 7.8 7.8 25 OPPONENTS 11 58 5.3 331 V OFFIN	Ō							
M. Ingram II 8 6 50 8.3 18 J. Hill 5 5 20 4.0 8 J. Proche II 3 1 14 14.0 14 L. Willson 3 1 12 12.0 12 E. Tomlinson 1 0 0 0.0 0 TEAM 392 257 2,919 11.4 70t OPPONENTS 571 380 3,608 10.0 50 M. Humphrey 1 8 8.0 8 6 M. Humphrey 1 8 8.0 8 6 C. Clark 1 0 0.0 0 0 P. Queen 1 0 0.0 0 1 L. Jackson 10 7 7 25 M. Humphrey 1 1 0 0 1 J. Satkson 10 7 8 7.8 25 J	1							
J. Hill 5 5 20 4.0 8 J. Proche II 3 1 14 14.0 14 Willson 3 1 12 12.0 12 E. Tomlinson 1 0 0 0.0 0 0 TEAM 392 257 2.919 11.4 70t OPPONENTS 571 380 3,608 10.0 50 FINERCEPTIONS NO. YOS AVG LONG 0 M. Peters 4 17 4.3 12 5 M. Humphrey 1 8 8.0 8 2 C. Clark 1 0 0.0 0 1 TEAM 10 78 7.8 25 0 OPPONENTS 11 58 5.3 33t 1 L Jackson 1 1 0 0 1 1 L Jackson 1 0 0 1<	2						1	
J. Proche II 3 1 14 14.0 14 L. Willson 3 1 12 12.0 12 E. Tomlinson 1 0 0 0.0 0 TEAM 392 257 2,919 11.4 70t OPPONENTS 571 380 3,808 10.0 50 M. Peters 4 17 4.3 12 T. Rowser 3 53 17.7 25 M. M. Humphrey 1 8 8.0 8 C. O.Queen 1 0 0.0 0 TEAM P. Queen 1 0 0.0 0 TEAM P. Gueson 10 7.8 7.8 25 OPPONENTS 11 58 5.3 331 OFFENSIVE FUMBLES FUM LST REC L. Jackson 1 1 0 1 S. Githin III 0 0 1 1 0 S. Kora 1 0 0	0							
L Willson 3 1 12 12.0 12 E. Tomiinson 1 0 0 0 0.0 0 TEAM 392 257 2,919 11.4 70t OPPONENTS 571 380 3,808 10.0 50 M. Peters 4 17 4.3 12 T. Bowser 3 53 17.7 25 M. Humphrey 1 8 8.0 8 C. Clark 1 0 0.0 0 P. Queen 1 0 0 0.0 0 TEAM 0 0 78 7.8 25 OPPONENTS 11 58 5.3 331 POFFENSIVE FUMBLES FUMBLES FUM 44 Q. Griffin III 1 0 G. Edwards 1 1 0 Q. Clark 1 0 0 M. Ingram II 0 0 0 P. Mekari 1 0 0 M. Skura 44 0 QUE 0 0 P. Mekari 1 0 M. Bayle 0 N. Bayle 0 Q. QUE 0 QPONENTS 2 TEAM 22 D. QUE 0 QPONENTS 1 B. Bozeman 0 Q. QUE 1 M. Andrews 2 Q. QUE 2 TEAM 53 2,368 44.7 42.3 1 22 FUM 25 7 TEAM 53 2,368 44.7 42.3 1 22 FEAM 0 QPONENTS 1 P. Teitillo 2 P. Mekari 2 D. QUENTS 1 P. Moter 1 P. Millop 2 D. QUENTS 61 2,288 44.5 42.5 1 22 PUNT RETURNS RET FC VDS AVG LONG D. Duvernay 4 2 465 40.6 6 14 72 FUNT RETURNS RET FC VDS AVG LONG D. Duvernay 21 578 27.5 931 M. Brown 1 30 30.0 30 D. Duvernay 21 578 27.5 931 M. Brown 1 30 30.0 30 M. Shored IV 1 5 D. Duvernay 21 578 27.5 931 M. Brown 1 S. Soch 23 613 26.7 931 OPPONENTS 30 634 21.1 66 FIELD GOLS 1-19	0							
E. Tomilison 1 0 0.0 0 TEAM 392 257 2,919 11.4 70t OPPONENTS 571 380 2,008 10.0 50 M. Peters 4 17 4.3 12 7.5 Bowser 3 33 17.7 25 M. Humphrey 1 8 8.0 8 C. Clark 1 0 0.0 0 P. Queen 1 0 0.0 0 DPPONENTS 11 58 5.3 331 P OFFENSIVE FUMBLES FUM LST REC L. Jackson 10 4 4 7 OPPONENTS 11 58 5.3 331 D OFFENSIVE FUMBLES FUM LST REC L. Jackson 1 0 1 0 J. Smith 0 0 1 0 1 M. Igrarn II 0 0 1<	0							
TEAM 392 257 2,919 11.4 70t OPPONENTS 571 380 3,008 10.0 50 INTERCEPTIONS NO. YDS AVG LONG M. Peters 4 17 4.3 12 T. Bowser 3 53 17.7 25 M. Humphrey 1 8 8.0 8 C. Clark 1 0 0.0 0 POPPONENTS 11 58 5.3 33t POFFENSIVE FUMBLES FUM LST REC L. Jackson L. Jackson 10 4 4 R. Griffin III 1 1 0 J. Smith 0 0 1 1 0 1 C. Clark 1 0 0 1 1 M. Peters 1 0 0 1 1 M. Skura 4 0 0 1 1 M. Skura 1	0							
OPPONENTS 571 380 5,808 10.0 50 FINTERCEPTIONS NO. YDS AVG LONG M. Peters 4 17 4.3 12 T. Bowser 3 53 17.7 25 M. Humphrey 1 8 8.0 8 C. Clark 1 0 0.0 0 P. Queen 1 0 0.0 0 TEAM 10 78 7.8 25 OPPONENTS 11 58 5.3 331 POFFENSIVE FUMBLES FUM LST REC L. Jackson 1 1 0 0 G. Edwards 1 1 0 0 J. Smith 0 0 1 1 N. Peters 1 0 0 0 M. Skura 4 0 0 1 P. Mekari 1 0 0 1 N. Shout<	27						30	
INTERCEPTIONS NO. YDS AVG LONG M. Peters 4 17 4.3 12 I. Bowser 3 53 17.7 25 M. Humphrey 1 8 8.0 8 C. Clark 1 0 0.0 0 P. Queen 1 0 0.0 0 TEAM 10 78 7.8 25 OPPONENTS 11 58 5.3 33t PIFEINIVE FUMBLES FUM LST REC L L. Jackson 10 4 4 R.Griffin III 0 0 J. Smith 0 0 1 1 0 0 J. Skura 4 0 0 1 0 0 M. Ingram II 0 0 0 1 1 0 M. Skura 2 0 0 1 1 0 N. Bayle 0 0 <td< td=""><td>22</td><td></td><td></td><td></td><td></td><td></td><td></td><td></td></td<>	22							
M. Peters 4 17 4.3 12 T. Bowser 3 53 17.7 25 M. Humphrey 1 8 8.0 8 C. Clark 1 0 0.0 0 P. Queen 1 0 0.0 0 P. Queen 1 0 0.0 0 TEAM 10 78 7.8 25 OPPONENTS 11 58 5.3 33t #OFFENSIVE FUMBLES FUM LST REC L. Jackson 10 4 4 R. Griffin III 1 1 0 P. Ricard 1 1 0 0 Sicard 1 0 1 0 C. Clark 1 0 0 0 M. Peters 1 0 0 0 M. Retari 1 0 0 0 N. Retari 1 0 0 1 N. Peters 1 0 0 1 N. Bolye </td <td>TD</td> <td>LONG</td> <td>AVG</td> <td></td> <td></td> <td></td> <td></td> <td>* INTERCEPTIONS</td>	TD	LONG	AVG					* INTERCEPTIONS
M. Humphrey 1 8 8.0 8 C. Clark 1 0 0.0 0 P. Queen 1 0 0.0 0 TEAM 10 78 7.8 25 OPPONENTS 11 58 5.3 33t P OFFENSIVE FUMBLES FUM LST REC L. Jackson 10 4 4 Right 1 1 0 P. Ricard 1 1 0 Stard 1 0 0 J. Smith 0 0 1 M. Peters 1 0 0 M. Rayran II 0 0 1 M. Skura 4 0 0 P. Mekari 1 0 0 N. Shoyle 0 0 1 B. Bozeman 0 0 1 W. Snead IV 1 0 0 M. Andrews 2 0 0 1 V. Snead IV 1 0 0 5 J. Townsend 2 0 2 5 J. Townsend 2 0 2 5 J. Problims 2	0							
C. Clark 1 0 0.0 0 P. Queen 1 0 0.0 0 TEAM 10 78 7.8 25 OPPONENTS 11 58 5.3 33t FOFENSIVE FUMBLES FUM LST REC L. Jackson 10 4 4 R. Griffin III 1 1 0 P. Ricard 1 1 0 0 S. Edwards 1 0 0 1 C. Clark 1 0 0 0 M. Peters 1 0 0 0 M. Ingram II 0 0 0 1 N. Bayle 0 0 1 1 T. Huntley 0 0 1 0 B. Bozeman 0 0 1 1 M. Andrews 2 0 0 2 J. Doubbins 2 0 0 2	0	25	17.7		53			T. Bowser
P. Queen 1 0 0.0 0 TEAM 10 78 7.8 25 OPPONENTS 11 58 5.3 33t CFFENSIVE FUMBLES FUM LST REC L. Jackson 10 4 4 R Griffin III 1 1 0 P. Ricard 1 1 0 0 G. Edwards 1 1 0 1 Smith 0 0 1 1 O. Clark 1 0 1 0 M. Ingram II 0 0 0 1 Negram II 0 0 1 0 N. Boyle 0 0 1 0 0 R. Bozeman 0 0 1 0 0 M. Andrews 2 0 0 1 1 PUNTING NO. YDS AVG NET IM LG <	0							
TEAM 10 78 7.8 25 OPPONENTS 11 58 5.3 33t FOFFENSIVE FUMBLES FUM LST REC L Jackson 10 4 4 Rightin III 1 1 0 P. Ricard 1 1 0 Smith 0 0 1 Clark 1 0 0 M. Peters 1 0 0 M. Ingram II 0 0 0 M. Skura 4 0 0 N. Skura 0 0 1 P. Mekari 1 0 0 N. Boyle 0 0 1 B. Bozeman 0 0 1 W. Snead IV 1 0 0 M. Andrews 2 0 2 J. Doubbins 2 0 2 V. Tead IV 53 2,368 44.7 42.3	0							
OPPONENTS 11 58 5.3 33t * OFENSIVE FUMBLES FUM LST REC L. Jackson 10 4 4 R. Griffin III 1 1 0 P. Ricard 1 1 0 S. Griffin III 1 1 0 J. Smith 0 0 1 C. Clark 1 0 0 M. Peters 1 0 0 M. Ingram II 0 0 0 N. Boyle 0 0 1 P. Mekari 1 0 0 N. Boyle 0 0 1 T. Huntley 0 0 1 B. Bozeman 0 0 1 M. Andrews 2 0 0 J. Doubbins 2 0 2 V. DPOPONENTS 33 12 11 * PUNTING NO. YDS AVG 1 <	0							
✓ OFFENSIVE FUMBLES FUM LST REC L. Jackson 10 4 4 R. Griffin III 1 1 0 P. Ricard 1 1 0 G. Edwards 1 1 0 J. Smith 0 0 1 C. Clark 1 0 1 M. Ingram II 0 0 2 M. Kura 4 0 0 N. Boyle 0 0 1 T. Phillips 0 0 1 B. Bozeman 0 0 1 W. Andrews 2 0 0 J. Dobbins 2 0 0 M. Andrews 2 0 0 J. Townsend 2 100 0 J. Townsend 2 100 0 J. Townsend 2 100 5 J. Townsend 2 100 5 J. Prochel II	0 2							
L. Jackson 10 4 4 R. Griffin III 1 1 0 P. Ricard 1 1 0 G. Edwards 1 1 0 J. Smith 0 0 1 C. Clark 1 0 1 M. Peters 1 0 0 M. Skura 4 0 0 P. Mekari 1 0 0 N. Boyle 0 0 1 T. Phillips 0 0 1 T. Huntley 0 0 1 B. Sozeman 0 0 1 W. Snead IV 1 0 0 M. Andrews 2 0 2 J. Dobbins 2 0 2 TEAM 22 7 14 OPPONENTS 33 12 11 FUNTING NO. YOS AVG NC S. Koch 51 2,268 44.5 40.5 61 S. Koch 53 2,368 44.7 42.3 1 22 S. Team 53 2,368 44.7 42.3 1 22 J. Townsend	TD							
R. Griffin III 1 1 0 P. Ricard 1 1 0 G. Edwards 1 1 0 J. Smith 0 0 1 C. Clark 1 0 0 M. Peters 1 0 0 M. Skura 4 0 0 P. Mekari 1 0 0 N. Boyle 0 0 1 T. Huntley 0 0 1 B. Bozeman 0 0 1 W. Snead IV 1 0 0 M. Andrews 2 0 0 J. Dobbins 2 0 2 J. Dobbins 2 0 0 J. Townsend 2 0 0 J. Townsend 2 0 0 J. Townsend 23 16 198 8.6 J. Prochell 23 16 198 8.6 J. Prochell 23 16 198 8.6 J. Dromsend 21 578 27.5 931 J. Prochell 23 16 198 8.6 J. Dromsend 21 577 28 <td>0</td> <td></td> <td></td> <td></td> <td></td> <td></td> <td></td> <td></td>	0							
P. Ricard 1 1 0 G. Edwards 1 1 0 J. Smith 0 0 1 C. Clark 1 0 1 M. Peters 1 0 0 M. Ingram II 0 0 2 M. Skura 4 0 0 P. Mekari 1 0 0 N. Boyle 0 0 1 T. Phillips 0 0 1 Bozeman 0 0 1 W. Andrews 2 0 0 J. Dobbins 2 0 2 J. Dobbins 2 0 0 J. Townsend 2 0 0 J. Townsend 2 1 1 PUNTING NO. YDS AVG NC J. Townsend 2 10 0 1. Tendite 2 1 2 59 OPPONENTS 53 2,368 44.7 42.3 1 22 J. Townsend 2 100 5.7 28 D. Duvernay 4 2 46 11.5 19 TEAM 23 16 <t< td=""><td>0</td><td></td><td></td><td></td><td></td><td></td><td></td><td></td></t<>	0							
G. Edwards 1 1 0 J. Smith 0 0 1 M. Peters 1 0 0 M. Ryarn II 0 0 2 M. Skura 4 0 0 P. Mekari 1 0 0 N. Skura 4 0 0 P. Mekari 1 0 0 T. Phillips 0 0 1 T. Huntley 0 0 1 Bozeman 0 0 1 W. Snead IV 1 0 0 M. Andrews 2 0 2 J. Dobbins 2 0 2 TEAM 2100 50.0 37.0 0 S. Koch 51 2,268 44.5 42.5 1 22 OPPONENTS 53 2,368 44.7 42.3 1 22 J. Townsend 2 100 50.0 37.0 0 55 TEAM 53 2,368 44.7 42.3 1 22 59 OPPONENTS 61 2,838 46.5 40.6 6 14 72 J. Proche II 23	Ō							
C. Clark 1 0 1 M. Peters 1 0 0 M. Ingram II 0 0 2 M. Skura 4 0 0 P. Mekari 1 0 0 N. Boyle 0 0 1 T. Phillips 0 0 1 B. Bozeman 0 0 1 W. Andrews 2 0 0 J. Dobbins 2 0 0 M. Andrews 2 0 0 J. Dobbins 2 0 0 TEAM 25 7 14 OPPONENTS 33 12 11 * PUNTING NO. YDS AVG NET TB IN L6 S. Koch 51 2,268 44.5 42.5 1 22 59 OPPONENTS 51 2,838 46.5 40.6 6 14 72 PUNT RETURNS RET FC YDS AVG LONG 0 0 </td <td>0</td> <td>0</td> <td>1</td> <td></td> <td>1</td> <td></td> <td></td> <td>G. Edwards</td>	0	0	1		1			G. Edwards
M. Peters 1 0 0 M. Ingram II 0 0 2 M. Skura 4 0 0 P. Mekari 1 0 0 P. Mekari 1 0 0 P. Mekari 1 0 0 P. Mekari 0 0 1 P. Mekari 0 0 1 T. Phillips 0 0 1 Sozeman 0 0 1 W. Snead IV 1 0 0 M. Andrews 2 0 2 J. Dobbins 2 0 2 TEAM 25 7 14 OPPONENTS 33 12 11 * PUNTING NO. YDS AVG NET TB N L6 S. Koch 51 2,268 44.5 42.3 1 22 59 J. Townsend 2 100 50.0 37.0 0 55 TEAM 23 16 198 8.6<	0							
M. Ingram II 0 0 2 M. Skura 4 0 0 P. Mekari 1 0 0 N. Boyle 0 0 1 T. Phillips 0 0 1 T. Phillips 0 0 1 Starsen 0 0 1 B. Bozeman 0 0 1 W. Snead IV 1 0 0 M. Andrews 2 0 0 J. Dobbins 2 0 2 J. Dobbins 2 0 2 J. Dobbins 2 0 2 J. Domberts 33 12 11 PUNTING NO. YDS AVG NET S. Koch 51 2,268 44.5 42.5 1 22 J. Townsend 2 10 5.5 1 22 59 OPPONENTS 61 2,838 46.5 40.6 6 14 72 J. Proche II 23 16 198 8.6 20 D. Duvernay 4 2 46 11.5 19 TEAM 27 18 244 9.0	0							
M. Skura 4 0 0 P. Mekari 1 0 0 N. Boyle 0 0 1 T. Phillips 0 0 1 B. Bozeman 0 0 1 W. Snead IV 1 0 0 M. Andrews 2 0 0 J. Dobbins 2 0 2 TEAM 25 7 14 OPPONENTS 33 12 11 * PUNTING NO. YDS AVG NET TB IN L6 S. Koch 51 2,268 44.5 42.5 1 22 59 J. Townsend 2 100 50.0 37.0 0 0 55 J. Townsend 2 100 50.0 37.0 0 0 55 J. Proche II 23 16 198 8.6 20 0 D. Duvernay 4 2 46 11.5 19 TEAM 27 18 244 9.0 20 OPPONENTS 19 20 108 5.7 28 * KICKOFF RETURNS NO. YDS AVG LO	0							
P. Mekari 1 0 0 N. Boyle 0 0 1 T. Phillips 0 0 1 T. Huntley 0 0 1 B. Bozeman 0 0 1 W. Snead IV 1 0 0 M. Andrews 2 0 2 TEAM 25 7 14 OPPONENTS 33 12 11 * PUNTING NO. YDS AVG NET TB IN L6 S. Koch 51 2,268 44.5 42.5 1 22 59 J. Townsend 2 100 50.0 37.0 0 0 55 J. Townsend 2 100 50.0 37.0 0 0 57 J. Proche II 23 16 198 8.6 20 D. Duvernay 4 2 46 11.5 19 TEAM 27 18 244 9.0 20 OPPONENTS 19 20 108 5.7 28 * KICKOFF RETURNS NO. YDS AVG LONG D. Duvernay 21 578 27.5 <td>0</td> <td></td> <td></td> <td></td> <td></td> <td></td> <td></td> <td></td>	0							
N. Boyle 0 0 1 T. Phillips 0 0 1 T. Huntley 0 0 1 B. Bozeman 0 0 1 W. Snead IV 1 0 0 M. Andrews 2 0 0 J. Dobbins 2 0 2 TEAM 25 7 14 OPPONENTS 33 12 11 * PUNTING NO. YDS AVG NET TB IN LG S. Koch 51 2,268 44.5 42.5 1 22 59 OPPONENTS 33 12 11 - - - J. Townsend 2 10 50.0 37.0 0 55 TEAM 53 2,368 44.7 42.3 1 22 59 OPPONENTS 61 2,838 46.5 40.6 6 14 72 PUNT RETURNS RET FC YB AVG LONG D. Duvernay 4 2 46 11.5 19 TEAM 27 18 244 9.0 20 DPPOONENTS 19 <td>0 0</td> <td></td> <td></td> <td></td> <td></td> <td></td> <td></td> <td></td>	0 0							
T. Phíllips 0 0 1 T. Huntley 0 0 1 B. Bozeman 0 0 1 W. Snead IV 1 0 0 M. Andrews 2 0 0 J. Dobbins 2 0 2 TEAM 25 7 14 OPPONENTS 33 12 11 PUNTING NO. YDS AVG NET S. Koch 51 2,268 44.5 1 22 J. Townsend 2 100 50.0 37.0 0 0 J. Townsend 2 100 50.0 37.0 0 0 55 TEAM 53 2,368 44.7 42.3 1 22 59 OPPONENTS 61 2,838 46.5 40.6 6 14 J. Proche II 23 16 198 8.6 20 D. Duvernay 4 2 46 11.5 19 TEAM 27 18 244 9.0 20 OPPONENTS 19 20 108 5.7 28 * KICKOFF RETURNS NO. YDS AVG <td>0</td> <td></td> <td></td> <td></td> <td></td> <td></td> <td></td> <td></td>	0							
T. Huntley 0 0 1 B. Bozeman 0 0 1 W. Snead IV 1 0 0 M. Andrews 2 0 2 TEAM 25 7 14 OPPONENTS 33 12 11 * PUNTING NO. YDS AVG NET TB IN L6 S. Koch 51 2,268 44.5 42.5 1 22 59 J. Townsend 2 100 50.0 37.0 0 0 55 TEAM 53 2,368 44.7 42.3 1 22 59 OPPONENTS 61 2,838 46.5 40.6 6 14 72 J. Proche II 23 16 198 8.6 20 D. Duvernay 4 2 46 11.5 19 TEAM 27 18 244 9.0 20 OPPONENTS 19 20 108 5.7 28 * KICKOFF RETURNS NO. YDS AVG LONG D. Duvernay 21 578 27.5 93t M. Brown 1 30 30	0							
B. Bozeman 0 0 1 W. Snead IV 1 0 0 M. Andrews 2 0 0 J. Dobbins 2 0 2 TEAM 25 7 14 OPPONENTS 33 12 11 PUNTING NO. YDS AVG NET TB IN LG S. Koch 51 2,268 44.5 42.5 1 22 59 J. Townsend 2 100 50.0 37.0 0 0 55 TEAM 53 2,368 44.7 42.3 1 22 59 OPPONENTS 61 2,838 46.5 40.6 6 14 72 PUNT RETURNS RET FC YB AVG LONG D.0 D 0 0 0 0 0 0 0 D DU DUVernay 1 5 7 28 VE<	0							
W. Snead IV 1 0 0 M. Andrews 2 0 0 J. Dobbins 2 0 2 TEAM 25 7 14 OPPONENTS 33 12 11 P UNTING NO. YDS AVG NET TB IN LG S. Koch 51 2,268 44.5 1 22 59 J. Townsend 2 100 50.0 37.0 0 0 55 TEAM 53 2,368 44.7 42.3 1 22 59 J. Townsend 2 100 50.0 37.0 0 0 55 TEAM 53 2,368 44.7 42.3 1 22 59 J. Froche II 23 16 198 8.6 20 D. Duvernay 4 2 46 11.5 19 TEAM 27 18 244 9.0 20 OPPONENTS 19 20 108 5.7 28 * KICKOFF RETURNS NO. YDS AVG LONG D. Duvernay 21 578 27.5 93t M. Brown<	Ő							
J. Dobbins 2 0 2 TEAM 25 7 14 OPPONENTS 33 12 11 * PUNTING NO. YDS AVG NET TB IN LG S. Koch 51 2,268 44.5 42.5 1 22 59 J. Townsend 2 100 50.0 37.0 0 0 55 TEAM 53 2,368 44.7 42.3 1 22 59 OPPONENTS 61 2,838 46.5 40.6 6 14 72 * PUNT RETURNS RET FC YDS AVG LONG J. Proche II 23 16 198 8.6 20 0 0 00 00 00 00 00 00 00 00 00 00 00 00 00 00 00 00 00 00 30 30.0 30 0.0	0		0		1			
TEAM OPPONENTS 25 33 7 12 14 11 ♥ PUNTING NO. YDS AVG NET TB IN LG \$2. Koch 51 2,268 44.5 42.5 1 22 59 J. Townsend 2 100 50.0 37.0 0 0 55 TEAM 53 2,368 44.7 42.3 1 22 59 OPPONENTS 61 2,838 46.5 40.6 6 14 72 * PUNT RETURNS RET FC YDS AVG LONG D. Duvernay 4 2 46 11.5 19 TEAM 27 18 244 9.0 20 OPPONENTS 19 20 108 5.7 28 * KICKOFF RETURNS NO. YDS AVG LONG D. Duvernay 21 578 27.5 93t M. Brown 1 30 30.0	0							
OPPONENTS 33 12 11 * PUNTING NO. VDS AVG NET TB IN LG S. Koch 51 2,268 44.5 42.5 1 22 59 J. Townsend 2 100 50.0 37.0 0 0 55 TEAM 53 2,368 44.7 42.3 1 22 59 OPPONENTS 61 2,838 46.5 40.6 6 14 72 PUNT RETURNS RET FC VDS AVG LONG J. Proche II 23 16 198 8.6 20 D. Duvernay 4 2 46 11.5 19 TEAM 27 18 244 9.0 20 D. Duvernay 21 578 27.5 93t M. Brown 1 30 30.0 30 W. Snead IV 1 5 5.0 5	0							
▶ PUNTING NO. YDS AVG NET TB IN LG S. Koch 51 2,268 44.5 42.5 1 22 59 J. Townsend 2 100 50.0 37.0 0 0 55 TEAM 53 2,368 44.7 42.3 1 22 59 OPPONENTS 61 2,838 46.5 40.6 6 14 72 P PUNT RETURNS RET FC YDS AVG LONG J. Proche II 23 16 198 8.6 20 D. Duvernay 4 2 46 11.5 19 TEAM 27 18 244 9.0 20 OPPONENTS 19 20 108 5.7 28 * KICKOFF RETURNS NO. YDS AVG LONG D. Duvernay 21 578 27.5 93t M. Brown 1 30	0 0							
S. Koch 51 2,268 44.5 42.5 1 22 59 J. Townsend 2 100 50.0 37.0 0 0 55 TEAM 53 2,368 44.7 42.3 1 22 59 OPPONENTS 61 2,838 46.7 42.3 1 22 59 PUNT RETURNS RET FC VDS AVG LONG J. Proche II 23 16 198 8.6 20 D. Duvernay 4 2 46 11.5 19 TEAM 27 18 244 9.0 20 OPPONENTS 19 20 108 5.7 28 * KICKOFF RETURNS NO. YDS AVG LONG D. Duvernay 21 578 27.5 93t M. Brown 1 30 30.0 30 W. Brown 1 5 5.0 5 <td< td=""><td></td><td></td><td></td><td></td><td></td><td>1/2.0</td><td></td><td></td></td<>						1/2.0		
J. Townsend 2 100 50.0 37.0 0 0 55 TEAM 53 2,368 44.7 42.3 1 22 59 OPPONENTS 61 2,838 44.7 42.3 1 22 59 PUNT RETURNS RET FC VPS AVG LONG J. Proche II 23 16 198 8.6 20 D. Duvernay 4 2 46 11.5 19 TEAM 27 18 244 9.0 20 OPPONENTS 19 20 108 5.7 28 * KICKOFF RETURNS NO. YDS AVG LONG D. Duvernay 21 578 27.5 93t M. Brown 1 30 30.0 30 W. Brown 23 613 26.7 93t OPPONENTS 30 634 21.1 66 * FIELD GOALS 1-19 20	B							
TEAM 53 2,368 44.7 42.3 1 22 59 OPPONENTS 61 2,838 46.5 40.6 6 14 72 * PUNT RETURNS RET FC YDS AVG LONG J. Proche II 23 16 198 8.6 20 D. Duvernay 4 2 46 11.5 19 TEAM 27 18 244 9.0 20 OPPONENTS 19 20 108 5.7 28 * KICKOFF RETURNS NO. YDS AVG LONG D. Duvernay 21 578 27.5 93t M. Brown 1 30 30.0 30 W. Snead IV 1 5 5.0 5 TEAM 23 613 26.7 93t OPPONENTS 30 64 21.1 66 * FIELD GOALS 1-19 20-29 30-39 40-49 <	0							
OPPONENTS 61 2,838 46.5 40.6 6 14 72 * PUNT RETURNS RET FC YDS AVG LONG J. Proche II 23 16 198 8.6 20 D. Duvenay 4 2 46 11.5 19 TEAM 27 18 244 9.0 20 OPPONENTS 19 20 108 5.7 28 * KICKOFF RETURNS NO. YDS AVG LONG D. Duvenay 21 578 27.5 93t M. Brown 1 30 30.0 30 W. Brown 1 5 5.0 5 TEAM 23 613 26.7 93t OPPONENTS 30 634 21.1 66 * FIELD GOALS 1-19 20-29 30-39 40-49	0							
* PUNT RETURNS RET FC YDS AVG LONG J. Proche II 23 16 198 8.6 20 D. Duvernay 4 2 46 11.5 19 TEAM 27 18 244 9.0 20 OPPONENTS 19 20 108 5.7 28 * KICKOFF RETURNS NO. YDS AVG LONG D. Duvernay 21 578 27.5 93t M. Brown 1 30 30.0 30 W. Snead IV 1 5 5.0 5 TEAM 23 613 26.7 93t OPPONENTS 30 634 21.1 66 * FIELD GOALS 1-19 20-29 30-39 40-49	Ő							
J. Proche II 23 16 198 8.6 20 D. Duvernay 4 2 46 11.5 19 TEAM 27 18 244 9.0 20 OPPONENTS 19 20 108 5.7 28 * KICKOFF RETURNS NO. YDS AVG LONG D. Duvernay 21 578 27.5 93t M. Brown 1 30 30.0 30 W. Brown 1 5 5.0 5 TEAM 23 613 26.7 93t OPPONENTS 30 634 21.1 66 * FIELD GOALS 1-19 20-29 30-39 40-49	TD	LONG		YDS				
TEAM 27 18 244 9.0 20 OPPONENTS 19 20 108 5.7 28 * KICKOFF RETURNS NO. YDS AVG LONG D. Duvernay 21 578 27.5 93t M. Brown 1 30 30.0 30 W. Snead IV 1 5 5.0 5 TEAM 23 613 26.7 93t OPPONENTS 30 644 21.1 66 * FIELD GOALS 1-19 20-29 30-39 40-49	0	20	8.6	198	16	23		J. Proche II
OPPONENTS 19 20 108 5.7 28 * KICKOFF RETURNS NO. YDS AVG LONG D. Duvernay 21 578 27.5 93t M. Brown 1 30 30.0 30 W. Snead IV 1 5 5.0 5 TEAM 23 613 26.7 93t OPPONENTS 30 634 21.1 66 * FIELD GOALS 1-19 20-29 30-39 40-49	0							
* KICKOFF RETURNS NO. YDS AVG LONG D. Duvernay 21 578 27.5 93t M. Brown 1 30 30.0 30 W. Snead IV 1 5 5.0 5 TEAM 23 613 26.7 93t OPPONENTS 30 634 21.1 66 * FIELD GOALS 1-19 20-29 30-39 40-49	0							
D. Duvernay 21 578 27.5 93t M. Brown 1 30 30.0 30 W. Snead IV 1 5 5.0 5 TEAM 23 613 26.7 93t OPPONENTS 30 634 21.1 66 * FIELD GOALS 1-19 20-29 30-39 40-49	0						1	
M. Brown 1 30 30.0 30 W. Snead IV 1 5 5.0 5 TEAM 23 613 26.7 93t OPPONENTS 30 634 21.1 66 * FIELD GOALS 1-19 20-29 30-39 40-49	TD							
W. Snead IV 1 5 5.0 5 TEAM 23 613 26.7 93t OPPONENTS 30 634 21.1 66 * FIELD GOALS 1-19 20-29 30-39 40-49	1							
TEAM 23 613 26.7 93t OPPONENTS 30 634 21.1 66 * FIELD GOALS 1-19 20-29 30-39 40-49	0							
OPPONENTS 30 634 21.1 66 * FIELD GOALS 1-19 20-29 30-39 40-49	0							
* FIELD GOALS 1-19 20-29 30-39 40-49	0							
J. Tucker 0/0 8/8 6/7 9/9	50+ 3/5							
TEAM 0/0 8/8 6/7 9/9	3/5							
OPPONENTS 0/0 4/4 5/6 7/10	0/4							

2-Pt Conv: J. Dobbins 1, J. Dobbins 1, TM 2-2, OPP 4-6

SACKS: M. Judon 6.0, C. Campbell 4.0, P. Queen 3.0, Y. Ngakoue 3.0, J. Ward 3.0, P. McPhee 3.0, M. Humphrey 2.5, C. Board 2.5, D. Elliott 2.5, J. Ferguson 2.0, T. Bowser 2.0, C. Clark 1.5, D. Wolfe 1.0, M. Peters 1.0, J. Madubuike 1.0, J. Smith 1.0, TM 39.0, OPP 32.0

* PASSING	ATT	CMP	YDS	CMP%	YDS/ATT	TD	TD%	INT	INT%	LONG	SACK/LOST	RATING
L. Jackson	376	242	2,757	64.4	7.3	26	6.9	9	2.4	47	29.0/160	99.3
R. Griffin III	14	8	42	57.1	3.0	0	0.0	2	14.3	9	3.0/20	22.6
T. McSorley	10	3	90	30.0	9.0	1	10.0	0	0.0	70t	0.0/0	97.9
T. Huntley	5	3	15	60.0	3.0	0	0.0	0	0.0	8	0.0/0	64.6
S. Koch	1	1	15	100.0	15.0	0	0.0	0	0.0	15	0.0/0	118.8
TEAM	406	257	2,919	63.3	7.2	27	6.7	11	2.7	70t	32/180	95.7
OPPONENTS	596	380	3.808	63.8	6.4	22	3.7	10	1.7	50	39/272	87.2

2020 REGULAR SEASON DEFENSIVE STATISTICS

2020 REGULAR SEASON BALTIMORE RAVENS DEFENSIVE STATS (THROUGH WEEK 17)													
PLAYER	TOTAL	TKL.	ASST	TFL	SACKS/YDS.	QBH	FR	FF	INT./YDS.	PD			
Queen, Patrick	105	65	40	9	3.0/17.0	10	2	2	1/0	2			
Clark, Chuck	96	57	39	3	1.5/11.0	4	3	2	1/0	4			
Humphrey, Marlon	82	70	12	4	2.5/14.5	4	0	8	1/8	11			
Elliott, DeShon	80	51	29	3	2.5/14.0	5	0	2	0/0	4			
Peters, Marcus	52	46	6	1	1.0/10.0	1	2	4	4/17	9			
Wolfe, Derek	51	19	32	6	1.0/5.0	4	1	0	0/0	2			
Judon, Matthew	50	32	18	9	6.0/44.0	21	0	0	0/0	2			
Fort, L.J.	46	28	18	2	0.0/0.0	1	2	1	0/0	2			
Harrison, Malik	36	21	15	1	0.0/0.0	0	0	0	0/0	1			
Bowser, Tyus	34	17	17	4	2.0/23.0	14	0	0	3/53	5			
McPhee, Pernell	34	26	8	3	3.0/22.0	15	0	0	0/0	1			
Williams, Brandon	33	19	14	2	0.0/0.0	1	0	0	0/0	2			
Ferguson, Jaylon	30	21	9	7	2.0/25.0	5	1	0	0/0	1			
Campbell, Calais	28	18	10	5	4.0/27.5	10	0	0	0/0	6			
Averett, Anthony	27	22	5	0	0.0/0.0	0	0	0	0/0	7			
Smith, Jimmy	27	23	4	2	1.0/1.0	1	1	0	0/0	1			
Board, Chris	24	15	9	2	2.5/11.0	5	0	1	0/0	1			
Madubuike, Justin	19	11	8	2	1.0/7.0	2	0	0	0/0	0			
Ellis, Justin	17	6	11	0	0.0/0.0	0	0	0	0/0	1			
Ward, Jihad	16	7	9	4	3.0/23.0	8	0	0	0/0	2			
Williams, Tramon	13	10	3	0	0.0/0.0	2	0	0	0/0	1			
Ngakoue, Yannick	11	11	0	2	3.0/17.0	3	0	2	0/0	1			
Harris, Davontae	8	7	1	0	0.0/0.0	0	0	0	0/0	1			
Bonds, Terrell	5	5	0	0	0.0/0.0	0	0	0	0/0	0			
Gilchrist, Marcus	3	3	0	0	0.0/0.0	0	0	0	0/0	0			
Levine Sr., Anthony	3	3	0	0	0.0/0.0	0	1	0	0/0	0			
Washington, Broderick	2	0	2	0	0.0/0.0	0	0	0	0/0	0			
Young, Tavon	2	2	0	0	0.0/0.0	0	0	0	0/0	0			
Crawford, Aaron	1	0	1	0	0.0/0.0	0	0	0	0/0	0			
Dorsey, Khalil	1	1	0	0	0.0/0.0	0	0	0	0/0	0			
TOTALS	936	616	320	71	39.0/272.0	116	13	22	10/78	67			

ASST=Assist, TFL=Tackle for a Loss, Int.=Interception, FR=Fumble Recovery, FF=Forced Fumble, PD=Pass Defense

	2020 RAVENS S	PECIAL T	EAMS						DEFENSIVE STATS	BY RANK				
POS.	PLAYER	TTL.	SOLO	ASST.	SACKS		INTERCEPT	IONS	TACKLES FOR		PASSES DEFE	NSED	QBH	
RB	Hill, Justice	9	6	3	PLAYER	NO.	PLAYER	NO.	PLAYER	NO.	PLAYER	NO.	PLAYER	NO.
ILB	Harrison, Malik	8	5	3	Judon, Matthew	6.0	Peters, Marcus	4	Judon, Matthew	9	Humphrey, Marlon	11	Judon, Matthew	21
ILB	Board, Chris	7	5	2	Campbell, Calais	4.0	Bowser, Tyus	3	Queen, Patrick	9	Peters, Marcus	9	McPhee, Pernell	15
ILB	Fort, L.J.	7	4	3	McPhee, Pernell	3.0	Clark, Chuck	1	Ferguson, Jaylon	7	Averett, Anthony	7	Bowser, Tyus	14
LB	Welch, Kristian	5	3	2	Ngakoue, Yannick	3.0	Humphrey, Marlon	1	Wolfe, Derek	6	Campbell, Calais	6	Campbell, Calais	10
DB/LB	Levine Sr., Anthony	4	1	3	Queen, Patrick	3.0	Queen, Patrick	1	Campbell, Calais	5	Bowser, Tyus	5	Queen, Patrick	10
S	Richards, Jordan	4	3	1	Ward, Jihad	3.0			Bowser, Tyus	4	Clark, Chuck	4	Ward, Jihad	8
WR	Boykin, Miles	2	2	0	Board, Chris	2.5			Humphrey, Marlon	4	Elliott, DeShon	4	Board, Chris	5
LS	Cox, Morgan	2	1	1	Elliott, DeShon	2.5			Ward, Jihad	4	Fort, L.J.	2	Elliott, DeShon	5
DB	Desir, Pierre	2	2	0	Humphrey, Marlon	2.5			Clark, Chuck	3	Judon, Matthew	2	Ferguson, Jaylon	5
CB	Harris, Davontae	2	2	0	Bowser, Tyus	2.0			Elliott, DeShon	3	Queen, Patrick	2	Clark, Chuck	4
WR/RS	Moore, Chris	2	2	0	Ferguson, Jaylon	2.0			McPhee, Pernell	3	Ward, Jihad	2	Humphrey, Marlon	4
ILB	Alaka, Otaro	1	0	1	Clark, Chuck	1.5			Board, Chris	2	Williams, Brandon	2	Wolfe, Derek	4
CB	Bonds, Terrell	1	1	0	Madubuike, Justin	1.0			Fort, L.J.	2	Wolfe, Derek	2	Ngakoue, Yannick	3
CB	Dorsey, Khalil	1	1	0	Peters, Marcus	1.0			Madubuike, Justin	2	Board, Chris	1	Madubuike, Justin	2
ILB	Queen, Patrick	1	1	0	Smith, Jimmy	1.0			Ngakoue, Yannick	2	Ellis, Justin	1	Williams, Tramon	2
K	Tucker, Justin	1	1	0	Wolfe, Derek	1.0			Smith, Jimmy	2	Ferguson, Jaylon	1	Fort, L.J.	1
CB	Williams, Tramon	1	0	1					Williams, Brandon	2	Harris, Davontae	1	Peters, Marcus	1
	TOTALS	60	40	20					Harrison, Malik	1	Harrison, Malik	1	Smith, Jimmy	1
	-								Peters, Marcus	1	McPhee, Pernell	1	Williams, Brandon	1
											Ngakoue, Yannick	1		

Williams, Tramon FUMBLE RECOVERIES FORCED FUMBLES NO. PLAYER PLAYER NO. Humphrey, Marlon Clark, Chuck Peters, Marcus 4 Fort, L.J. 2 Clark, Chuck 2 Peters, Marcus 2 2 2 Elliott, DeShon Queen, Patrick Ngakoue, Yannick 2 Ferguson, Jaylon 1 Queen, Patrick 2 Levine Sr., Anthony 1 Board, Chris Smith, Jimmy 1 1 Fort, L.J. 1 Wolfe, Derek 1

Smith, Jimmy

1

1

2020 POSTSEASON STATISTICS

WON 1, LOST 1				HEAI	D COACH	I: JQI	IN HAR	BAUGH
01/10 W	20-13		t Ťenne	Game essee				4,029
01/16 L	AFC 3-17	Divisional Pl	ayoff (Buffa					6,772
TEAM STATISTICS	517	a	Duna	10		BAL		0PP.
FIRST DOWNS						41		0PP. 29
Rushina						24		29
Passing						15		23
Penalty						2		4
Third Down-Made/Att					14	4/30		8/25
Third Down Efficiency						6.7%		32.0%
Fourth Down-Made/Att						0/2		1/1
Fourth Down Efficiency					(0.0%		100.0%
TOTAL NET YARDS						741		429
Avg. Per Game					3	70.5		214.5
Total Plays						137		104
Avg. Per Play						5.4		4.1
NET YARDS RUSHING						386		83
Avg. Per Game					1	93.0		41.5
Total Rushes						67		38
Avg. Per Rush						5.8		2.2
NET YARDS PASSING						355		346
Avg. Per Game						77.5		173.0
Sacked/Yards Lost Gross Yards					,	9/46 401		3/25 371
Attempts/Completions					6.	401 1/37		63/41
Pct. of Completion						D.7%		65.1%
Had Intercepted					00	2.7%		1
PUNTS/AVERAGE					6/	44.0		9/41.7
Net Punting Average						41.3		39.4
PUNT RETURN/AVG.						0/0		3/5.3
KICKOFF RETURN/AVG.					1/:	20.0		3/24.0
INTERCEPTION RETURN/AVG	i.				1/	13.0		2/50.5
PENALTIES/YARDS					13/	/119		4/21
FUMBLES/BALL LOST						5/0		1/0
TOUCHDOWNS						2		3
Rushing						2		0
Passing						0		2
Returns						0		1
EXTRA POINTS/ATTEMPTS						2/2		3/3
TWO POINT CONVERSION/AT	т.					0/0		0/0
FIELD GOALS/ATTEMPTS						3/6		3/5
AVG. TIME OF POSSESSION					-	4:36		25:24
* SCORE BY PERIODS	Q1	Q2		Q3	Q4		OT	PTS
TEAM	0	13		7	3		0	23
OPPONENTS	13	0		14	3		0	30
	D R			K-PAT	FG	2PT	S	PTS
J. Tucker	0	0 0	0	2/2	3/6	0	0	11
J. Dobbins	1	1 0	0	0/0	0/0	0	0	6
L. Jackson	1	1 0	0	0/0	0/0	0	0	6
TEAM OPPONENTS	2 3	20 02	0 1	2/2 3/3	3/6 3/5	0 0	0 0	23 30
SACKS: P. McPhee 1.0, D. Wo	lfe 1.0,	M. Judon 1.	0, TM 3	3.0, OPP	9.0			

* RUSHING	N	10.	YDS		AVG	LONG		TD
L. Jackson		25	170		6.8	48t		1
J. Dobbins		19	85		4.5	13		1
G. Edwards		18	80		4.4	12		0
T. Huntley		3	32		10.7	19		0
M. Brown		2	19		9.5	15		0
TEAM		67	386		5.8	48t		2
OPPONENTS		38	83		2.2	12		0
* RECEIVING	TAR		NO.	YDS	AVG	LON	IG	TD
M. Brown	16		11	196	17.8	3	0	0
M. Andrews	17		8	69	8.6	1	7	0
W. Snead IV	7		7	34	4.9		9	0
J. Dobbins	6		4	45	11.3	3	1	0
P. Ricard	5		4	37	9.3	1	1	0
M. Boykin	5		3	20	6.7	1	1	0
D. Bryant	2		0	0	0.0		0	0
J. Hill	1		0	0	0.0		0	0
TEAM	59		37	401	10.8	3	1	0
OPPONENTS	61		41	371	9.0	3	5	2
* INTERCEPTIONS	N	10.	YDS		AVG	LONG		TD
M. Peters		1	13		13.0	13		0
TEAM		1	13		13.0	13		0
OPPONENTS		2	101		50.5	101t		1
* OFFENSIVE FUMBLES			FUM		LST	REC		TD
P. Mekari			2		0	0		0
L. Jackson			1		0	3		0
T. Huntley			1		0	1		0
G. Edwards			1		0	0		0
M. Skura			0		0	1		0
TEAM			5		0	5		0
OPPONENTS			1		0	0		0
* PUNTING	NO.	YDS	AVG	NET	TB	IN	LG	В
S. Koch	6	264	44.0	41.3	0	1	55	0
TEAM	6	264	44.0	41.3	0	1	55	0
OPPONENTS	9	375	41.7	39.4	1	6	53	0
* PUNT RETURNS	RET		FC	YDS	AVG	LON		TD
D. Duvernay	0		4	0	0.0		0	0
TEAM	0		4	0	0.0		0	0
OPPONENTS	3		0	16	5.3		8	0
* KICKOFF RETURNS	N	10.	YDS		AVG	LONG		TD
			20		20.0	20		0
D. Duvernay		1						
TEAM		1	20		20.0	20		0
TEAM OPPONENTS						20 26		0 0
TEAM OPPONENTS * FIELD GOALS		1 3 19	20 72 20-29		20.0 24.0 30-39	26 40-49		0 50+
TEAM OPPONENTS * FIELD GOALS J. Tucker	(1 3 19 0/0	20 72 20-29 0/0		20.0 24.0 30-39 2/2	26 40-49 0/2		0 50+ 1/2
TEAM OPPONENTS * FIELD GOALS J. Tucker TEAM	(1 3 19 0/0 0/0	20 72 20-29 0/0 0/0		20.0 24.0 30-39 2/2 2/2 2/2	26 40-49 0/2 0/2		0 50+ 1/2 1/2
TEAM OPPONENTS * FIELD GOALS J. Tucker	(1 3 19 0/0	20 72 20-29 0/0		20.0 24.0 30-39 2/2	26 40-49 0/2		0 50+ 1/2

J. Tucker: (33G, 52WR, 51G) (41LU, 46RU, 34G) **OPP:** (45G, 25G) (28G, 43WR, 44WL)

2-Pt Conv: TM 0-0, **OPP** 0-0

* PASSING	ATT	CMP	YDS	CMP%	YDS/ATT	TD	TD%	INT	INT%	LONG	SACK/LOST	RATING
L. Jackson	48	31	341	64.6	7.1	0	0.0	2	4.2	31	8.0/38	68.1
T. Huntley	13	6	60	46.2	4.6	0	0.0	0	0.0	29	1.0/8	59.8
TEAM	61	37	401	60.7	6.6	0	0.0	2	3.3	31	9/46	66.4
OPPONENTS	63	41	371	65.1	5.9	2	3.2	1	1.6	35	3/25	84.8

2020 POSTSEASON DEFENSIVE STATISTICS

2020 POSTSEASON BALTIMORE RAVENS DEFENSIVE STATS											
PLAYER	TOTAL	TKL.	ASST	TFL	SACKS/YDS.	QBH	FR	FF	INT./YDS.	PD	
Peters, Marcus	9	7	2	0	0.0/0.0	0	0	0	1/13	1	
Elliott, DeShon	8	6	2	0	0.0/0.0	0	0	0	0/0	1	
Clark, Chuck	7	4	3	1	0.0/0.0	0	0	0	0/0	0	
Humphrey, Marlon	7	5	2	0	0.0/0.0	0	0	0	0/0	1	
McPhee, Pernell	7	6	1	1	1.0/6.0	1	0	0	0/0	0	
Wolfe, Derek	7	5	2	1	1.0/7.0	2	0	0	0/0	0	
Fort, L.J.	6	5	1	2	0.0/0.0	1	0	0	0/0	0	
Judon, Matthew	6	5	1	1	1.0/12.0	2	0	1	0/0	0	
Williams, Brandon	6	3	3	0	0.0/0.0	0	0	0	0/0	0	
Smith, Jimmy	5	3	2	0	0.0/0.0	0	0	0	0/0	0	
Campbell, Calais	4	1	3	0	0.0/0.0	1	0	0	0/0	1	
Queen, Patrick	4	3	1	0	0.0/0.0	1	0	0	0/0	0	
Bowser, Tyus	3	2	1	1	0.0/0.0	0	0	0	0/0	1	
Madubuike, Justin	3	2	1	0	0.0/0.0	0	0	0	0/0	1	
Ward, Jihad	3	3	0	1	0.0/0.0	0	0	0	0/0	0	
Williams, Tramon	3	2	1	0	0.0/0.0	0	0	0	0/0	0	
Harrison, Malik	2	0	2	0	0.0/0.0	0	0	0	0/0	0	
Averett, Anthony	1	1	0	0	0.0/0.0	0	0	0	0/0	0	
Board, Chris	1	1	0	0	0.0/0.0	0	0	0	0/0	0	
Ellis, Justin	1	1	0	0	0.0/0.0	0	0	0	0/0	0	
TOTALS	93	65	28	8	3.0/25.0	8	0	1	1/13	6	

ASST=Assist, TFL=Tackle for a Loss, Int.=Interception, FR=Fumble Recovery, FF=Forced Fumble, PD=Pass Defense

	2020 RAVENS SPI	ECIAL TE	AMS					DE	FENSIVE STATS BY	RANK				I
POS.	PLAYER	TTL.	SOLO	ASST.	SACKS		INTERCEPTIONS		TACKLES FOR LO	DSS	PASSES DEFENSE	D	QBH	
LB	Harrison, Malik	2	0	2	PLAYER	NO.	PLAYER	NO.	PLAYER	NO.	PLAYER	NO	PLAYER	
СВ	Averett, Anthony	1	1	0	Judon, Matthew	1.0	Peters, Marcus	1	Fort, L.J.	2	Bowser, Tyus	1	Judon, Matthew	
OLB	Bowser, Tyus	1	1	0	McPhee, Pernell	1.0			Bowser, Tyus	1	Campbell, Calais	1	Wolfe, Derek	
VR	Duvernay, Devin	1	0	1	Wolfe, Derek	1.0			Clark, Chuck	1	Elliott, DeShon	1	Campbell, Calais	;
5	Elliott, DeShon	1	1	0					Judon, Matthew	1	Humphrey, Marlon	1	Fort, L.J.	
B/LB	Levine Sr., Anthony	1	1	0					McPhee, Pernell	1	Madubuike, Justin	1	McPhee, Pernell	
- <i>i</i>	Richards, Jordan	1	1	0					Ward, Jihad	1	Peters, Marcus	1	Queen, Patrick	
В	Welch. Kristian	1	0	1					Wolfe, Derek	1				
	TOTALS	9	5	4										
	IVIALU	•	•	•	EORCED ELIMBI	FS	ELIMBLE DECOVEDIE	E Q						

FORCED FUMBL	.ES	FUMBLE REC	OVERIES		
PLAYER	NO.	PLAYER	NO.		
Judon, Matthew	1				